
BOARDS OF SECONDARY AND HIGHER SECONDARY EDUCATION IN INDIA


RESULTS OF HIGH SCHOOL AND HIGHER SECONDARY EXAMINATIONS



1993 & 1994

GOVERNMENT OF INDIA Ministry of Human Resource Development (Department of Education) PLANNING, MONITORING & STATISTICS DIVISION New Delhi 1998





BOARDS OF SECONDARY AND HIGHER SECONDARY EDUCATION IN INDIA

RESULTS OF HIGH SCHOOL AND HIGHER SECONDARY EXAMINATIONS





GOVERNMENT OF INDIA MINISTRY OF HUMAN RESOURCE DEVELOPMENT (DEPARTMENT OF EDUCATION) PLANNING, MONITORING & STATISTICS DIVISION NEW DELHI 1998



D11814 duplicate.



141164

373.1-1ND.J

LASHARY & BOCUMENTATION CENTRE





This publication gives important statistics of examination results of High School, Higher Secondary and Intermediate/Pre-University Examinations conducted by various Boards of Secondary, Higher Secondary and Pre-University Education in the Country. The data on examination results may be useful in order to estimate the manpower requirement and its proper planning as well as catering to the needs of educational planners, Research Scholars for assessing the demand for Higher Education in the country.

I take this opportunity to place on record the cooperation received from the offices of State and Central Boards of Secondary, and Higher Secondary and Intermediate/Pre-University Education who have supplied the required data for bringing out this publication.

I would like to place on records my deep appreciation of the team spirit and the work done by the Project staff under Dr. R.S. Thakur, Joint Director(Plg) of Statistics Division and S&S Section in bringing out this useful publication.

> (Champak Chatterji) Joint Secretary Department of Education Ministry of Human Resource Development Government of India NEW DELHI

New Delhi

24.8.1998



PROJECT STAFF

Dr. R.S. Thakur Joint Director (Plg)

Km. Sushma Sharma Personal Assistant ****

Shri R.C. Srivastava Assistant Director

Shri A.K. Sharma Artist

Shri Rakesh Pandey Statistical Assistant

| | CONTENTS | Page No |
|---------|---|---------|
| | Introduction | i-XVi |
| Tables: | Statistics of Examination Results of Boards | |
| 1 | High School Examination 1993 (Annuals) | 1 |
| 2 | High School Examination - 1993 (Annual) (Regular & Private) | 2 |
| 3 | High School Examination- 1993 (Annual) (Division-wise break-up of passed candidates | 3 |
| 4 | High School Examination - 1993 (Supplementary) | 4 |
| 5 | High School Examination - 1993 (Supplementary) (Regular & Private) | 5 |
| 6 | High School Examination- 1991 (Annual & Supplementary) (Scheduled Castes) | 6 |
| 7 | High School Exam1993(Annual & Supplementary) (Scheduled Castes) (Reg. & Pvt.) | 7 |
| 8 | High School Examination - 1993 (Annual & Supplementary) (Scheduled Tribes) | 8 |
| 9 | High School Exam 1993(Annual & Supplementary (Scheduled Tribes) (Reg. & Pvt.) | 9 |
| 10 | Higher Secondary Examination - 1993 (Annual) | 10 |
| 11 | Higher Secondary Examination - 1993 (Annual) (Regular & Private) | 11 |
| 12 | Higher Secondary Examination - 1993 (Division-wise break-up) | 12 |
| 13 | Higher Secondary Examination - 1993 (Supplementary) | 13 |
| 14 | Higher Secondary Examination - 1993 (Supplementary) (Regular & Private) | 14 |
| 15 | Higher Secondary Examination - 1993 (Annual & Supplementary) (Scheduled Castes) | 15 |
| 16 | Higher Secondary Exam - 1993 (Annual & Supplementary)(Reg. & Pvt.) (Sch. Caste) | .16 |
| 17 | Higher Secondary Examination - 1993 (Annual & Supplementary) (Scheduled Tribes) | 17 |
| 18 | Higher Secondary - 1993 (Annual & Supplementary) (Reg. & Pvt.)(Scheduled Tribes) | 18 |
| 19 | Intermediate/Pre-University Examination - 1993 (Annual) | 19 |
| 20 | Intermediate/Pre-University Examination - 1993 (Annual) (Regular & Private) | 20 |
| 21 | Intermediate/Pre-University Examination 1993 (Division-wise Break-up) | 21 |
| 22 | Intermediate/Pre-University Examination - 1993 (Supplementary) | 22 |
| 23 | Intermediate/Pre-University Exam 1993 (Annual & Supplementary) (Sch. Castes) | 23 |
| 24 | Intermediate/Pre-University Exam1993 (Annual& Supple.)(Regular & Private) (SCs) | 24 |
| 25 | Intermediate/Pre-University Examination - 1993 (Annual&Supple.) Scheduled Tribes) | 25 |
| 26 | Intermediate/Pre-University Examination - 1993 (Annual&Supple.) (STs) (Reg. & Pvt.) | 26 |

j

1

01

Results of High, Higher Secondary and Intermediate/PUC Examinations 1993 - 1994

| Tables: | Statistics of Examination Results of Boards | |
|---------|---|----|
| 27 | High School Examination - 1994 (Annual) (Sex-wise) | 27 |
| 28 | High School Examination - 1994 (Annual) (Regular & Private) | 28 |
| 29 | High School Examination - 1994 (Annual) (Division-wise) | 29 |
| 30 | High School Examination - 1994 (Supplementary) | 30 |
| 31 | High School Examination - 1994 (Supplementary) (Regular & Private) | 31 |
| 32 | High School Examination - 1994 (Annual & Supplementary) (Scheduled Castes) | 32 |
| 33 | High School Exam 1994 (Annual & Supplementary) (Scheduled Castes)(Reg/Pvt) | 33 |
| 34 | High School Examination - 1994 (Annual & supplementyary (Scheduled Tribes) | 34 |
| 35 | High School Examination - 1994 (Annual & supplementyary (Sch. Tribes) (Reg./Pvt.) | 35 |
| 36 | Higher Secondary Examination - 1994 (Annual) (Sex-wise) | 36 |
| 37 | Higher Secondary Examination - 1994 (Annual) (Regular & Private) | 37 |
| 38 | Higher Secondary Examination - 1994 (Annual) (Division-wise) | 38 |
| 39 | Higher Secondary Examination - 1994 (Supplementary) | 39 |
| 40 | Higher Secondary Examination - 1994 (Supplementary) (Regular & Private) | 40 |
| 41 | Higher Secondary Examination - 1994 (Annual & Supplementary) (Sch. Castes) | 41 |
| 42 | Higher Secondary Exam 1994(Annual & Supplementary) (Sch. Castes) (Reg/Pvt.) | 42 |
| 43 | Higher Secondary Exam 1994 (Annual & Supplementary) (Scheduled Tribes) | 43 |
| 44 | Higher Secondary Exam 1994 (Annual & Supplementary) (Sch. Tribes) (Reg./Pvt.) | 44 |
| 45 | Intermediate/Pre-University Examination - 1994 (Annual) | 45 |
| 46 | Intermddiate/Pre-University Examination - 1994 (Annual) (Regular& Private) | 46 |
| 47 | Intermediate/Pre University (Sch.Tribes) Examination - 1994 (Division-wise Break-up.) | 47 |
| 48 | Intermddiate/Pre-University Examination - 1994 (Supplementary) | 48 |
| 49 | Intermddiate/Pre-University Examination- 1994 (Annual) (Sch. Castes) | 49 |
| 50 | Intermediate/Pre-University Examination-1994(Annual) (Regular&Private)(Sch. Castes) | 50 |
| 51 | Intermediate/Pre-University Examination - 1994 (Annual) (Sch. Tribes) | 51 |
| 52 | Intermediate/Pre-University Examination (Sch.Tribes) Examination -1994 | 52 |
| | (Division-wiseBreak-up) | |

٠

STAN STA

Results of High, Higher Secondary and Intermediate/PUC Examinations 1993 - 1994

INTRODUCTION

This publication is the 11th in the series giving statistics of examination results of Boards of Secondary, Higher Secondary Education and Intermediate/Pre-University Examination for 1993 and 1994. The previous issue contained similar results for 1991 and 1992.

2. Education comprises all deliberate, systematic, organised and sustained forms of communication designed to bring about learning. The techniques of evaluation are means of collecting evidence about the students' development in education/learning. The prevalent method of evaluation used in India is written examination. Other methods include observation techniques, oral tests, practical examinations, etc. Evaluation is a continuous process and an integral part of the total system of education duly related to educational objectives. Several committees and commissions have discussed the harmful effects of the system of evaluation. The secondary education commission after reviewing the ill effects of existing system, recommended a new approach to school evaluation and has made a number of concrete proposals for improvement of external examinations and internal assessment. As a result of this, the union Government in 1958 established a central examination unit of trained evaluation officers. Following this, similar units were set up in the States with the State Council of Educational Research and Training (SCERTs). The task is a stupendous one and will take considerable time for the new measures to make their impact on education, learning experiences and evaluation procedures in school education. It also depends on devoted and dedicated teachers to a large extent. National Policy 1968 states that major goal of examination reforms should be to improve the reliability and validity of examinations and to make evaluation a continuous process aimed at helping the student to improve his level of achievement rather than at

Results of High School, Higher Secondary & Intermediate/PUC Examinations, 1993 & 1994

certifying the quality of his performance at a given moment of time. At the secondary and higher secondary stages of education, the results of which have been presented in this volume, the present evaluation is carried out usually by means of written examinations. Various Boards have affected improvements. For instance, some Boards like CBSE/ICSE have introduced system of gradation instead of divisions. In addition system of credits is also available in our country. There is a beautiful blend of essay-type, short answer type, multiple choice type questions in the Question Papers. NPE 1986 proposes to ensure a method of assessment that is valid and reliable measure of student development and a powerful instrument of teaching learning processes. In some states, external examinations by school Boards are also conducted at primary, Upper Primary, Secondary and Higher Secondary levels. Amongst these, Andhra, Arunachal, Gujarat, M. P., Mizoram, Nagaland, Orissa, Punjab may be mentioned. In the remaining States, external examinations by school Boards are conducted at classes X and XII only.

- MAC

-11

1. 1

3. During the year 1993, as many as 90.14 lakh students appeared in annual Matriculation Examination. This number increased by about 1.95% to 91.90 lakhs during 1994. Sex-wise details in respect of Tripura Board of Secondary Education and West Bengal Board of School Education have not been made available by these Boards during 1993. Similar details, in addition to these two boards, were not available from Tamil Nadu Board of Higher Secondary Education during 1994. Resultantly, there has been a decrease in the number of students who appeared for SSLC Examination during 1994 by 2.47% (Boys) and 5.08% (Girls). If these Boards had made sex-wise details available, the data would have reversed the downward trend to an upward trend sex-wise also. Of the total number of candidates who appeared in the annual matriculation examination during 1993 and 1994, as many as 47.21% and 47.95% graduated in these annual

examinations. The Board-wise details of candidates appeared and passed/pass percentages in respect of High School Examinations 1993 & 1994 are as follows:

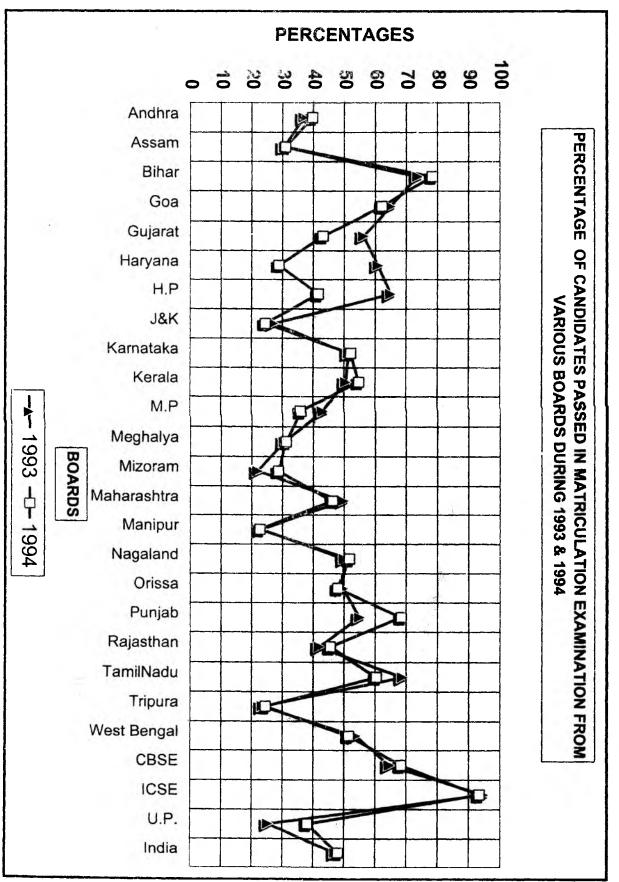
| Su | b- | Та | bl | e | 1 |
|----|----|----|----|---|---|
| | | | | | |

| Number of candidates app Examinations (Annuc.s) | | peared | No. Pa | | Pass Per | |
|--|-----------------|-----------------|--------|-----------------|----------|-------|
| | | | | | | |
| Name of the Board | 1993 | 1994 | 1993 | 1994 | 1993 | 1994 |
| Boards of Sec. Edu. Assam | 263976 | 298703 | 80483 | 92417 | 30.49 | 30.94 |
| Goa Board of Sec.&Hr.SecEdu. | 20343 | 20683 | 13205 | 12845 | 64.91 | 62.1 |
| Bihar School Exam. Board | 635889 | 719629 | 468256 | 563598 | 73.64 | 78.32 |
| Gujarat Hr. Sec. Edu. Board | 484553 | 371522 | 272463 | 159961 | 56.23 | 43.06 |
| Board of School Edu. Haryana | 241302 | 203794 | 146965 | 5862 6 | 60.91 | 28.77 |
| H.P. Board of School Edu. | 83590 | 70348 | 54302 | 29229 | 64.96 | 41.55 |
| J&K Board of School Edu. | 54483 | 78882 | 14736 | 19259 | 27.05 | 24.41 |
| Karnataka Sec.Edu. Board | 409138 | 505832 | 210431 | 2 6 3501 | 51.43 | 52.09 |
| Board of Sec.Exam., Kerala | 5 6 4030 | 517148 | 285220 | 283016 | 50.57 | 54.73 |
| Board of Sec. Edu. (M.P.) | 553411 | 532809 | 238153 | 191342 | 43.03 | 35.91 |
| Mizoram Board of School Edu. | 9837 | 10197 | 2157 | 2918 | 21.93 | 28.62 |
| Board of Sec. Edu. (Andhra Pr.) | 753463 | 783703 | 277322 | 310749 | 36.81 | 39.65 |
| Maharashtra State Board of Sec/Hr. Sec. Education. | 1202859 | 1189182 | 598889 | 549668 | 49.79 | 46.22 |
| Board of Sec. Edu. Manipur | 32794 | 35526 | 7599 | 8037 | 23.17 | 22.62 |
| Nagaland Board of Sec.& Hr. Sec. Education, Kohima. | 12046 | 11510 | 6021 | 5948 | 49.98 | 51.68 |
| Board of Sec. Edu., Orissa, Cuttack. | 288397 | 294376 | 143189 | 141088 | 49.65 | 47.9 |
| Punjab Board of School Edu. | 316637 | 2 99 253 | 174240 | 204508 | 55.03 | 68.34 |
| Board of Sec. Edu. Rajasthan. | 386777 | 376059 | 162296 | 171122 | 41.96 | 45. |
| Bd.of Hr. Sec.& Sec. Exams, TN | 427756 | 446670 | 294097 | 269808 | 68.75 | 60.4 |
| Tripura Board of Sec.Education | 41058 | 34995 | 9655 | 8557 | 23.52 | 24.4 |
| West Bengal Board of Sec.Edu | 372169 | 393952 | 200300 | 203012 | 53.82 | 51.5 |
| Central Board of Sec.Edu. N.D. | 251346 | 256361 | 162316 | 174994 | 64.58 | 68.2 |
| Council for Indian School Cert. | 35830 | 38169 | 33914 | 35622 | 94.65 | 93.3 |
| Meghalaya Bd. Of School Edu. | 20076 | 21188 | 6118 | 6596 | 30.47 | 31.1 |
| Madhyamik Shiksha Parishad, UP | 1552370 | 1679914 | 393506 | 640412 | 25.35 | 38.1 |
| | 1 | | | | | |

4. Totaling annual and supplementary matriculation examinations conducted by about 25 Boards in the country, 100.38 lakhs appeared in 1993, which increased by about 4.63% to 105.03 lakhs during 1994 in the country. This however, does not include the examinations conducted by National Open School Organization. During 1994, however, a total of 158.22 lakh students appeared in Matriculation, +2 and Intermediate (Annual

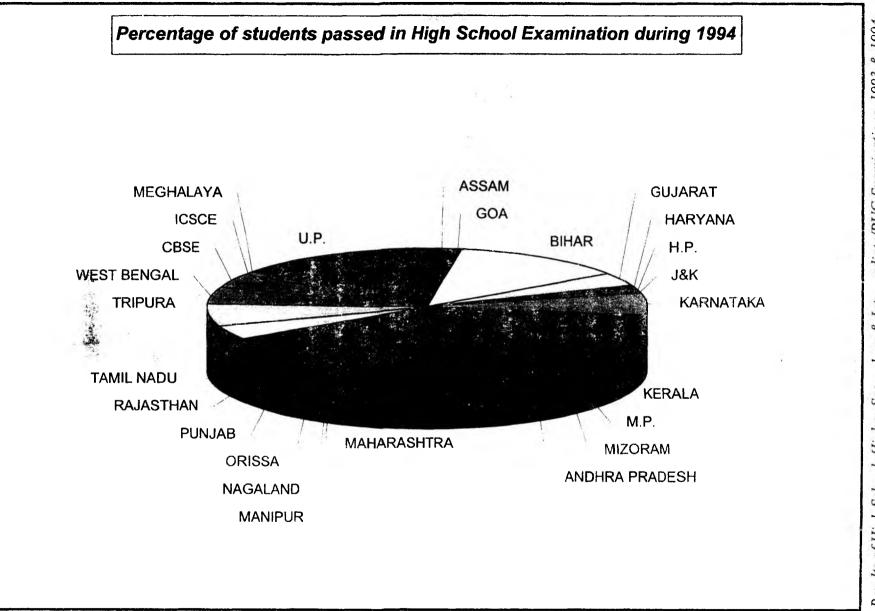
Results of High School, Higher Secondary & Intermediate/PUC Examinations, 1993 & 1994

-,



Results of High School, Higher Secondary & Intermediate/PUC Examinations, 1993 & 1994 iii(a)

1



Results of High School, Higher Secondary & Intermediate/PUC Examinations, 1993 & 1994 iii(b)

/Supplementary) examinations and as many as 74.30 lakhs (46.96%) graduated through these three examinations.

5. The break-up of students who appeared as private or regular candidates is not available from Andhra Pradesh and Kerala in 1993 and from Bihar, Karnataka, Kerala and Tamil Nadu School Boards in 1994 for their annual matriculation examinations. Hence, the details about the number of candidates who appeared as regular/private candidates do not tally with their totals in 1993 and 1994. In the Higher Secondary annual examinations conducted during 1993 and 1994, it has been observed that the number of Boys and Girls decreased by about 7% each but their totals correspondingly registered an equivalent increase of 7% for the simple reason that some of the Higher Secondary Boards like Bihar, Manipur, Orissa and Tripura did not supply sex-wise details of the number of students who appeared in 1993. These details were not available from Bihar, Orissa, Tripura and Tamil Nadu during 1994.

6. In Andhra Pradesh, Assam, Bihar, Gujarat, Karnataka, Manipur, Orissa, Tamil Nadu and West Bengal, there are two Boards for conducting Secondary and Higher Secondary examinations or Intermediate/Pre-University examinations. In Mizoram, the Higher Secondary examination is conducted by the Controller, North-Eastern Hill University (NEHU), Shillong. This is the only exception in the country. Otherwise throughout India examination up-to Pre-University level are part of school education and are conducted by school Boards. Among all Boards in the country, Madhyamik Shiksha Parishad, U.P. is the largest board as far as number of candidates appearing every year is concerned. This Board conducts both High School and Intermediate examinations. This is followed by Maharashtra State Board of Secondary and Higher Secondary Education. The smallest board in the country is Mizoram Board of School Education followed by Nagaland.

Results of High School, Higher Secondary & Intermediate/PUC Examinations, 1993 & 1994

7. Sex-wise ratio of the number of girls and boys who appeared in Matriculation annual examination during 1993 is the lowest in case of Rajasthan (23:77) closely followed by Madhya Pradesh (25:75), J&K (30:70) but it is highest in case of Mizoram (53:47) closely followed by Kerala (50:50), Meghalaya (49:51), Manipur (47:53) etc. during 1993. In the 1994 High School Annual Examination, the participation of females was highest in case of Mizoram (51:49) closely followed by Manipur (49:51), Meghalaya (49:51), Goa (47:53) but it was lowest in case of Rajasthan (23:77) closely followed by Madhya Pradesh (25:75).

8. The pass percentage was highest (94.65%) in case of Council of Indian School Certificate followed by Bihar School Board, and it was lowest in case of Mizoram Board of School Education (21.93%) closely followed by Board of School Education Manipur (23.17) and Tripura Board of Secondary Education (23.52%) in matriculation annual examination 1993.

9. The pass percentage was again highest in case of Council for Indian School Certificate (93.33%) followed by Bihar (78.32%), Punjab (68.34%), CBSE (68.26%), Goa (62.10%) but it was least in case of Board of Secondary Education, Manipur (22.62%), J&K (24.41%), Tripura (24.45%) etc. during 1994 examinations.

10. In Higher Secondary (Annual) 1993, Sex-wise break-up has not been provided by Bihar School Examination, Manipur Board, Orissa Council of Higher Secondary Education, Tripura Board of Secondary Education. Similarly in the Higher Secondary Examination (Annual) 1994 sex-wise details are not available in case of Bihar Educational Council, Orissa, Manipur, Tripura Board, West Bengal Council of Higher Secondary Education in addition to those mentioned in previous year. Amongst others, the female participation during 1993 has been the highest in case of J&K (50:50), followed by Goa (48:52) and lowest was in the case of Rajasthan Board (21:79) followed by Punjab (26:74), Haryana (29:71).

Results of High School, Higher Secondary & Intermediate/PUC Examinations, 1993 & 1994

During 1994, the participation of girls had been lowest in case of Punjab (13:87), followed by Rajasthan (22:78), Madhya Pradesh (27:73).

11. All the States/UTs who have introduced 10+2 Pattern, conduct separate examinations for class X and class XII through their respective boards. Some States have been conducting Intermediate or Pre-University Examinations, which are equivalent to this new pattern of education. Karnataka has a separate Board for conducting Pre-University examinations.

12. Various tables contained in this publication give sex-wise detailed information in respect of number of candidates appeared and passed along with pass percentage. Break-up of candidates who appeared and passed as regular students and as private candidates from various Boards have also beer given. Information on Scheduled Castes and Scheduled Tribe candidates appeared and passed in these examinations has also been given in this publication separately wherever available. During 1994, as many as 11(55%) out of 20 Boards didn't supply this information for matriculation examination for higher secondary and nine boards for high schools.

13. Comparing the position of examinations during the span of 3 years it has been observed that the number of students appeared in High School (Annual) Examination increased from 89.34 lakh in 1992 in all the Boards to 90.14 lakh in 1993 and to 91.90 lakh in 1994. The pass percentage in High School Annual Examination was 44.1 in 1992, it increased to 47.21% in 1993 and further increased to 47.95% in 1994

14. The swing in pass percentages during the last six years had been as follows:

Results of High School, Higher Secondary & Intermediate/PUC Examinations, 1993 & 1994

Sub-Table II

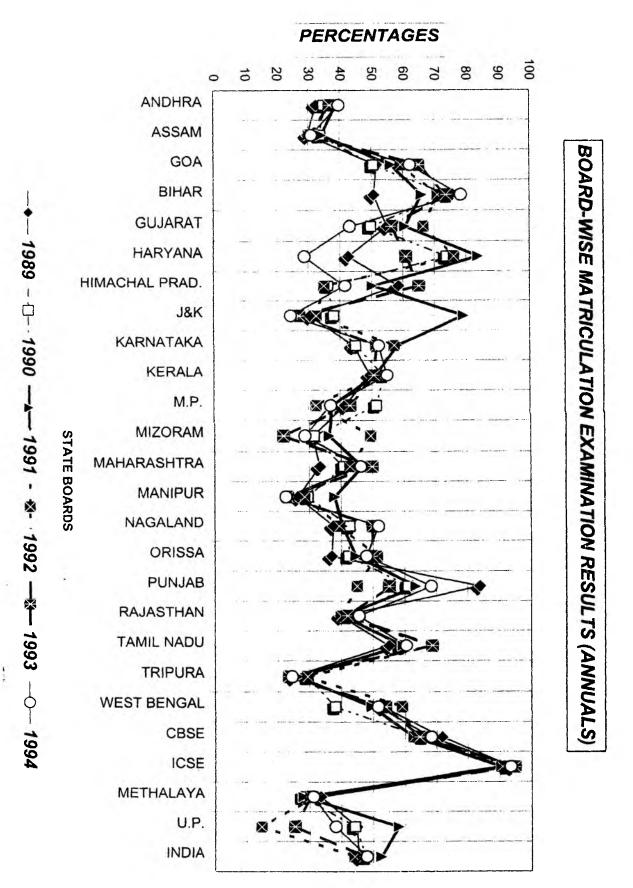
\$

MATRICULATION EXAMINATION RESULTS (ANNUALS)

.

| | Name of the Board in | 1989 | 1990 | 1991 | 1992 | 1993 | 1994 |
|------------|----------------------|-------|--------------|-------|-------|-------|-------|
| Wall . The | ANDHRA PRADESH | 32.48 | 34.81 | 38.68 | 37.11 | 36.81 | 39.65 |
| | ASSAM | 29.79 | 33.77 | 34.20 | 30.61 | 30.49 | 30.94 |
| | GOA | 51.53 | 50.50 | 56.09 | 59.28 | 64.91 | 62.10 |
| | BIHAR | 50.63 | 74.36 | 65.94 | 71.00 | 73.64 | 78.32 |
| a. | GUJARAT | 54.77 | 49.59 | 60.60 | 66.43 | 56.23 | 43:06 |
| 14° | HARYANA | 42.67 | 73.79 | 83.80 | 76.18 | 60.91 | 28:77 |
| 1 Page | HIMACHAL PRAD. | 58.49 | 36.06 | 50.22 | 34.94 | 64.96 | 41.55 |
| | J&K | 30.53 | 37.91 | 79.16 | 32.48 | 27.05 | 24.41 |
| | KARNATAKA | 44.22 | 44.79 | 58.07 | 57.06 | 51.43 | 52.09 |
| · iz | KERALA | 49.45 | 53.72 | 51.02 | 51.87 | 50.57 | 54.73 |
| . and | М.Р. | 41.45 | 51.33 | 37.41 | 32.36 | 43.03 | 36.91 |
| - | MIZORAM | 31.13 | 31.48 | 36.30 | 49.30 | 21.93 | 28.62 |
| | MAHARASHTRA | 33.36 | 40.80 | 46.86 | 42.78 | 49.79 | 46.22 |
| | MANIPUR | 26.41 | 29.50 | 37.98 | 28.50 | 23.17 | 22.62 |
| а. С | NAGALAND | 37.52 | 42.63 | 40.45 | 39.39 | 49.98 | 51.68 |
| | ORISSA | 36.98 | 42.31 | 44.63 | 51.28 | 49.65 | 47.93 |
| я | PUNJAB | 83.78 | 60.91 | 63.54 | 44.94 | 55.03 | 68.34 |
| ~ | RAJASTHAN | 39.74 | 41.97 | 40.56 | 39.92 | 41.96 | 45.50 |
| 24 ¥ 3 ~ 7 | TAMIL NADU | 54.97 | 58.64 | 59.42 | 68.52 | 68.75 | 60,40 |
| 2 | TRIPURA | 24.55 | 29.33 | 26.40 | 29.38 | 23.52 | 24.45 |
| | WEST BENGAL | 5278 | 38.06 | 49.58 | 59.09 | 53.82 | 51.53 |
| 1. 1. A | CBSË | 71.74 | 65.59 | 62.79 | 62.74 | 64.58 | 68.26 |
| | ICSE | 93.51 | 92.47 | 90.52 | 90.70 | 94.65 | 93.33 |
| | MEGHALAYA | 33.49 | 27.79 | 28.09 | 31.33 | 30.47 | 31.13 |
| | U.P. | 44.82 | 44.21 | 58.04 | 14.70 | 25.35 | 38.12 |
| | INDIA | 45.4 | the interior | 52.58 | 44.09 | 47.21 | 47.95 |

Results of High School, Higher Secondary & Intermediate/PUC Examinations, 1993 & 1994



Results of High School, Higher Secondary & Intermediate/PUC Examinations, 1993 & 1994 vii(a)

.

15. In High School Supplementary Examinations, the number of candidates was 12.81 lakh in 1991 which increased to 14.21 lakhs in 1992 but declined to 10.23 lakhs in 1993 and increased to 13.12 lakhs in 1994. In Meghalaya Board, UP Board and NEHU Controller of Examinations, there is no provision for supplementary examinations. Taking all the Boards together the pass percentage in High School (Supplementary) Examinations was 39.5, 26.6, 25.50 and 29.00 during 1991,1992, 1993 and 1994 respectively.

16. In Higher Secondary Annual Examinations, mixed trends have been observed. In 1991, 25.92 lakh students appeared in this examination and in 1992, number increased to 28.38 lakhs, which further increased to 30.98 lakh in 1993 and 33.29 lakhs in 1994. The pass percentages in Higher Secondary Annual Examinations have been 57.7, 57.9, 53.94 and 55.44 during the years 1991, 1992, 1993 and 1994 respectively.

17. Mixed trends have also been observed in Higher Secondary (Supplementary) Examinations in the span of four years. 1.92 lakh students appeared in 1991 (Supplementary) Examinations which decreased to 1.89 lakh during 1992 then increased to 2.39 lakh in 1993 and further increased to 4.19 lakh in 1994. The pass percentages were 37.1, 34.4, 37.71 and 32.14 in these years respectively. Regarding Intermediate/Pre-University Examinations, the number of candidates appeared was 14.02 lakhs in 1991, which decreased to 13.87 lakh in 1992. The pass percentage was 58.1% in 1991, which sharply declined to 28.9% in 1992 but improved to 35.93% in 1993 and further increased to 43.73% in 1994.

18. Out of 24 school boards of Hr. Secondary education/Intermediate Education as many as 16 (67%) have not supplied the division-wise details of candidates who passed +2 school examinations/Intermediate examinations from these boards.

Results of High School, Higher Secondary & Intermediate/PUC Examinations, 1993 & 1994

19. The pass percentages in high school, Higher Secondary and Intermediate/Pre-University Examinations for all the Boards taken together for the years 1983 to 1994 has been given in sub-table III as under:

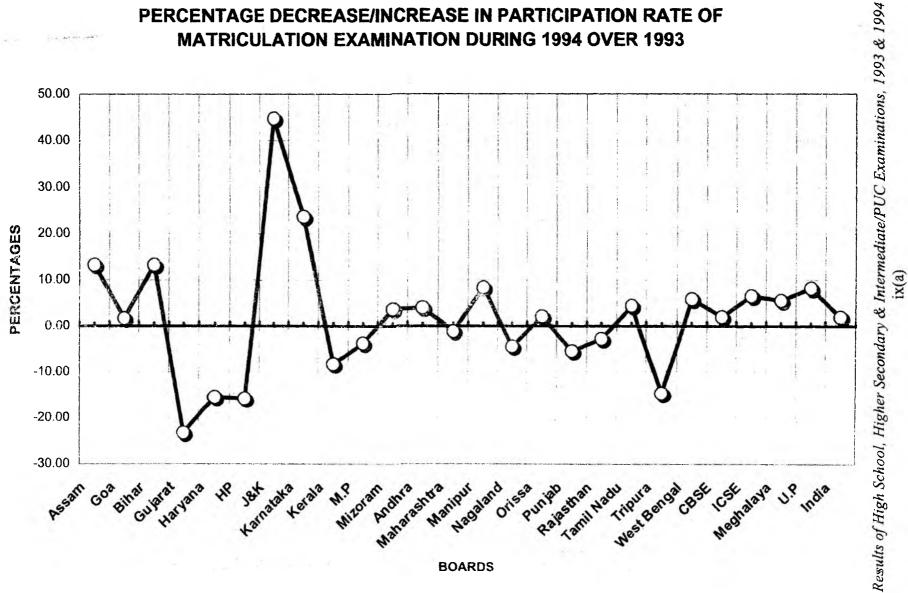
Sub-Table-III

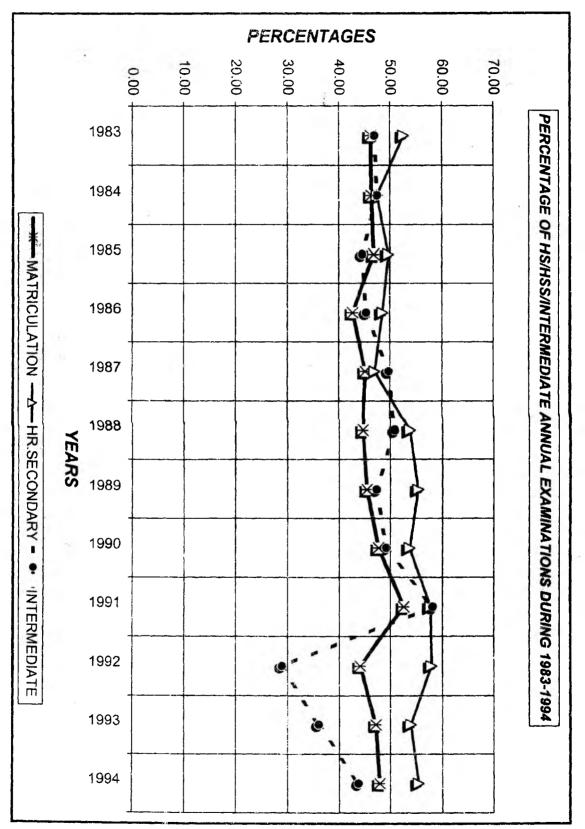
| Year | High School | | Higher S | Secondary | Intermediate/ Pre University | | |
|------|-------------|---------|----------|-----------|---------------------------------|---------|--|
| | Annual | Supple. | Annual | Supple. | Annual | Supple. | |
| 1983 | 46.30 | 28.90 | 52.60 | 33.30 | 47.00 | 28.20 | |
| 1984 | 46.40 | 22.60 | 47.50 | 28.30 | 47.50 | 12.60 | |
| 1985 | 46.88 | 24.36 | 49.68 | 33.77 | 44.65 | 22.22 | |
| 1986 | 42.75 | 23.77 | 48.57 | 31.09 | 45.40 | 20.55 | |
| 1987 | 45.24 | 20.20 | 47.06 | 31.06 | 49.74 | 20.58 | |
| 1988 | 44.73 | 26.68 | 53.78 | 30.19 | 50.85 | 29.10 | |
| 1989 | 45.47 | 24.23 | 55.38 | 35.12 | 47.34 | 17.63 | |
| 1990 | 47.74 | 25.48 | 53.70 | 23.45 | 49.20 | 16.58 | |
| 1991 | 52.58 | 28.95 | 57.71 | 37.69 | 58.10 | NA | |
| 1992 | 44.09 | 26.63 | 57.88 | 34.41 | 28.86 | 15.22 | |
| 1993 | 47.21 | 25.50 | 53.94 | 37.71 | 35.93 | 14.68 | |
| 1994 | 47.95 | 29.00 | 55.44 | 32.14 | 43.73 | 26.76 | |

PASS PERCENTAGE OF ANNUAL/SUPPLEMENTARY EXAMINATIONS

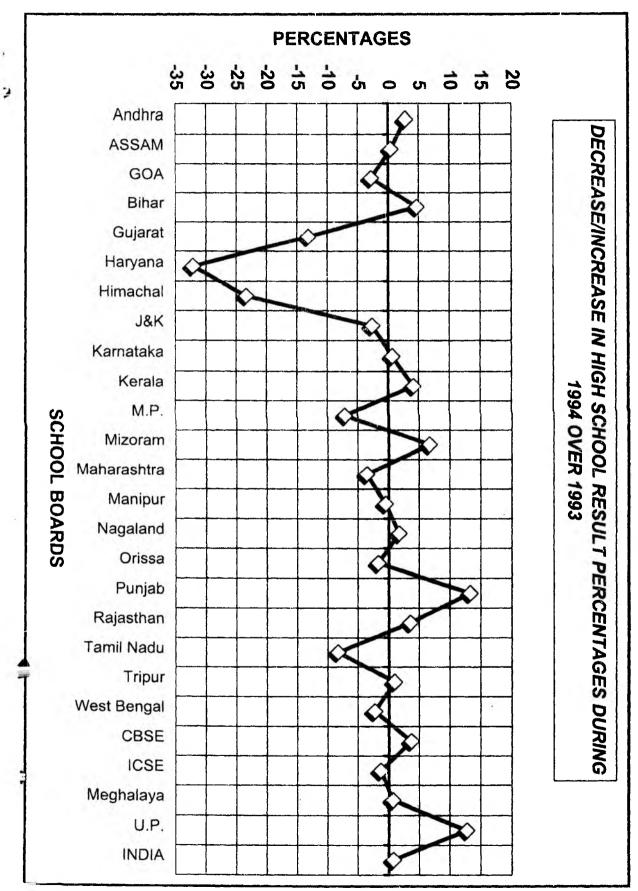
High School Examination, 1993 (ANNUAL)

20. Table 1 shows the results of High School (Annual) Examination of various Boards in 1993. Among all the Boards, the pass percentage was the highest viz. 94.65% (94.29% for boys and 95.16% for girls) in case of Council for ISCE followed by Bihar Board (73.64%), (68.38% Boys and 85.91% girls), Goa Board of Secondary Education 64.91%, and CBSE 64.58% and the lowest in case of Mizoram Board of School Education at 21.93% followed by Manipur (23.17) and Tripura Board 23.52%. Among





Results of High School, Higher Secondary & Intermediate/PUC Examinations, 1993 & 1994 ix(b)



Results of High School, Higher Secondary & Intermediate/PUC Examinations, 1993 & 1994 ix(c)

all the Boards, UP Board is the largest in which as many as 15.52 lakh candidates appeared followed by Maharashtra Board with 12.03 lakh candidates and Board of Secondary Education, Andhra Pradesh in which 7.53 lakh candidates appeared in 1993. The Mizoram Board of school education had smallest number of candidates appeared (9837).

21. Tables 2 shows break-up of candidates who appeared as regular and private candidates and passed in High School Examination conducted by different Boards. There were 64.70 lakh candidates who appeared in High School examination as regular candidates being 71.78% of the total number of candidates appeared in High School examination. This break-up of data (regular/private) is not available for Andhra Pradesh and Kerala. It has also been observed that amongst the regular candidates, pass percentage was 52.79%. Table 3 gives division-wise break-up of candidates passed. Division-wise break-up is not available in respect of 8 Boards. There is no provision of giving division to the passed candidates in CBSE and Council for ISCE.

High School Examination 1993 (supplementary)

22. Table 4 shows the results of Supplementary High School Examination conducted by various Boards in 1993. Here again the pass percentage varies between 13.67% of Karnataka Board to 67.44% of Council for ISCE. The national average of candidates passed was 25.50% (23.39% for boys and 27.22% for girls). Pass percentage of boys was more than the national average in 10 Boards. Pass percentage for boys was highest in Council of ISCE (64.52%) and the lowest in Karnataka (12.86%). Board of Secondary Education Andhra has admitted 385889 while Council for ISCE admitted only 86 candidates for supplementary examination. Table 5 gives break-up of regular and private candidates who appeared and passed in Supplementary in 1993.

Results of High School, Higher Secondary & Intermediate/PUC Examinations, 1993 & 1994

23. Table 6 gives sex-wise particulars of Scheduled Castes candidates who appeared and passed in High School (Annual and Supplementary) Examination in 1993 conducted by different Boards. Table 7 indicates number of Scheduled Castes candidates appeared and passed in annual and Supplementary Examination as a distribution by regular/private candidates. The highest pass percentage among Scheduled Castes candidates in High School examination was 77.48% (79.23% for boys and 73.47% for girls) in CBSE followed by Nagaland Board 64.15% (65.43% for boys and 60.00% for girls), Goa 54.38% (57.49% for boys and 49.19% for girls), Tamil Nadu 53.62% (51.46% for boys and 56.94% for girls) and the lowest viz. 15.03% in U.P. Pass percentage for Scheduled Castes candidates was 32.86% (30.55% for boys and 41.44% for girls) for all the Boards taken together. Similar particulars are given in tables 8 and 9 for Scheduled Tribe candidates. Regarding Scheduled Tribe candidates, the highest pass percentage was in Tamil Nadu viz. 60.9% (60.12% for boys and 62.26% for girls) and the lowest was 14.84% in respect of Kerala Board. Pass percentage for ST students was 35.73% (35.87% for boys and 36.11% for girls) for all the Boards taken together.

High School Examinations 1994(Annual)

24. Table 27 depicts the results of High School (Annual) examinations conducted by various Boards in 1994. The pass percentage for All India level was 47.95%. The highest pass percentage was reported by Council for Indian School Certificate Examination (93.33%) followed by Bihar Board of School Education (78.32%), CBSE (68.26%) and Punjab Board (68.34%). The lowest pass percentage was reported by Manipur Board (22.62%) followed by 3&K (24.41%) and Tripura (24.45%). On the basis of number of candidates appeared, Madhyamik Shiksha Parishad was the largest (16.80 lakh) followed by Manarashtra Board (11.89 lakh). Mizoram Board of School Education is the smallest with 10197 candidates appeared

Results of High School, Higher Secondary & Intermediate/PUC Examinations, 1993 & 1994

followed by Nagaland Board (11510). Sex-wise distribution of candidates appeared shows that girls formed 29.09% of the total number appeared. At all India level the pass percentage for girls was 52.89% i.e. higher than for boys (44.52%). Table 28 shows regular and private candidates who appeared and passed in High School Annual Examination in 1994. Table 29 gives division-wise break-up of candidates passed.

High School Examination 1994 (Supplementary)

25. Table 30 shows the results of High School (Supplementary) examination held in 1994. Pass percentage for different boards varies significantly. This percentage was 29.00% for all (23.63% for boys and 27.28% for girls). The abnormality in total percentage is due to the fact that complete sex-wise details are not available. Among the Boards, the highest pass percentage was 67.44% in Council for ISCE followed by 62.09% in case of Madhya Pradesh and the lowest was reported by Maharashtra Education Board with 18.56% (17.65% for boys and 20.80 for girls). Information on Supplementary Examination results was not available in case of Boards of Gujarat, Karnataka, Kerala, Nagaland, Tamil Nadu, Tripura and CBSE. There is no provision for supplementary Examinations in Meghalaya Board and Madhyamik Shiksha Parishad, U.P.

26. Table 31 gives break up of candidates who appeared as regular and private candidates and passed in High School (Supplementary) examination for different Boards held in 1994. Seven Boards did not supply this information.

27. Table 32 shows the number of Scheduled Caste candidates appeared and passed in High School (Annual and Supplementary) examination in 1994 from different Boards. Total number of candidates belonging to Scheduled Castes appeared was 10.26 lakh. The pass percentage at national level was 32.55%. Table 33 gives the distribution of Scheduled Caste candidates as regular and private and passed in High School (Annual and Supplementary) Examination 1994.

28. Table 34 shows the number of Scheduled Tribes candidates appeared and passed in High School (Annual and Supplementary) Examinations in 1994. Among the Boards the highest number (94274) of candidates appeared in High School examination from Maharashtra of which 30.03% passed out followed by Assam Board, in which 63131 appeared with pass percentage of 19.43%. Total number of Scheduled Tribe candidates appeared was 4.13 lakh of which 28.12% passed. Pass percentage for boys was 28.24% and for girls it was 27.81%.

29. Table 35 shows break-up of the Scheduled Tribe candidates appeared and passed in High School (Annual and Supplementary) Examinations in 1994 as regular and private candidates. 68.37% ST students appeared as regular candidates.

Higher Secondary Examinations 1993 (Annual)

30. 30.98 lakh students appeared in Higher Secondary Examination in 1993 conducted by different Higher Secondary Boards in the country. Pass percentage at All India level was 53.94% (46.26% for boys and 56.68% for girls). Considering the size of the Boards, the Maharashtra Board was largest one with 6.09 lakh students appeared followed by West Bengal Council for Higher Secondary Examination with 3.19 lakh students appeared. Nagaland Board has reported Nil candidates as the first batch of Higher Secondary Examination was conducted in 1995. Among all the 20 Boards, the pass percentage was highest (95.92%) in case of Bihar followed by Council for ISCE (94.30%) and and Tamil Nadu (75.63%) and the lowest (25.14%) was in the J&K Board of School Education. Table 10 gives the details of candidates appeared and passed for all the Boards. Table 11 gives the break-up of candidates who appeared as regular/private

Results of High School, Higher Secondary & Intermediate/PUC Examinations, 1993 & 1994

candidates for Higher Secondary (Annual) Examination for all the Boards. Table 12 gives the Division-wise break-up.

Higher Secondary Examination 1993 (Supplementary)

31. Table 13 shows the number of candidates appeared and passed in Higher Secondary Supplementary Examination conducted by different Boards in 1993. Of the total 2.39 lakh students appeared in this Examination, Council for Higher Secondary Education, Orissa contributed 25.07% share followed by Haryana (21.83%) and Punjab (19.87%). Combined pass percentage for all Boards was 37.71% of candidates appeared in Supplementary/ Higher Secondary Examination, 1993. The information on Supplementary Higher Secondary Examinations was not available from 11 Boards.

Higher Secondary Examination 1994 (Annual)

32. Table 36 shows the examination results of Higher Secondary (Annual) Examination held in 1994 for 20 Boards. 33.29 lakh candidates appeared in all, of which 55.44% passed. The pass percentage for boys was 50.60% and for girls 57.81% which is higher than that for boys. The highest pass percentage is reported from Bihar Intermediate Education Council(93.95%) followed by (92.97%) from the Council for Indian School Certificate Examination, New Delhi and the lowest was 14.66% about Haryana Board.

33. Nine Boards reported the pass percentage higher than the national average. Considering the total number of candidates appeared, Maharashtra Board reported the highest number 5.87 lakh followed by West Bengal Council of Higher Secondary Education (3.43 lakh) and smallest number viz. 10331 candidates from Goa Board of Secondary and Higher Secondary Education. Table 37 shows break-up of candidates appeared and passed in Higher Secondary Examination as regular/private

candidates. Table 38 shows division-wise number of students appeared and qualified in Higher Secondary Examination 1994.

Higher Secondary Examination 1994 (Supplementary)

34. Table 39 gives the number of candidates who appeared and passed in Higher Secondary (Supplementary) examination held in 1994 from different Boards. Pass percentage varies from 14.12% in case of Maharashtra State Board of Secondary and Higher Secondary Education to 86.45% in case of ICSE, New Delhi. At all India level 32.14% (25.93% for boys and 30.05% for girls) passed Higher Secondary (Supplementary) Examination, 1994.

35. Table 41 and 42 give examination results in respect of Scheduled Castes candidates. The pass percentage of Scheduled Caste candidates in Higher Secondary (Annual & Supplementary) examinations held in 1994 was 42.61% (40.95% for boys and 46.89% for girls). Table 43 and 44 give examination results data for Scheduled Tribe students. Nine Boards furnished data in this regard. The pass percentage for S.T. candidates at national level was 31.81 % (33.72% for boys and 27.23% for girls)

Intermediate/Pre-University level examinations

36. The following four Boards conducted Intermediate/Pre-University level examinations:

- i) Board of Intermediate Education, Andhra Pradesh,
- ii) Board of Pre-University Education, Karnataka,
- iii) NEHU Controller of Examinations, Meghalaya,
- iv) Madhyamik Shiksha Parishad, Uttar Pradesh.

ANNUAL (1993)

37. Table 19 shows the data for Intermediate/Pre-University examinations of four of the **above** mentioned four Boards. These four Boards taken together reported 16.62 lakh (9.51 lakh boys and 3.53 lakh

girls) candidates appeared. Total won't tally as sex-wise details are not available from Karnataka. Of these Madhyamik Shiksha Parishad, U.P. alone contributed 55.00%. Combined pass percentage was 35.93% (29.04% for boys and 51.59% for girls). Break-up of candidates who appeared as regular/private candidate is given in Table 20.

38. Table 22 shows the details of candidates appeared and passed in Intermediate/Pre-University (Supplementary) examinations. There is no provision for Supplementary Examination in Madhyamik Shiksha Parishad, U.P. and NEHU Controller of Examinations, Meghalaya. Details of Scheduled Caste and Scheduled Tribe candidates appeared and passed in these examinations have been shown in Tables 23-26.

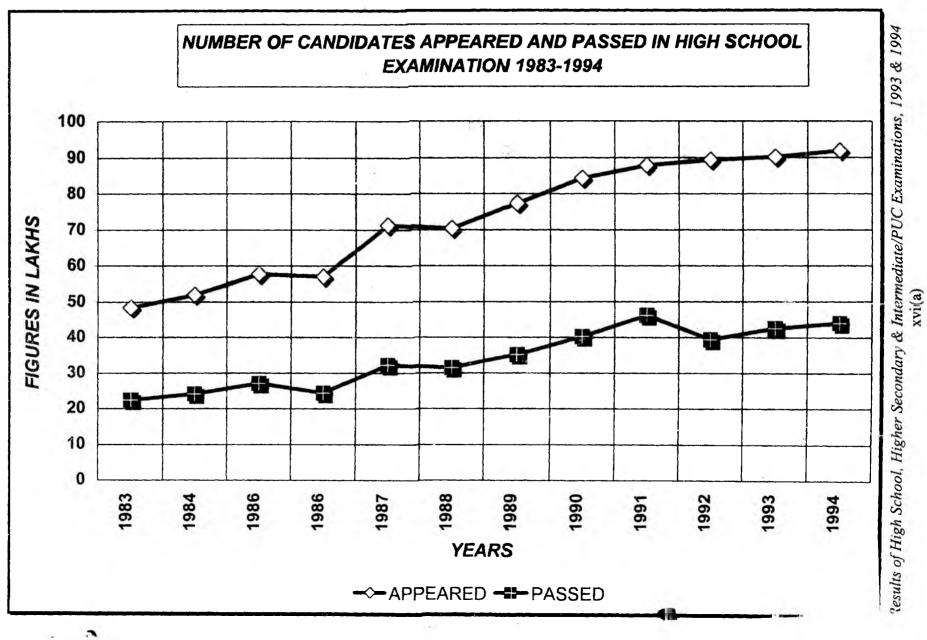
<u>Annual (1994)</u>

39. 14.28 lakh candidates appeared in Intermediate/Pre-University examination conducted by four Boards in 1994. Of these, Madhyamik Shiksha Parishad, Uttar Pradesh alone formed 49.45%. Total number of candidates passed from these four Boards taken together was 6.24 lakh. The pass percentage in Intermediate/Pre-University Examination held in 1994 was 43.73% (39.40% for boys and 54.11% for girls) at all India level. The pass percentage of girls was higher than that of boys in all the Boards. Table 45 gives board-wise number of candidates appeared and passed. Break-up of the candidates appeared and passed as regular and private is given in table 46.

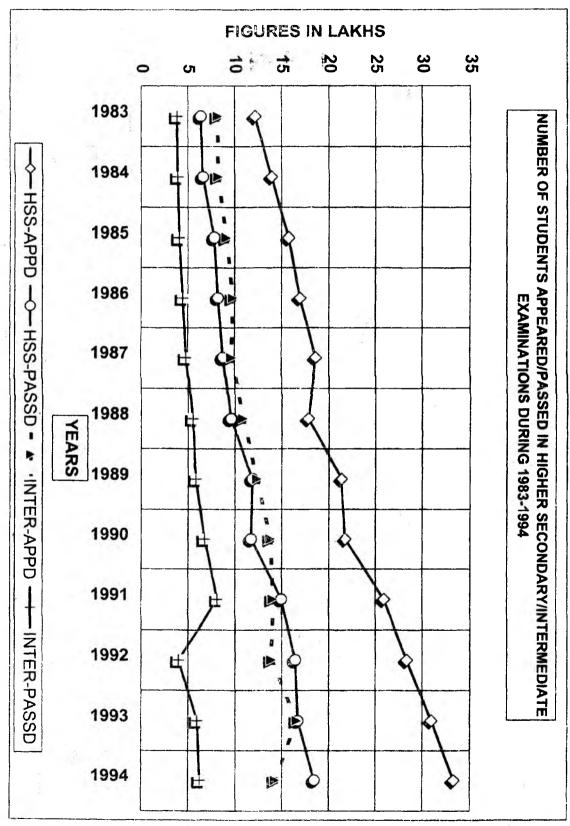
40. Table 48 shows number about candidates appeared and passed in Intermediate/Pre-University (Supplementary) Examinations held in 1994. Tables 49-52 give particulars of candidates appeared and passed in Intermediate/Pre-University (Annual & Supplementary) Examinations held in 1994 in respect of candidates belonging to Scheduled Castes and Scheduled Tribes respectively.

144

1.

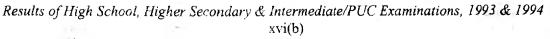


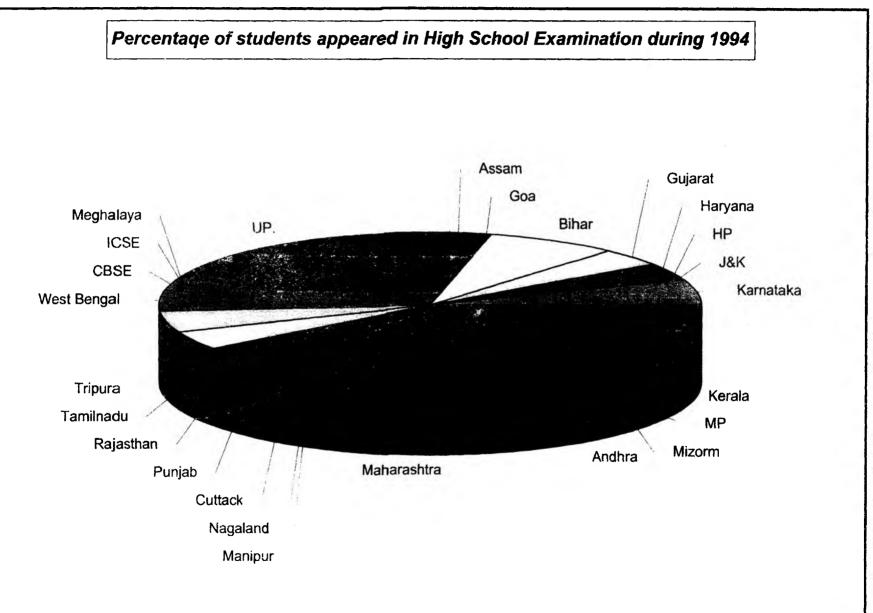
-



and the second

1. 1.





Results of High School, Higher Secondary & Intermediate/PUC Examinations, 1993 & 1994 xvi(c)

and the second second

- in a product of the second s

• .

TABLES

•

| Ŷ | Name of the Board | No | . Appea | red | N | o. Passe | ed | Pa | ss %a | ge |
|----|---------------------------------|-----------------|--------------|---------|-----------------|----------|---------|-------|---------------|---------------|
| Ś | | Boys | Girls | Total | Boys | Girls | Total | Boys | Girls | Tota |
| 1 | 2 | 3 | 4 | 5 | 6 | 7 | 8 | 9 | 10 | 11 |
| 1 | Boards of Sec. Edu. Assam | 147296 | 116680 | 263976 | 52017 | 28466 | 80483 | 35.31 | 24.40 | 30.4 |
| 2 | Goa Board of Sec.&Hr.SecEdu. | 10936 | 9407 | 20343 | 7091 | 6114 | 13205 | 64.84 | 64.99 | 64.9 |
| 3 | Bihar School Exam. Board | 445123 | 190766 | 635889 | 30 43 67 | 163889 | 468256 | 68.38 | 85.91 | 73.64 |
| 4 | Gujarat Hr. Sec. Edu. Board | 308804 | 175749 | 484553 | 164583 | 107880 | 272463 | 53.30 | 61.38 | 56.2 |
| 5 | Board of School Edu. Haryana | 167323 | 73979 | 241302 | 9594 0 | 51025 | 146965 | 57.34 | 68.97 | 60.9 |
| 6 | H.P. Board of School Edu. | 48962 | 34628 | 83590 | 31825 | 22477 | 54302 | 65.00 | 64.91 | 64.96 |
| 7 | J&K Board of School Edu. | 38151 | 16332 | 54483 | 10046 | 4690 | 14736 | 26.33 | 28.72 | 27.0 |
| 8 | Karnataka Sec.Edu. Board | 252109 | 157029 | 409138 | 122655 | 87776 | 210431 | 48.65 | 55.90 | 51.43 |
| 9 | Board of Sec.Exam., Kerala | 283222 | 280808 | 564030 | 150570 | 134650 | 285220 | 53.16 | 47.95 | 50.57 |
| 10 | Board of Sec. Edu. (M.P.) | 413 444 | 139967 | 553411 | 167085 | 71068 | 238153 | 40.41 | 50.77 | 43.03 |
| 11 | Mizoram Board of School Edu. | 4643 | 51 94 | 9837 | 1268 | 889 | 2157 | 27.31 | 17.12 | 21.93 |
| 12 | Board of Sec. Edu. (Andhra Pr.) | 519 88 1 | 233582 | 753463 | 180716 | 96606 | 277322 | 34.76 | 41.36 | 36.8 |
| 13 | Maharashtra State Board of | 796107 | 406752 | 1202859 | 375839 | 223050 | 598889 | 47.21 | 54.84 | 49.79 |
| | Sec./Hr. Sec. Education. | | | | | | | | | |
| 14 | Board of Sec. Edu. Manipur | 17224 | 15570 | 32794 | 4731 | 2868 | 7599 | 27.47 | 18.42 | 23.1 |
| 15 | Nagaland Board of Sec.& Hr. | 7278 | 4768 | 12046 | 3729 | 2292 | 6021 | 51.24 | 48.07 | 49.9 |
| | Secondary Education, Kohima | | | | | | | | | |
| 16 | Board of Sec. Edu., Orissa | 187023 | 101374 | 288397 | 93320 | 49869 | 143189 | 49.90 | 49.19 | 49.6 |
| | Cuttack. | | | | | | | | | |
| 17 | Punjab Board of School Edu. | 220115 | 96522 | 316637 | 128712 | 45528 | 174240 | 58.47 | 47.17 | 55.0 |
| 18 | Board of Sec. Edu. Rajasthan. | 298152 | 88625 | 386777 | 120029 | 42267 | 162296 | 40.26 | 47.69 | 41.9 |
| 19 | Bd.of Hr. Sec.& Sec. Exams,TN | 243396 | 184360 | 427756 | 159191 | 134906 | 294097 | 65.40 | 73.18 | 6 8 .7 |
| 20 | Tripura Board of Sec.Education | | - | 41058 | - | 1.4 | 9655 | - | - | 23.5 |
| 21 | West Bengal Board of Sec.Edu | | - | 372169 | | - | 200300 | | - | 53.8 |
| 22 | Central Board of Sec.Edu. N.D. | 147457 | 103889 | 251346 | 94760 | 67556 | 162316 | 64.26 | 65.03 | 64.5 |
| 23 | Council for Indian School Cert. | 20943 | 14687 | 35830 | 19748 | 14166 | 33914 | 94.29 | 95 .16 | 94.6 |
| 24 | Meghalaya Bd. Of School Edu. | 10226 | 9850 | 20076 | 3300 | 2818 | 6118 | 32.27 | 28.61 | 30.4 |
| 25 | Madhyamik Shiksha Parishad. | 1196092 | 356278 | 1552370 | 211444 | 182062 | 393506 | 17.68 | 51.10 | 25.3 |
| 12 | Uttar Pradesh. | | | 4 | | | | | | |
| 52 | TOTAL: | 5783907 | 2816996 | | 2802966 | 1542912 | 4255833 | 43.27 | 54.77 | 47.2 |

| and all the lo | an cafe any second a | No | . Appea | ad | | o. Passe | (Regula | | | |
|----------------|---------------------------------|----------------|----------------|---------|---------|---------------------|---------|-------|---------|---------------|
| | | 1 | | 7 | T | | 7 | / Fa | 155 %a | |
| S.No. | Name of the Board | Total | Regular | Private | Total | Regular | Private | Total | Regular | Private |
| 1 | 2 | 3 | 4 | 5 | 6 | 7 | 8 | 9 | 10 | 11 |
| 1 | Boards of Sec. Edu. Assam | 263976 | 114678 | 149298 | 80483 | 50712 | 29771 | 30.49 | 44.22 | 19.9 |
| 2 | Goa Board of Sec.&Hr.SecEdu. | 20343 | 20165 | 178 | _ 13205 | 13184 | 21 | 64.91 | 65.38 | 11.8 |
| 3 | Bihar School Exam. Board | 63588 9 | 635889 | 0 | 468256 | 468256 | 0 | 73.64 | 73.64 | |
| 4 | Gujarat Hr. Sec. Edu. Board | 484553 | 480662 | 3891 | 272463 | 271110 | 1353 | 56.23 | 56.40 | 34.7 |
| 5 | Board of School Edu. Haryana | 241302 | 196933 | 44369 | 146965 | 124262 | 22703 | 60.91 | 63.10 | 51.1 |
| 6_ | H.P. Board of School Edu. | 83590 | 63970 | 19620 | 54302 | 53433 | 869 | 64.96 | 83.53 | 4.4 |
| 7 | J&K Board of School Edu. | 54483 | 18469 | 36014 | 14736 | 7397 | 7339 | 27.05 | 40.05 | 20.3 |
| 8 | Karnataka Sec.Edu. Board | 409138 | 391 146 | 17992 | 210431 | 206492 | 3939 | 51.43 | 52.79 | 21.8 |
| 9 | Board of Sec.Exam., Kerala | 564030 | - | - | 285220 | - | - | 50.57 | - | - |
| 10 | Board of Sec. Edu. (M.P.) | 553411 | 494972 | 58439 | 238153 | 217785 | 20368 | 43.03 | 44.00 | 34.8 |
| 11 | Mizoram Board of School Edu. | 9837 | 5171 | 4666 | 2157 | 1413 | 744 | 21.93 | 27.33 | 15.9 |
| 12 | Board of Sec. Edu. (Andhra Pr.) | 753463 | - | - | 277322 | - | | 23.06 | | - |
| 13 | Maharashtre State Board of | 1202859 | 1160711 | 42148 | 598889 | 5 9 0318 | 8571 | - | - | 20.3 |
| | Sec./Hr. Sec. Education. | | | | | | | | | - |
| 14 | Board of Sec. Edu. Manipur | 32794 | 22827 | 9967 | 7599 | 5802 | 1797 | 23.17 | 25.42 | 18.0 |
| 15 | Nagaland Board of Sec.& Hr. | 12046 | 4912 | 7134 | 6021 | 2921 | 3100 | 49.98 | 59.47 | 43.4 |
| | Secondary Education, Kohima | | | | | | | | | |
| 16 | Board of Sec. Edu., Orissa | 288397 | 196748 | 91649 | 143189 | 108605 | 34584 | 49.65 | 55.20 | 37.7 |
| | Cuttack. | | | | | | | | | |
| 17 | Punjab Board of School Edu. | 316637 | 248974 | 67663 | 174240 | 146605 | 27635 | 55.03 | 58.88 | 4 0 .8 |
| 18 | Board of Sec. Edu. Rajasthan. | 386777 | 253794 | 132983 | 162296 | 131015 | 31281 | 41.96 | 51.62 | 23.5 |
| 19 | Bd.of Hr. Sec.& Sec. Exams,TN | 427756 | 427756 | - | 294097 | 294097 | 0 | 68.75 | 68.75 | - |
| 20 | Tripura Board of Sec.Education | 41058 | 36789 | 4269 | 9655 | 9317 | 338 | 23.52 | 25.33 | 7.9 |
| 21 | West Bengal Board of Sec.Edu | 372169 | 303403 | 68766 | 200300 | 193150 | 7150 | 53.82 | 63.66 | 10.4 |
| 22 | Central Board of Sec.Edu. N.D. | 251346 | 229724 | 21622 | 162316 | 154851 | 7465 | 64.58 | 67.41 | 34 .5 |
| 23 | Council for Indian School Cert. | 35830 | 35830 | 0 | 33914 | 33914 | 0 | 94.65 | 94.65 | ~ |
| 24 | Meghalaya Bd. Of School Edu. | 20076 | 4851 | 15225 | 6118 | 2622 | 3496 | 30.47 | 54.05 | 2 2.9 |
| 25 | Madhyamik Shiksha Parishad. | 1552370 | 1121525 | 430845 | 393506 | 328424 | 65082 | 25.35 | 29.28 | 15.1 |
| | Uttar Pradesh. | | | | | | | | | |
| 8. | TOTAL: | 9014130 | 6469899 | 1226738 | 4255833 | 3415685 | 277606 | 47.21 | 52.79 | 20 |

•

-

| | Name of the Board | Total | D | VISION | | Per | centage | e |
|----|---------------------------------|---------|--------|--------|--------|---------------|---------------|-------|
| | | Passed | 1 | 11 | 111 | 1 | 11 | 111 |
| 1 | 2 | 3 | 4 | 5 | 6 | 7 | 8 | 9 |
| 1 | Boards of Sec. Edu. Assam | 80483 | 3898 | 12815 | 63770 | 4.84 | 15.92 | 79.23 |
| 2 | Goa Board of Sec.&Hr.SecEdu. | 13205 | 3216 | 4102 | 5887 | 24.35 | 31.06 | 44.58 |
| 3 | Bihar School Exam. Board | 468256 | 122927 | 235322 | 110007 | 26.25 | 50.25 | 23.49 |
| 4 | Gujarat Hr. Sec. Edu. Board | 272463 | | - | - | | - | |
| 5 | Board of School Edu. Haryana | 146965 | 25754 | 63077 | 58134 | 17.52 | 42.92 | 39.56 |
| 6 | H.P. Board of School Edu. | 54302 | 3065 | 8175 | 43062 | 5.64 | 15.05 | 79.30 |
| 7 | J&K Board of School Edu. | 14736 | 2095 | 12641 | 0 | 14.22 | 85.7 8 | 0.00 |
| 8 | Karnataka Sec.Edu. Board | 210431 | | | | | - | 1 |
| 9 | Board of Sec.Exam., Kerala | 285220 | - | - | | - | | - |
| 10 | Board of Sec. Edu. (M.P.) | 238153 | 36323 | 125957 | 75873 | 15.25 | 52.89 | 31.86 |
| 11 | Mizoram Board of School Edu. | 2157 | 123 | 305 | 1729 | 5.70 | 14.14 | 80.16 |
| 12 | Board of Sec. Edu. (Andhra Pr.) | 277322 | - | | - | - | | - |
| 13 | Maharashtra State Board of | 598889 | 180894 | 242910 | 175085 | 30.20 | 40.56 | 29.23 |
| | Sec./Hr. Sec. Education. | | | | | | | |
| 14 | Board of Sec. Edu. Manipur | 7599 | 83 | 891 | 6625 | 1.09 | 11.73 | 87.18 |
| 15 | Nagaland Board of Sec.& Hr. | 6021 | 365 | 1360 | 4296 | 6.06 | 22.59 | 71.35 |
| | Secondary Education, Kohima | | | | | | | |
| 16 | Board of Sec. Edu., Orissa | 143189 | 16952 | 45579 | 80658 | 11.84 | 31.83 | 56.33 |
| | Cuttack. | | | | | | | |
| 17 | Punjab Board of School Edu. | 174240 | - | | - | - | - | - |
| 18 | Board of Sec. Edu. Rajasthan. | 162296 | 16315 | 45874 | 100107 | 10. 05 | 28.27 | 61.68 |
| 19 | Bd.of Hr. Sec.& Sec. Exams, TN | 294097 | - | - | - | | | _ |
| 20 | Tripura Board of Sec.Education | 9655 | - | | - | | - | - |
| 21 | West Bengal Board of Sec.Edu | 200300 | 26184 | 79904 | 94212 | 13.07 | 39.89 | 47.04 |
| 22 | Central Board of Sec.Edu. N.D. | 162316 | - | - | 14 | - | - | - |
| 23 | Council for Indian School Cert. | 33914 | | | | 9 | - | |
| 24 | Meghalaya Bd. Of School Edu. | 6118 | 265 | 1592 | 4261 | 4.33 | 26.02 | 69.65 |
| 25 | Madhyamik Shiksha Parishad. | 393506 | - | - | - | - | - | |
| | Uttar Pradesh. | | | | | | | |
| | TOTAL: | 4255833 | 438459 | 880504 | 823706 | 10.30 | 20.69 | 19.35 |

| | MINATION RESULTS OF BOA | | | | | | | | 0/ 00 | |
|-----|---------------------------------|--------|-------------------|---------|--------|--|-------------|---------------|------------------------|-------------|
| 03 | lame of the Board | Boys | . Appear Girls | Total | Boys | o. Pass Girls | eo Total | Boys | iss %ag Girls | Tota |
| ÷ | | 3 | 4 | 5 | 6 | 7 | 8 | 9 | 10 | 11 |
| 1 | Boards of Sec. Edu, Assam | 5.2 | | 19391 | - | 1.1.1.1.1.1.1.1.1.1.1.1.1.1.1.1.1.1.1. | 4905 | | | 25.3 |
| 2 | Goa Board of Sec.&Hr.SecEdu. | _ | - | 2947 | - | - | 475 | | - | 16.1 |
| 3 | Bihar School Exam. Board | 19619 | 8408 | 28027 | 11845 | 6377 | 18222 | 60. 38 | 75.84 | 65.0 |
| 4 | Gujarat Hr. Sec. Edu. Board | - | | | - | _ | 1.2 | | - | - |
| 5 | Board of School Edu. Haryana | 50191 | 16442 | 66633 | 13194 | 4850 | 18044 | 26.29 | 2 9.50 | 2 7. |
| 6 | H.P. Board of School Edu. | 7941 | 8069 | 16010 | 4566 | 4707 | 9273 | 57.50 | 58.33 | 57. |
| 7 | J&K Board of School Edu. | 44618 | 19047 | 63665 | 12321 | 4565 | 16886 | 27.61 | 2 3. 9 7 | 26. |
| 8 | Karnataka Sec.Edu. Board | 119427 | 46587 | 166014 | 15353 | 7333 | 22686 | 12.86 | 15.74 | 13. |
| 9 | Board of Sec.Exam., Kerala | - | | + | - | - | - | - | | |
| 10 | Board of Sec. Edu. (M.P.) | 1.2 | | | - - | | - | | - | |
| 11 | Mizoram Board of School Edu. | 63. | | 607 | 1 | | 192 | - | - | 31. |
| 12 | Board of Sec. Edu. (Andhra Pr.) | 283371 | 102518 | 385889 | 49562 | 23644 | 73206 | 17.49 | 2 3.06 | 18. |
| 13 | Maharashtra State Board of | | 12 | | | | - | - | - | |
| | Sec./Hr. Sec. Education. | | | | | | | | | |
| 14 | Board of Sec. Edu. Manipur | 729 | 656 | 1385 | 357 | 295 | 652 | 48.97 | 4 4.97 | 47. |
| 15 | Nagaland Board of Sec.& Hr. | | - | | - | 0-0 | | - | 1.400 | - |
| | Secondary Education, Kohima | | | | | | | | | |
| 16 | Board of Sec. Edu.,Orissa | 74897 | 35743 | 110640 | 19761 | 10620 | 30381 | 26.38 | 29.71 | 27. |
| | Cuttack. | | | | | | | | | |
| 17 | Punjab Board of School Edu. | 48822 | 19711 | 68533 | 21847 | 6712 | 28559 | 44.75 | 34.05 | 41,4 |
| 18 | Board of Sec. Edu. Rajasthan. | 29934 | 9542 | 39476 | 10087 | 3463 | 13550 | 33.70 | 36.29 | 34. |
| 19 | Bd.of Hr. Sec.& Sec. Exams,TN | - | | - | - 1 | | - | - | - | |
| 20 | Tripura Board of Sec.Education | - | | - | - | - | - | - | | |
| 21 | West Bengal Board of Sec.Edu | - | - | 53786 | | | 23774 | - | | 44. |
| 22 | Central Board of Sec.Edu. N.D. | | - | | - | - | - | | | |
| 23_ | Council for Indian School Cert. | 62 | 24 | 86 | 40 | 18 | 58 | 64.52 | 75.00 | 67./ |
| 24 | Meghalaya Bd. Of School Edu. | 181 | 204 | 385 | 76 | 85 | 161 | 41.99 | 41.67 | 41.8 |
| 25 | Madhyamik Shiksha Parishad. | - | - | - | - | - | | | | |
| | Uttar Pradesh. | | | | | | -0 | | | |
| | TOTAL: | 679792 | 266951 | 1023474 | 159009 | 72669 | 261024 | 23.39 | 27.22 | 25.5 |

• -

| FYA | MINATION RESULTS OF BOA | | | | MINAT | 01 10 | 07 | | TAB | LE - 5 |
|-------|---------------------------------|-----------|----------|---------|--------|------------|----------|-----------|---------|---------|
| CAA | MINATION RESULTS OF BOA | AKD2 - HI | GH SCH | JOLEXA | | a commence | (Regular | & Private | e) | |
| | | No | . Appear | ed | | o. Passe | | | ss %ag | 8 |
| S.No. | Name of the Board | Total | Regular | Private | Total | Regular | Private | Total | Regular | Private |
| 1 | 2 | 3 | 4 | 5 | 6 | 7 | 8 | 9 | 10 | 11 |
| 1 | Boards of Sec. Edu. Assam | 19391 | - | - | 4905 | | | 25.30 | - | |
| 2 | Goa Board of Sec.&Hr.SecEdu. | 2947 | - | - | 475 | | - | 16.12 | | - |
| 3 | Bihar School Exam. Board | 28027 | 28027 | 0 | 18222 | 18222 | 0 | 65.02 | 65.02 | - |
| 4 | Gujarat Hr. Sec. Edu. Board | - | - | | - | - | 1 | | | - |
| 5 | Board of School Edu. Haryana | 66633 | 0 | 66633 | 18044 | о | 18044 | 27.08 | - | 27.08 |
| 6 | H.P. Board of School Edu. | 16010 | 0 | 16010 | 9273 | 0 | 9273 | 57.92 | - | 57.92 |
| 7_ | J&K Board of School Edu. | 63665 | 32228 | 31437 | 16886 | 9143 | 7743 | 26.52 | 28.37 | 24.63 |
| 8 | Karnataka Sec.Edu. Board | 166014 | - | - | 22686 | - | | 13.67 | 1.1 | - |
| 9 | Board of Sec.Exam., Kerala | 1-6-6 | - | | | - | - | - | - | - |
| 10 | Board of Sec. Edu. (M.P.) | - | - | | - | 4 | <u></u> | - | - | - |
| 11 | Mizoram Board of School Edu. | 607 | 0 | 607 | 192 | 0 | 192 | 31.63 | 6 | 31.63 |
| 12 | Board of Sec. Edu. (Andhra Pr.) | 385889 | 120 | - | 73206 | 5-0 | | 18.97 | - | |
| 13 | Maharashtra State Board of | - | - | | - | - | - | 24.1 | - | _ |
| | Sec./Hr. Sec. Education. | | | | | | | | | |
| 14 | Board of Sec. Edu. Manipur | 1385 | 1385 | 0 | 652 | 652 | 0 | 47.08 | 47.08 | _ |
| 15 | Nagaland Board of Sec.& Hr. | | - | - | - | - | | | 6.27 | |
| | Secondary Education, Kohima | | | | | | | | | |
| 16 | Board of Sec. Edu.,Orissa | 110640 | 67372 | 43268 | 30381 | 15550 | 14831 | 27,46 | 23.08 | 34.28 |
| | Cuttack. | | | | | | | | | |
| 17 | Punjab Board of School Edu. | 68533 | 0 | 68533 | 28559 | 0 | 28559 | 41.67 | 0 | 41.6 |
| 18 | Board of Sec. Edu. Rajasthan. | 39476 | 28010 | 11466 | 13550 | 10300 | 3250 | 34.32 | 36.77 | 28.3 |
| 19 | Bd.of Hr. Sec.& Sec. Exams,TN | | - | - | - | - | - | | - | - |
| 20 | Tripura Board of Sec.Education | _ | | | | | | - | - | _ |
| 21 | West Bengal Board of Sec.Edu | 53786 | | - | 23774 | _ | _ | 44.20 | | |
| 22 | Central Board of Sec.Edu. N.D. | | | | 20114 | _ | - | - | - 23 | |
| 23 | Council for Indian School Cert. | <u> </u> | | | | | 0 | 67.44 | 67.44 | 0.0 |
| 23 | | 86 | 86 | 0 | 58 | 58 | 0 | 41.82 | 41.82 | 0.0 |
| | Meghalaya Bd. Of School Edu. | 385 | 385 | 0 | 161 | 161 | 0 | | | - 0.0 |
| 25 | Madhyamik Shiksha Parishad. | | - | | - | | - | | - | |
| ~ | Uttar Pradesh. TOTAL: | 1023474 | 157493 | 2:37954 | 261024 | 54086 | 81892 | 25.50 | 34.34 | 34.4 |

| | TION RES | ا رکست | | | | | and many a | | · | |
|-------|---------------------------------|--------|---------|---------|--------------|---------------|-------------|-------|------------------------|---------------|
| ö | ····· | No | . Appea | ber | N | o. Pass | (SCHEDL | | STES) | • |
| S.No. | Hame of the Board | Boys | Girls | Total | Boys | Girls | Total | Boys | Girls | Tota |
| 1 | 2 | 3 | 4 | 5 | 6 | 7 | 8 | 9 | 10 | 11 |
| 1 | Boards of Sec. Edu. Assam | 15108 | 1926 | 2134 | 4362 | 2628 | 6990 | 28.87 | 21.45 | 25.5 |
| 2 | Goa Board of Sec.&Hr.SecEdu. | 207 | 124 | 331 | 119 | - 61 | 180 | 57.49 | 49.19 | 54.3 |
| 3 | Bihar School Exam. Board | - | - | - | - | | - | - | - | - |
| 4 | Gujarat Hr. Sec. Edu. Board | 34106 | 15447 | 49553 | 15305 | 7713 | 23018 | 44.87 | 45.00 | 46.4 |
| 5 | Board of School Edu. Haryana | 31581 | 9174 | 40755 | 13784 | 4632 | 18416 | 43.6 | 5 0. 49 | 45.1 |
| 6 | H.P. Board of School Edu. | 4649 | 2816 | 7465 | 21 22 | 1535 | 3657 | 45.64 | 54.51 | 48.9 |
| 7 | J&K Board of School Edu. | - | - | - | - | - | - | - | - | - |
| 8 | Karnataka Sec.Edu. Board | 51367 | 23114 | 74481 | 16155 | 8340 | 24495 | 31.45 | 36.08 | 3 2 .8 |
| 9 | Board of Sec.Exam., Kerala | - | - | 52348 | - | - | 13212 | | 1 | 25.2 |
| 10 | Board of Sec. Edu. (M.P.) | 56279 | 11605 | 67884 | 19864 | 5219 | 25083 | 35.30 | 44.97 | 36.9 |
| 11 | Mizoram Board of School Edu. | | - | • | - | - | - | - | - | - |
| 12 | Board of Sec. Edu. (Andhra Pr.) | - | | - | | | - | - | - | - |
| 13 | Maharashtra State Board of | 120519 | 59100 | 179619 | 47939 | 24610 | 72549 | 39.78 | 41.64 | 40.3 |
| | Sec./Hr. Sec. Education. | | | | | | | | | |
| 14 | Board of Sec. Edu. Manipur | 241 | 267 | 508 | 61 | 36 | 97 | 25.31 | 13. 48 | 19.0 |
| 15 | Nagaland Board of Sec.& Hr. | 81 | 25 | 106 | 53 | 15 | 68 | 65.43 | 60.00 | 64.1 |
| | Secondary Education, Kohima | | | | | | | | | |
| 16 | Board of Sec. Edu., Orissa | 35231 | 12312 | 47543 | 12354 | 4136 | 16490 | 35.07 | 33.59 | 34. |
| | Cuttack. | | | | | | | | | |
| 17 | Punjab Board of School Edu. | 54342 | 24239 | 78581 | 19582 | 7409 | 26991 | 36.03 | 30.57 | 34,3 |
| 18 | Board of Sec. Edu. Rajasthan. | 40954 | 4817 | 45771 | 14232 | 1694 | 15926 | 34.75 | 35.17 | 34. |
| 19 | Bd.of Hr. Sec.& Sec. Exams,TN | 47512 | 30789 | 78301 | 24452 | 17532 | 41984 | 51.46 | 5 6. 9 4 | 53. |
| 20 | Tripura Board of Sec.Education | | | | | | - | - | 125 | - |
| 21 | West Bengal Board of Sec.Edu | - | - | | - | | - | - | | - |
| 22 | Central Board of Sec.Edu. N.D. | 4776 | 2092 | 6868 | 3784 | 1537 | 5321 | 79.23 | 73.47 | 77.4 |
| 23 | Council for Indian School Cert. | - | | | | - | - | | 4 | - |
| 24 | Meghalaya Bd. Of School Edu. | 349 | 309 | 658 | 134 | 107 | 24 1 | 38.40 | 34.63 | 36.6 |
| 25 | Madhyamik Shiksha Parishad. | 223607 | 31996 | 255603 | 25965 | 12448 | 38413 | 11.61 | 38.90 | 15.0 |
| | Uttar Pradesh. | | | | | | | | . – | |
| | TOTAL: | 720909 | 240475 | 1013732 | 220267 | 996 52 | 333131 | 30.55 | 41.44 | 32.1 |

. Ast

٠.

| rv. | (NIATION DECLUTE OF DECL | 000 100- | | A | | | | | TABLE | - 7 |
|-------|---------------------------------|----------------|----------|--|--------------|---------|----------|----------------------|---------|---------|
| XAN | INATION RESULTS OF BOA | RDS - HIC | SH SCHO | OL EXAM | 1. 1993 | | & Supple | ALC: NO. TO ALC: NO. | | - + |
| | | No | . Appeal | ed | N | o. Pass | | | iss %ag | e |
| S.No. | Name of the Board | Total | Kegular | Private | Total | Regular | Private | Total | Regular | Private |
| 1 | 2 | 3 | 4 | 5 | 6 | 7 | 8 | 9 | 10 | 11 |
| 1 | Boards of Sec. Edu. Assam | 27357 | 10147 | 17210 | 69 90 | 3203 | 3787 | 25.55 | 31.57 | 22.00 |
| 2 | Goa Board of Sec.&Hr.SecEdu. | 331 | 322 | 9 | 180 | 179 | 1 | 54.38 | 55.59 | 11.11 |
| 3 | Bihar School Exam. Board | - | - | - | - | | - | - | | |
| 4 | Gujarat Hr. Sec. Edu. Board | 49553 | 48913 | 640 | 23018 | 22833 | 185 | 46.45 | 46.68 | 28.91 |
| 5 | Board of School Edu. Harvana | 407 5 5 | 24280 | 16475 | 18416 | 13038 | 5378 | 45.19 | 53.70 | 32.64 |
| 6 | H.P. Board of School Edu. | 7465 | 6143 | 1322 | 3657 | 3131 | 526 | 48.99 | 50.97 | 39.79 |
| 7 | J&K Board of School Edu. | 1.0 | - | | - | | - | - | - | - |
| 8 | Karnataka Sec.Edu. Board | 74481 | 74481 | 0 | 24495 | 24495 | 0 | 32.89 | 32.89 | |
| 9 | Board of Sec.Exam., Kerala | 52348 | 13.1 | - 11 - 11 - 11 - 11 - 11 - 11 - 11 - 1 | 13212 | - | | 25.24 | | |
| 10 | Board of Sec. Edu. (M.P.) | 67884 | 60678 | 7206 | 25083 | 22735 | 2348 | 36.95 | 37.47 | 32.58 |
| 11 | Mizoram Board of School Edu. | - | - | - | 1. A. | | | - | | - |
| 12 | Board of Sec. Edu. (Andhra Pr.) | 44 | - | 1.25 | - | | | 4.1 | - 1 | • |
| 13 | Maharashtra State Board of | 179619 | 172890 | 6729 | 72549 | 71385 | 1164 | 40.39 | 41.29 | 17.30 |
| | Sec./Hr. Sec. Education. | | | | | | | | | · |
| 14 | Board of Sec. Edu, Manipur | 508 | 336 | 172 | 97 | 71 | 26 | 19.09 | 21.13 | 15.12 |
| 15 | Nagaland Board of Sec.& Hr. | 106 | 31 | 75 | 68 | 26 | 42 | 64.15 | 83.87 | 56.00 |
| | Secondary Education, Kohima | | | | | | | | | |
| 16 | Board of Sec. Edu.,Orissa | 47543 | 28279 | 19264 | 16490 | 10146 | 6344 | 34.68 | 35.88 | 32.93 |
| | Cuttack. | | | | | | | | | |
| 17 | Punjab Board of School Edu. | 78581 | 49128 | 29453 | 26991 | 17237 | 9754 | 34.35 | 35.09 | 33.1 |
| 18 | Board of Sec. Edu. Rajasthan. | 45771 | 31480 | 14291 | 15926 | | 2692 | 34.79 | 42.04 | 18.8 |
| 19 | Bd.of Hr. Sec.& Sec. Exams,TN | 78301 | 78301 | 0 | 41984 | | | 53.62 | - | |
| 20 | Tripura Board of Sec.Education | - 10001 | - 10001 | | - | | 1.2 | | - | |
| 21 | West Bengal Board of Sec.Edu | - | - | | _ | | - | | | _ |
| 22 | Central Board of Sec.Edu. N.D. | 6868 | | 0 | | | 0 | 77.48 | 77.48 | |
| 23 | Council for Indian School Cert. | - | | | - | | | - | - | _ |
| 24 | Meghalaya Bd. Of School Edu. | 658 | | 466 | 241 | | 138 | 36.63 | 53.65 | 29.6 |
| 25 | Madhyamik Shiksha Parishad. | | | | | | 6604 | 15.03 | 17.52 | 8.9 |
| | | 255603 | 181535 | 74068 | 38413 | 31009 | 0004 | 13.03 | 17.52 | 0.9 |
| | Uttar Pradesh. TOTAL: | 1013732 | 774004 | 407200 | 333131 | 238946 | 38989 | 32.86 | 30.87 | 20.8 |

| EXAN | INA N RES' LTS OF BOA | RDS - HI | GH SCH | OOL EX | AMIN | ATION | 1993 | | TABLE | |
|------|---------------------------------|----------|--------|----------------|--------|----------------|--------|--------|--------|-------|
| | | (Annual | | | | | | TRIBES | 5) | - |
| čž | Name of the Board | No. | Appear | ed | No | o. Pass | ed | Pa | iss %a | ge |
| U, | | Boys | Girls | Total | Boys | Girls | Total | Boys | | Tota |
| 1 | 2 | 3 | 4 | 5 | 6 | 7 | 8 | 9 | 10 | 11 |
| 1 | Boards of Sec. Edu. Assam | 30671 | 23130 | 53801 | 7033 | 4057 | 11090 | 22.93 | 17.54 | 20.6 |
| 2 | Goa Board of Sec.&Hr.SecEdu. | | el - | - | | | - | - | | - |
| 3 | Bihar School Exam. Board | | | | - | - | - | - | | |
| 4 | Gujarat Hr. Sec. Edu. Board | 37293 | 18636 | 55929 | 19047 | 104 8 1 | 29528 | 51.07 | 56.24 | 52.8 |
| 5 | Board of School Edu, Haryana | 309 | 43 | 352 | 124 | 22 | 146 | 40.13 | 51.16 | 41.4 |
| 6 | H.P. Board of School Edu. | 522 | 766 | 1288 | 286 | 367 | 653 | 54.79 | 47.91 | 50.7 |
| 7 | J&K Board of School Edu. | | | 1.4.1 | | | - | - | - | |
| 88 | Karnataka Sec.Edu. Board | 11747 | 4608 | 16355 | 4016 | 1920 | 5936 | 34.19 | 41.67 | 36.2 |
| 9 | Board of Sec.Exam., Kerala | - | - | 3997 | - | - | 593 | - | - | 14.8 |
| 10 | Board of Sec. Edu. (M.P.) | 50180 | 10691 | 60871 | 19507 | 4400 | 23907 | 38.87 | 41.16 | 39.2 |
| 11 | Mizoram Board of School Edu. | - | - | - | | - | • | - | - | - |
| 12 | Board of Sec. Edu. (Andhra Pr.) | | | | - | _ | | | - | - |
| 13 | Maharashtra State Board of | 50836 | 21108 | 71944 | 19089 | 8503 | 27592 | 37.55 | 40.28 | 38.3 |
| | Sec./Hr. Sec. Education. | | | | | | | | | |
| 14 | Board of Sec. Edu. Manipur | 3643 | 3109 | 6752 | 1325 | 800 | 2125 | 36.37 | 25.73 | 31.4 |
| 15 | Nagaland Board of Sec.& Hr. | 6630 | 4390 | 11020 | 3211 | 1985 | 5196 | 48.43 | 45.22 | 47.1 |
| | Secondary Education, Kohima | | | | | | | | | |
| 16 | Board of Sec. Edu.,Orissa | 31454 | 9380 | 40834 | 9442 | 2491 | 11933 | 30.02 | 26.56 | 29.2 |
| | Cuttack. | | | | | | | | | |
| 17 | Punjab Board of School Edu. | | | | - | - | - | | | |
| 18 | Board of Sec. Edu. Rajasthan. | 34977 | 3387 | 383 6 4 | 9437 | 847 | 10284 | 26.98 | 25.01 | 26.8 |
| 19 | Bd.of Hr. Sec.&Sec. Exams,TN | 1542 | 885 | 2427 | 927 | 551 | 1478 | 60.12 | 62.26 | 60.9 |
| 20 | Tripura Board of Sec.Education | | | | - | | - | | × | |
| 21 | West Bengai Board of Sec.Edu | | 1 | | - | _ | - 1 | - | | - |
| 22 | Central Board of Sec.Edu. N.D. | 4512 | 2318 | 6830 | 2507 | 1003 | 3510 | 55.56 | 43.27 | 51.3 |
| 23 | Council for Indian School Cert. | - | - | 1.20 | - | - | - | - | | - |
| 24 | Meghalaya Bd. Of School Edu. | 8953 | 8549 | 17502 | 3549 | 2567 | 6116 | 39.64 | 30.03 | 34.94 |
| 25 | Madhyamik Shiksha Parishad. | 7053 | 1160 | 8213 | 1056 | 508 | 1564 | 14.97 | 43.79 | 19.0 |
| | Uttar Pradesh. | | | | | | | | | |
| | TOTAL: | 280322 | 112160 | 396479 | 100556 | 40502 | 141651 | 35.87 | 36.11 | 35.7 |

| AXA | INATION RESULTS OF BOA | | | | | | | | | <u>LE - 9</u> |
|-------|---------------------------------|------------|---------|-----------|--------|---------|---------|-------|---------|---------------|
| | | | | | | ry)(SCH | | | | |
| ····· | <u></u> | / 10. | Appear | 7 | | | T | | ss %a | 1 |
| S.No. | Name of the Board | Total | Regular | Private | Total | Regular | Private | Total | Regular | Private |
| 1 | 2 | 3 | 4 | 5 | 6 | 7 | 8 | 9 | 10 | 11 |
| 1 | Boards of Sec. Edu. Assam | 53801 | 17318 | 36483 | 11090 | 5045 | 6045 | 20.61 | 29.13 | 16.57 |
| 2 | Goa Board of Sec.&Hr.SecEdu. | | - | - | - | 141 | - | - | 1.5 | - |
| 3 | Bihar School Exam. Board | - <u>E</u> | | | | E | - | - | - | |
| 4 | Gujarat Hr. Sec. Edu. Board | 55929 | 55629 | 300 | 29528 | 29442 | 86 | 52.80 | 52.93 | 28.67 |
| 5 | Board of School Edu. Haryana | 352 | 91 | 261 | 146 | 35 | 111 | 41.48 | 38.46 | 42.53 |
| 6 | H.P. Board of School Edu. | 1288 | 943 | 345 | 653 | 510 | 143 | 50.70 | 54.08 | 41.45 |
| 7 | J&K Board of School Edu. | - | - | - | - | 6.50 | | - | - | - |
| 8 | Karnataka Sec.Edu. Board | 16355 | 16355 | .0 | 5936 | 5936 | 0 | 36.29 | 36.29 | - |
| 9 | Board of Sec.Exam., Kerala | 3997 | - | - | 593 | | - | 14.84 | - | |
| 10 | Board of Sec. Edu. (M.P.) | 60871 | 53006 | 7865 | 23907 | 21414 | 2493 | 39.27 | 40.40 | 31.70 |
| 11 | Mizoram Board of School Edu. | - | - | - | - | - | 1080 ° | - | - | - |
| 12 | Board of Sec. Edu. (Andhra Pr.) | - | | 1.40 | | 1.5 | - | - | - | - |
| 13 | Maharashtra State Board of | 71944 | 69732 | 2212 | 27592 | 27192 | 400 | 38.35 | 39.00 | 18.08 |
| -0 | Sec./Hr. Sec. Education. | | | | | | | | | |
| 14 | Board of Sec. Edu. Manipur | 6752 | 4977 | 1775 | 2125 | 1738 | 387 | 31.47 | 34.92 | 21.80 |
| 15 | Nagaland Board of Sec.& Hr. | 11020 | 4467 | 6553 | 5196 | 2500 | 2696 | 47.15 | 55.97 | 41.14 |
| | Secondary Education, Kohima | | | | | | | | | |
| 16 | Board of Sec. Edu.,Orissa | 40834 | 22504 | 18330 | 11933 | 7212 | 4721 | 29.22 | 32.05 | 25.76 |
| | Cuttack. | | | | | | | -\$ | | |
| 17 | Punjab Board of School Edu. | 44 | - | | - | | 120 | - | - | - |
| 18 | Board of Sec. Edu. Rajasthan. | 38364 | 23372 | 14992 | 10284 | 7818 | 2466 | 26.81 | 33.45 | 16.45 |
| 19 | Bd.of Hr. Sec.& Sec. Exams,TN | 2427 | 2427 | 0 | 1478 | 1478 | 0 | 60.90 | 60.90 | - |
| 20 | Tripura Board of Sec.Education | - | 164 | 1. Sec. 1 | 4 | - | - | - 23 | - | - |
| 21 | West Bengal Board of Sec.Edu | | | - | | - | - | • | - | - |
| 22 | Central Board of Sec.Edu. N.D. | 6830 | 6830 | 0 | 3510 | 3510 | 0 | 51.39 | 0 | |
| 23 | Council for Indian School Cert. | - | 1.91 | - | | | - | - | - | - |
| 24 | Meghalaya Bd. Of School Edu. | 17502 | 4411 | 13091 | 6116 | 2912 | 3204 | 34.94 | 66.02 | 24.47 |
| 25 | Madhyamik Shiksha Parishad. | 8213 | 5053 | | | | 387 | | | 12.25 |
| | Uttar Pradesh. | | | | | | | | | |
| | TOTAL: | 396479 | 287115 | 105367 | 141651 | 117919 | 23139 | 35.73 | 41.07 | 21.96 |

| | | NIE | A | | NI. | | | | uals) | |
|---------|---------------------------------|-----------|-----------------|----------------|-----------|--------------|----------------|-----------|---------------|---------------|
| Ň | Name of the Board | | Appear Girls | ed Total | | o. Pass | | | ass %a | - |
| 05 1 | 2 | Eoys 3 | 4 | 5 | Boys 6 | Girls | Total 8 | Boys 9 | Girls 10 | 10ta |
| 1 | Assam Hr.Sec.Edn.Council, | 110328 | 67702 | 178030 | 44504 | 25106 | 69610 | 40.34 | 37.08 | |
| | Guwahati. | T | | | | | | | | |
| 2 | Goa Board of Sec.&Hr.SecEdv. | 5285 | 4794 | 10079 | 2906 | 3119 | 6025 | 54.99 | 65.06 | 59.78 |
| 3 | Bihar School Exam. Board | - | - | 269244 | - | - | 258252 | | - | 95.92 |
| 4 | Gujarat Hr. Sec. Edu. Board | 137758 | 85448 | 223206 | 84022 | 66530 | 150552 | 67.05 | 77.86 | 67.45 |
| 5 | Board of School Edu. Harvana | 91171 | 36456 | 1276 27 | - | • | 34564 | - | - | 27 .08 |
| 6 | H.P. Board of School Edu. | 29147 | 13518 | 426 65 | 7878 | 555 9 | 13437 | 27.03 | 41.12 | 31.49 |
| 7 | J&K Board of School Edu. | 25747 | 25334 | 51081 | 6649 | 6192 | 12841 | 25.82 | 24.44 | 25.14 |
| 8 | Board of Sec.Exam.,Kerala | | - | • | • | - | - | - | - | - |
| 9 | Board of Sec. Edu. (M.P.) | 193922 | 65899 | 259821 | 98986 | 45953 | 144939 | 51.04 | 69.73 | 5 5.78 |
| 10 | Maharashtra State Board of | 412030 | 196697 | 608727 | 173957 | 114021 | 28 7978 | 42.22 | 57.97 | 47.31 |
| | Sec./Hr. Sec. Education. | | | | | | | | | |
| 11 | Board of Sec Edu. Manipur | | - | 16942 | - | - | 6784 | - | - | 40.04 |
| 12 | Nagaland Board of Sec.& Hr. | x | | - | - | - | - | - | | |
| | Secondary Education, Kohima | | | | | | | | | |
| 13 | Council of Hr. Sec. Edn. Orissa | - | - | 179488 | - | - | 61 885 | | - | 34.48 |
| | Bhubaneshwar. | | | | | | | | . 1 | - |
| 4 | Punjab Board of School Edu. | 130162 | 46806 | 176968 | 61644 | 20253 | 81897 | 47.36 | 43.27 | 46.28 |
| 5 | Board of Sec. Edu. Rajasthan. | 153209 | 40757 | 193966 | 60726 | 23324 | 84050 | 39.64 | 57.23 | 43.33 |
| 6 | Bd.of Hr.Sec.& Sec. Exams,TN | 139937 | 116348 | 256285 | 99367 | 94473 | 193840 | 71.01 | 81.20 | 75.63 |
| 7 | Tripura Board of Sec.Education | - | - | 12379 | - | - | 4261 | | 4.19 | 34.42 |
| 8 | West Bengal Council of Hr.Sec. | 195538 | 123409 | 318947 | 89004 | 47406 | 136410 | 45.52 | 38.41 | 42.77 |
| | Education. | | | | | | | | | |
| 9 | Central Board of Sec.Edu. N.D. | 93588 | 68425 | 162013 | 61803 | 51815 | 113618 | 66.04 | 75.73 | 70.13 |
| 0 | Council for Indian School Cert. | 6745 | 4141 | 10886 | 6288 | 3977 | 10265 | 93.22 | 96.04 | 94.30 |
| _ | Exam. New Delhi. | | | | | | | | | |
| | TOTAL: | 1724567 | 895734 | 3098354 | 797734 | 507728 | 1671208 | 46.26 | 56.6 8 | 53.94 |

Results of High School, Higher Secondary & Intermediate Post Secondary & 1994

| | | No. | Appear | be | N | o. Passe | bd | Pa | ss %a | ge |
|-------|---------------------------------|-----------------|-------------|----------------|---------|------------|---------|-------|---------|---------|
| S.No. | Name of the Board | Total | Regular | Private | Total | Regular | Private | Total | Regular | Privato |
| 1 | 2 | 3 | 4 | 5 | 6 | 7 | 8 | 9 | 10 | 11 |
| 1 | Assam Hr.Sec.Edn.Council, | 178030 | 103742 | 74288 | 69610 | 43418 | 26192 | 39.10 | 41.85 | 35.2 |
| | Guwahati. | | | | 1.50 | | | | | ÿ |
| 2 | Goa Board of Sec.&Hr.SecEdu. | 10079 | 9863 | 216 | 6025 | 5986 | 39 | 59.78 | 60.69 | 18.0 |
| 3 | Bihar School Exam. Board | 26 9 244 | - | 2 | 258252 | - | | 95.92 | - | |
| 4 | Gujarat Hr. Sec. Edu. Board | 223206 | 223206 | 0 | 150552 | 150552 | .0 | 67.45 | 67.45 | |
| 5 | Board of School Edu. Haryana | 127627 | | i.e. | 34564 | | - | 27.08 | | |
| 6 | H.P. Board of School Edu. | 42665 | 27638 | 15027 | 13437 | 7664 | 5773 | 31.49 | 27.73 | 38.4 |
| 7 | J&K Board of School Edu. | 51081 | 31050 | 20031 | 12841 | 7170 | 5671 | 25.14 | 23.09 | 28.3 |
| 8 | Board of Sec.Exam., Kerala | | | | | | | | | |
| 9 | Board of Sec. Edu. (M.P.) | 259821 | 227722 | 32099 | 144939 | 132365 | 12574 | 55.78 | 58.13 | 39. |
| 10 | | 608727 | | 17499 | | 282968 | | 47.31 | | |
| 10 | Sec./Hr. Sec. Education. | 000727 | J91220 | 17499 | 201910 | 202900 | 3010 | 47.51 | 47.00 | 20.0 |
| 11 | Board of Sec. Edu. Manipur | 16942 | 16942 | 0 | 6784 | 6784 | 0 | 40.04 | 40.04 | - |
| 12 | Nagaland Board of Sec.& Hr. | Not | t Applicabl | le | No | t Applicat | ble | | | |
| | Secondary Education, Kohima | | | | | | | | | |
| 13 | Council of Hr. Sec. Edn. Orissa | 179488 | | - 2 | 61885 | | - | 34.48 | - | |
| | Bhubaneshwar. | @ | | | | | | | | |
| 14 | Punjab Board of School Edu. | 176968 | 115867 | 61101 | 81897 | 58099 | 23798 | 46.28 | 50.14 | 38. |
| 15 | Board of Sec. Edu. Rajasthan. | 193966 | 125973 | 67993 | 84050 | 65633 | 18417 | 43.33 | 52.10 | 27. |
| 16 | Bd.of Hr.Sec.& Sec. Exams,TN | 256285 | 256285 | 0 | 193840 | 193840 | 0 | 75.63 | 75.63 | - |
| 17 | Tripura Board of Sec.Education | 12379 | | | | 4211 | 50 | 34.42 | 35.63 | 8. |
| 18 | West Bengal Council of Hr.Sec. | 318947 | 316191 | 2756 | | | | 42.77 | 42.81 | 38. |
| | Education. | | | | | | | | | |
| 19 | Central Board of Sec.Edu. N.D. | 162013 | 145627 | 163 86 | 113618 | 109857 | 3761 | 70.13 | 75.44 | 22. |
| 20 | Council for Indian School Cert. | 10886 | 10886 | 0 | 10265 | 10265 | 0 | 94.30 | 94.30 | |
| | Exam. New Delhi. | | | | | | | | | |
| | TOTAL: | 3098354 | 2214039 | 3079 56 | 1671208 | 1214174 | 102333 | 53.94 | 54.84 | 33. |

Results of High School, Higher Secondary & Intermediate/PUC Examinations, 1993 & 1994

| | AMINATION RESULTS OF B | | | | L DARY | | BLE - | 1 2 |
|-----------|--|---------|--------|----------------|-----------|-------|-------|-------|
| EX. ON'S | AMINATION 1993 (ANNUA Name of the Board | Total | | DIVISION | N | PERG | CENTA | GE |
| 0) | | Passed | I | | 111 | 1 | 11 | |
| 1 | 2 | 3 | 4 | 5 | 6 | 7 | 8 | 9 |
| 1 | Assam Hr.Sec.Edn.Council, | 69610 | - | - | - | | a - | - |
| | Guwahati. | | | | | | | |
| 2 | Goa Board of Sec.&Hr.SecEdu. | 6025 | 1216 | 3264 | 1545 | 20.18 | 54.17 | 25.64 |
| 3 | Bihar School Exam. Board | 258252 | | - | - | | ~ | - |
| 4 | Gujarat Hr. Sec. Edu. Board | 150552 | 26002 | 8 9 217 | 35333 | 17.27 | 59.28 | 23.47 |
| 5 | Board of School Edu. Haryana | 34564 | 2895 | 9938 | 21731 | 8.38 | 28.75 | 62.87 |
| 6 | H.P. Board of School Edu. | 13437 | 1281 | 2598 | 9558 | 9.53 | 19.33 | 71.13 |
| 7 | J&K Board of School Edu. | 12841 | 1773 | 4098 | 6970 | 13.81 | 31.91 | 54.28 |
| 8 | Board of Sec.Exam., Kerala | - | - | | - | - | - | |
| 9 | Board of Sec. Edu. (M.P.) | 144939 | 27106 | 85434 | 32399 | 18.70 | 58.94 | 22.35 |
| 10 | Maharashtra State Board of | 287978 | 68148 | 139458 | 80372 | 23.66 | 48.43 | 27.91 |
| | Sec./Hr. Sec. Education. | | | | | | | |
| 11 | Board of Sec. Edu. Manipur | 6784 | - | - | - | 2 | - | - |
| 12 | Nagaland Board of Sec.& Hr. | - 0 | - | - | 040 | | - | |
| | Secondary Education, Kohima | | | | | | | |
| 13 | Council of Hr. Sec. Edn. Orissa | 61885 | - | - | - | _ | - | - |
| | Bhubaneshwar. | | | | | | | |
| 14 | Punjab Board of School Edu. | 81897 | - | - | - | 1 | - | |
| | Board of Sec. Edu. Rajasthan. | 84050 | 6136 | 33387 | 44527 | 7.30 | 39.72 | 52.98 |
| | Bd.of Hr.Sec.& Sec. Exams,TN | 193840 | - | - | | | | |
| 17 | Tripura Board of Sec.Education | 4261 | | | | | | |
| | West Bengal Council of Hr.Sec. | 136410 | 11967 | 50365 | 74078 | 8.77 | 36.92 | 54.31 |
| | Education. | | | | | | 00.02 | 04.07 |
| | Central Board of Sec.Edu. N.D. | 113618 | | | | | | |
| <u>19</u> | | | | - | | | | |
| 20 | Council for Indian School Cert. | 10265 | - | | | | | - |
| | Exam. New Delhi. | 1674208 | 146524 | A17750 | 306543 | 9 77 | 26 | .34 |
| | TOTAL: | 1671208 | 146524 | 417759 | 306513 | 8.77 | 25. | |

Results of High School, Higher Secondary & Intermediate/RUC

| | 1 1 | N | | 1 | | (SUPPLE | | · · · · · · · · · · · · · · · · · · · | | |
|-------|---------------------------------|-----------|------------------|----------------|----------------|------------------|------------|---------------------------------------|-------------|-------|
| S.No. | Name of the Board | | Appeare Girls | od Total | | . Passe Girls | | | ss %a | |
| 1 | 2 | Boys 3 | 4 | 5 | Boys 6 | 7 | Total 8 | Boys 9 | Girls 10 | Total |
| 1 | Assam Hr.Sec.Edn.Council, | -0 | - | - | - | | - | | - | |
| | Guwahati. | | | | | | | | | |
| 2 | Goa Board of Sec.&Hr.SecEdu. | | - | 1784 | - | | 728 | | | 40.81 |
| 3 | Bihar School Exam. Board | | | - | - | - | - | | - | - |
| 4 | Gujarat Hr. Sec. Edu. Board | 27991 | 9791 | 37782 | 11100 | 4795 | 15895 | 39.66 | 48.97 | 42.07 |
| 5 | Board of School Edu. Haryana | 37176 | 15001 | 52177 | 7210 | 4837 | 12047 | 19.39 | 32.24 | 23.09 |
| 6 | H.P. Board of School Edu. | 5156 | 2916 | 8072 | 3 338 | 1828 | 5166 | 64.74 | 62.69 | 64.00 |
| 7 | J&K Board of School Edu. | 6851 | 6371 | 13222 | 2027 | 1823 | 3850 | 29.59 | 28.61 | 29.12 |
| 8 | Board of Sec.Exam., Kerala | - | | | | - | | - | - | |
| 9 | Board of Sec. Edu. (M.P.) | | - | - | - | - | - | - | - | - |
| 10 | Maharashtra State Board of | | - | | - | - | - | - | - | |
| | Sec./Hr. Sec. Education. | | | | | | | | | |
| 11 | Board of Sec. Edu. Manipur | - | - | | - | - | | - | | |
| 12 | Nagaland Board of Sec.& Hr. | | | - | - | - | 2 | - | - | - |
| | Secondary Education, Kohima | | | | | | | | | |
| 13 | Council of Hr. Sec. Edn. Orissa | - | - | 5 99 27 | - | - | 18922 | | - | 31.5 |
| | Bhubaneshwar. | | | | | | | | | |
| 14 | Punjab Board of School Edu. | 37106 | 10387 | 47493 | 193 9 7 | 4769 | 24166 | 52.27 | 45.91 | 50.88 |
| 15 | Board of Sec. Edu. Rajasthan. | 14282 | 4108 | 18390 | 6907 | 2320 | 9227 | 48.36 | 56.48 | 50.1 |
| 16 | Bd.of Hr.Sec.& Sec. Exams,TN | - | - | - | - | - | - | - | • | |
| 17 | Tripura Board of Sec.Education | - | - | | - | | 4 | - 20 | - | |
| 18 | West Bengal Council of Hr.Sec. | | - | - | - | - | - | | - | - |
| | Education. | | | | | | | | | |
| 19 | Central Board of Sec.Edu. N.D. | - | - | | ~ | - | - | ļ. | - | - |
| 20 | Council for Indian School Cert. | 154 | 30 | 184 | 114 | 22 | 136 | 74.03 | 73.33 | 73.9 |
| | Exam. New Delhi. | | | | | | | | ļ | |
| | TOTAL: | 128716 | 48604 | 239031 | 50093 | 20394 | 90137 | 38.92 | 41.96 | 37.7 |

| | EXAMINATION RESULTS | OF BOA | RDS - HI | GHER SE | CONDA | RY EXA | MINAT | ION - | TABL | - 17 |
|-------|---------------------------------|----------------|----------|---------|----------|---------|-------------|---------------|---------------|---------------|
| | | | | | YRY) (Re | | | n 8 4 | | |
| | | No. | Appear | ed | No | . Passe | d | Pa | iss %a | ge |
| S.No. | Name of the Board | Total | Regular | Private | Total | Regular | Private | Total | Regular | Private |
| 1 | 2 | 3 | 4 | 5 | 6 | 7 | 8 | 9 | 10 | 11 |
| 1 | Assam Hr.Sec.Edn.Council, | - | | - | | - | - | | (**) | - |
| | Guwahati. | | | | | | | | | |
| 2 | Goa Board of Sec.&Hr.SecEdu. | 1784 | | | 728 | - | | 40.81 | | • |
| 3 | Bihar School Exam. Board | | _ | - | - | - | | | • | - |
| 4 | Gujarat Hr. Sec. Edu. Board | 37782 | 0 | 37782 | 15895 | 0 | 15895 | 42.07 | 0.00 | 42.0 |
| 5 | Board of School Edu. Haryana | 52177 | 0 | 52177 | 12047 | 0 | 12047 | 23.09 | 0. 0 0 | 23.09 |
| 6 | H.P. Board of School Edu. | 8072 | 0 | 8072 | 5166 | 0 | 5166 | 64.0 0 | | 64 .00 |
| 7 | J&K Board of School Edu. | 13222 | 5529 | 7693 | 3850 | 2152 | 1698 | 29.12 | 38.92 | 22 .0 |
| 8 | Board of Sec.Exam., Kerala | - | - | - | | - | ł | | - | |
| 9 | Board of Sec. Edu. (M.P.) | | | - | - | - | in a la com | - | - | - |
| 10 | Maharashtra State Board of | - | | | | - | | - | | - |
| | Sec./Hr. Sec. Education. | | | | | | | | | |
| 11 | Board of Sec. Edu. Manipur | | - | | - | - | | | - | |
| 12 | Nagaland Board of Sec.& Hr. | | - | | | - | | | | |
| | Secondary Education, Kohima | | | | | | | | | |
| 13 | Council of Hr. Sec. Edn. Orlssa | 5 9 927 | - | - | 18922 | | - | 31.58 | | |
| | Bhubaneshwar. | | | | | | | | | |
| 14 | Punjab Board of School Edu. | 47493 | 0 | 47493 | 24166 | 0 | 24166 | 50.88 | 0 | 50.8 |
| 15 | Board of Sec. Edu. Rajasthan. | 1 839 0 | 11711 | 6679 | 9227 | 6319 | 2908 | 50.17 | 53.96 | 43.54 |
| 16 | Bd.of Hr.Sec.& Sec. Exams,TN | - | - | - | 4 | - | - | - | - | 0.4 |
| 17 | Tripura Board of Sec.Education | - | | - | 2 | 2 | - | | - | _ |
| 18 | | - 1 | - | | - | _ | - | - | - | - |
| | Education. | | | | | | | | | |
| 19 | Central Board of Sec.Edu. N.D. | - | | - | - | - | - | - | _ | - |
| 20 | Council for Indian School Cert. | 188 | 188 | 0 | 136 | 136 | 0 | 72.34 | 72.34 | • |
| | Exam, New Delhi. | | | | | | | | | |
| | TOTAL: | 239035 | 17428 | 159895 | 90137 | 8607 | 61880 | 37.71 | 49.39 | 38.7 |

And the state of the second

Ļ

Results of High School, Higher Secondary & Intermediate/PUC Examinations, 1993 & 1994

| | | (ANNU | | | IENTA | RY) (SC | HEDUL | ED CAS | TES) | |
|------------|---------------------------------|--------|-------|--------|--------|---------|-------|--------|-------|-------|
| Ň | Name of the Board | | Appea | | | . Pass | | | ss %a | |
| () 1 | | Boys | Girls | | Boys | Girls | Total | Boys | | Total |
| | 2 | 3 | 4 | 5 | 6 | 7 | 8 | 9 | 10 | 11 |
| 1 | Assam Hr.Sec.Edn.Council, | - | - | | - | | | | | |
| | Guwahati. | | | | | | | | | |
| 2 | Goa Board of Sec.&Hr.SecEdu. | 104 | 50 | 154 | 52 | 26 | 78 | 50.00 | 52.00 | 50.65 |
| 3 | Bihar School Exam. Board | - | - | - | - | - | - | - | - | 4 |
| 4 | Gujarat Hr. Sec. Edu. Board | - | _ | - | .2. | - | - | _ | | - |
| 5 | Board of School Edu. Haryana | 16581 | 2949 | 19530 | 2611 | 747 | 3358 | 15.75 | 25.33 | 17.19 |
| 6 | H.P. Board of School Edu. | 2829 | 1304 | 4133 | 968 | 379 | 1347 | 34.22 | 29.06 | 32.5 |
| 7 | J&K Board of School Edu. | | | | | | | - | | |
| - <u>-</u> | Board of Sec.Exam., Kerala | _ | | | _ | - | | _ | | |
| - <u>-</u> | Board of Sec. Edu. (M.P.) | 23537 | 3946 | 27483 | | 2496 | 13009 | | 63.25 | 47.3 |
| 10 | Maharashtra State Board of | | | ···· | | | | | | |
| 10 | Sec./Hr. Sec. Education. | 64262 | 26254 | 90516 | 20717 | 10195 | 30912 | 32.24 | 38.83 | 34.1 |
| | | | | | | | | | | |
| 11 | Board of Sec. Edu. Manipur | - | | | | | | | * | |
| 12 | Nagaland Board of Sec.& Hr. | | - | - | | 0.00 | • | | | |
| | Secondary Education, Kohima | | | | | | | | | |
| 13 | Council of Hr. Sec. Edn. Orissa | - | - | - | - | - | | | | - |
| | Bhubaneshwar. | | | | | | | | | |
| 14 | Punjab Board of School Edu. | 32944 | 9157 | 42101 | 11769 | 2651 | 14420 | 35.72 | 28.95 | 34.2 |
| 15 | Board of Sec. Edu. Rajasthan. | 22572 | 1617 | 24189 | 8129 | 688 | 8817 | 36.01 | 42.55 | 36.4 |
| 16 | Bd.of Hr.Sec.& Sec. Exams,TN | 22346 | 14481 | 36827 | 13101 | 10006 | 23107 | 58.63 | 69.10 | 62.7 |
| 17 | Tripura Board of Sec.Education | - | - | - | 104-00 | 1.4 | | | - | - |
| 18 | West Bengal Council of Hr.Sec. | - | | | - | - | | e 9 | | - |
| | Education. | | | | | | | | | |
| 19 | Central Board of Sec.Edu. N.D. | 6136 | 3335 | 9471 | 2846 | 2011 | 4857 | 46.38 | 60.30 | 51.2 |
| 20 | Council for Indian School Cert. | - | | - | - | | 20 | - | - | |
| | Exam. New Delhi. | | | _ | | | | | | |
| | TOTAL: | 191311 | 63093 | 254404 | 70706 | 29199 | 99905 | 36.96 | 46.28 | 39.2 |

ł

| | | | | | | | heduled | | | |
|-------|---------------------------------|--------|---------------|---------|-------|--------------|---------|--------------|---------|---------|
| | | No. | Appea | red | No |). Pass | ed | Pa | ss %a | ge |
| S.No. | Name of the Board | Total | Regular | Private | Total | Regular | Private | Total | Regular | Private |
| 1 | 2 | 3 | 4 | 5 | 8 | 7 | 8 | 9 | 10 | 11 |
| 1 | Assam Hr.Sec.Edn.Council, | | - | - | | | 1.4.1 | | | • |
| | Guwahati. | | | | | | | | | |
| 2 | Goa Board of Sec.&Hr.SecEdu. | 154 | 142 | 12 | 78 | 78 | 0 | 50.65 | 54.93 | 0.0 |
| - 3 | Bihar School Exam. Board | - | - | - | - | - | - | - | 4 | - |
| 4 | Gujarat Hr. Sec. Edu. Board | - | - | - | - | - | | | - ' | |
| 5 | Board of School Edu. Haryana | 19530 | 9 8 93 | 9637 | 3358 | 1458 | 1900 | 0.0 0 | 14.74 | 19.7 |
| 6 | H.P. Board of School Edu. | 4133 | 2571 | 1562 | 1347 | 918 | 429 | 32.59 | 35.71 | 27.4 |
| 7 | J&K Board of School Edu. | - | | - | - | | 14.01 | - | | 14 |
| 8 | Board of Sec.Exam., Kerala | - | - | - | - | | - | | - | |
| 9 | Board of Sec. Edu. (M.P.) | 27483 | 23465 | 4018 | 13009 | 11650 | 1359 | 47.33 | 49.65 | 33.8 |
| 10 | Maharashtra State Board of | 90516 | | 3236 | | 30189 | 723 | 34.15 | 34.59 | 22.3 |
| | Sec./Hr. Sec. Education. | | | | | | | | | |
| 11 | Board of Sec. Edu. Manipur | | - | - | - | - | - | - | - | |
| 12 | Nagaland Board of Sec.& Hr. | - | | | - | - | - | | | |
| | Secondary Education, Kohima | | | | | | | | | |
| 13 | Council of Hr. Sec. Edn. Orissa | | - | 141 | | | 1220 | 4 | - | |
| | Bhubaneshwar. | | | | | | | | | |
| 14 | Punjab Board of School Edu. | 42101 | 21704 | 20397 | 14420 | 7892 | 6528 | 34.25 | 36.36 | 32.0 |
| 15 | Board of Sec. Edu. Rajasthan. | 24189 | 15068 | 9121 | 8817 | 6 558 | 2259 | 36.45 | 43.52 | 24.7 |
| 16 | Bd.of Hr.Sec.& Sec. Exams,TN | 36827 | _ | - | 23107 | | 1.40 | 62.74 | - | 040 |
| 17 | Tripura Board of Sec.Education | | | | _ | | - | | | |
| 18 | West Bengal Council of Hr.Sec. | | | - | _ | - | | 8 | | |
| | Education. | | | | | | | | | |
| 19 | Central Board of Sec.Edu. N.D. | 9471 | 9471 | 0 | 4857 | 4857 | 0 | 51.28 | | 12 |
| 20 | Council for Indian School Cert. | | | | | - | | - | | |
| 20 | Exam, New Delhi. | | | | | | | | | |
| | TOTAL: | 254404 | 169594 | 47983 | 99905 | 63600 | 13198 | 39.27 | 37.5 | 27.5 |

ē

Results of High School, Higher Secondary & Intermediate/PUC Examinations, 1993 & 1994

| | | (Annual | & Supj | olementa | ary) | | (SCH | EDULEI | D TRIB | ES) |
|----|---------------------------------|---------|--------|----------|-------|------------------|----------|--------|---------------|-------|
| Ň | Name of the Board | No. | Appea | | | o. Pass | ed | Pa | ss %a | |
| Ś | | Boys | | Total | | Girls | Total | Boys | Girls | |
| 1 | 2 | 3 | 4 | 5 | 6 | 7 | 8 | 9 | 10 | 11 |
| 1 | Assam Hr.Sec.Edn.Council, | - | | | - | | | | | - |
| | Guwahati. | | | | | | | | | |
| 2 | Goa Board of Sec.&Hr.SecEdu. | | ~ | - | | - - - | - | | -1 | 4 |
| 3 | Bihar School Exam. Board | - | - | - | - | - | - | | - | |
| 4 | Gujarat Hr. Sec. Edu. Board | | - | <u> </u> | - | - | - | | | - |
| 5 | Board of School Edu. Haryana | 139 | 23 | 162 | 32 | 8 | 40 | 23.02 | 34.78 | 24.69 |
| 6 | H.P. Board of School Edu. | 750 | 286 | 1036 | 198 | 88 | 286 | 26.40 | 30.77 | 27.61 |
| 7 | J&K Board of School Edu. | - | - | - | - | - | - | - | - | |
| 8 | Board of Sec.Exam., Kerala | 4.4.1 | - | 14 | | - | - | - | - | - |
| 9 | Board of Sec. Edu. (M.P.) | 17882 | 3321 | 21203 | 9231 | 2051 | 11282 | 51.62 | 61.76 | 53.21 |
| 10 | Maharashtra State Board of | 18632 | 6824 | 25456 | 5705 | 2505 | 8210 | 30.62 | 3 6.71 | 32.25 |
| | Sec./Hr. Sec. Education. | | | | | | | | | |
| 11 | Board of Sec. Edu. Manipur | - | - | - | | - | | - | - | - |
| 12 | Nagaland Board of Sec.& Hr. | - | - | - | - | - | ۰. | - | - | • |
| | Secondary Education, Kohima | | | 1 | | | | | | |
| 13 | Council of Hr. Sec. Edn. Orissa | | - | | | | | - | - | |
| | Bhubaneshwar. | | | | | | | | | |
| 14 | Punjab Board of School Edu. | - | - | - | | - | <u>_</u> | | - | - |
| 15 | Board of Sec. Edu. Rajasthan. | 16161 | 703 | 16864 | 5420 | 286 | 5706 | 33.54 | 40.6 8 | 33.8 |
| 16 | Bd.of Hr.Sec.& Sec. Exams,TN | 708 | 436 | 1144 | 435 | 323 | 758 | 61.44 | 74.0 8 | 66.2 |
| 17 | Tripura Board of Sec.Education | - | - | - | | -21 | - | | 0-0 | - |
| 18 | West Bengal Council of Hr.Sec. | - | - | r.; | - | (a) | 1.4 | | | i, êt |
| | Education. | | | | | | | | | |
| 19 | Central Board of Sec.Edu. N.D. | 2464 | 956 | 3420 | 1151 | 456 | 1607 | 46.71 | 47.70 | 46.9 |
| 20 | Council for Indian School Cert. | - | | | | - | - | - | - | - |
| | Exam. New Delhi. | | | | | | | | | |
| | TOTAL: | 56736 | 12549 | 69285 | 22172 | 5717 | 27889 | 39.08 | 45.56 | 40.2 |

| | 1 | (Regula | ar & Pri | vate) | | (SCHE | DULED | TRIBE | ES) | |
|-------|---------------------------------|---------|---------------|-----------|--------------|---------|---------|-------|---------|---------|
| | | | Appea | | | . Passe | | | iss %a | ge |
| S.No. | Name of the Board | Total | Regular | u Private | Total | Regular | Private | Total | Regular | Private |
| 1 | 2 | 3 | 4 | 5 | 6 | 7 | 8 | 9 | 10 | 11 |
| 1 | Assam Hr.Sec.Edn.Council, | - | - | | - | | - | - | - | - |
| | Guwahati. | | | | | | | | | |
| 2 | Goa Board of Sec.&Hr.SecEdu. | 14 | - | | | - | | | - | - |
| 3 | Bihar School Exam. Board | - | | | - " | - | - | | - | - |
| 4 | Gujarat Hr. Sec. Edu. Board | 87 | - | - | - | - | - | | - | - |
| 5 | Board of School Edu. Haryana | 162 | 14 | 148 | 40 | 1 | 39 | 24.69 | 7.14 | 26.35 |
| 6 | H.P. Board of School Edu. | 1036 | 705 | 331 | 286 | 161 | 125 | 27.61 | 22.84 | 37.76 |
| 7 | J&K Board of School Edu. | - | | - | | - | | - | | |
| 8 | Board of Sec.Exam., Kerala | - | | | _ | - | | - | | |
| 9 | Board of Sec. Edu. (M.P.) | 21263 | 17704 | 3559 | 11282 | 10072 | 1210 | 53.06 | 56.89 | 34.00 |
| 10 | Maharashtra State Board of | 25456 | 24500 | 956 | 8210 | 8011 | 199 | 32.25 | 32.70 | 20.82 |
| | Sec./Hr. Sec. Education. | | | | | | | 02.20 | 02.10 | |
| 11 | Board of Sec. Edu. Manipur | - | - | - | - | - | - | - | - | |
| 12 | Nagaland Board of Sec.& Hr. | - | - | - | - | _ | 1 | - | - | - |
| | Secondary Education, Kohima | | | | | | | | | |
| 13 | Council of Hr. Sec. Edn. Orissa | | - | 620 | | - | - | - | | |
| | Bhubaneshwar. | | | | | | | 9 | | |
| 14 | Punjab Board of School Edu. | - | - | - | - | - | | - | - | - |
| 15 | Board of Sec. Edu. Rajasthan. | 16864 | 10546 | 6318 | 570 6 | 4291 | 1415 | 33.84 | 40.69 | 22.40 |
| 18 | Bd.of Hr.Sec.& Sec. Exams,TN | 1144 | 1144 | 0 | 758 | 758 | o | 66.26 | 66.26 | - |
| 17 | Tripura Board of Sec.Education | - | 121 | 1. | - | - | 2 | - | | |
| 18 | West Bengal Council of Hr.Sec. | - | - | - | - | - | - | | - | |
| | Education. | | | | | | | | | |
| 19 | Central Board of Sec.Edu. N.D. | 3420 | 3420 | 0 | 160 7 | 1607 | 0 | 46.99 | 46.99 | |
| 20 | Council for Indian School Cert. | | 0.00 | | - | - | - | - | _ | |
| | Exam. New Delhi. | | | | | | | - | | |
| | TOTAL: | 69432 | 58 033 | 11312 | 27889 | 24901 | 2988 | 40.17 | 42.91 | 26.4 |

TABLE - 19

EXAMINATION RESULTS OF BOARDS OF INTERMEDIATE/PRE-UNIVERSITY EXAMINATION

-1993 (ANNUAL)

| S.No. | Name of the Board | No. | Appear | ed | No | . Passe | d | Pa | ass %a | age |
|-------|-------------------------------|---|--------|---------|--------|---------|--------|-------|----------------|-------|
| Ś | | Boys | Girls | Total | Boys | Girls | Total | Boys | Girls | Total |
| 1 | 2 | 3 | 4 | 5 | 6 | 7 | 8 | 9 | 10 | 11 |
| 1 | Board of Intermediate Edn., | 256827 | 116934 | 373761 | 59721 | 37086 | 96807 | 23.25 | 31.72 | 25.90 |
| | Andhra Pradesh | | | | | | | | | |
| 2 | Board of Pre-University Edn., | - 10 - 10 - 10 - 10 - 10 - 10 - 10 - 10 | - | 358225 | - | - Gal | 139110 | - | - | 38.83 |
| | Karnataka | | | | | | | | | |
| 3 | NEHU Controller of Exams, | 8996 | 6814 | 15810 | 4595 | 3623 | 8218 | 51.08 | 5 3 .17 | 51.98 |
| | Meghalaya | | | | | | | | | |
| 4 | Madhyamik Shiksha | 685210 | 228783 | 913993 | 211826 | 141176 | 353002 | 30.91 | 61.71 | 38.62 |
| | Parishad, Uttar Pradesh. | | | | | | | | | |
| | TOTAL: | 951033 | 352531 | 1661789 | 276142 | 181885 | 597137 | 29.04 | 51.59 | 35.93 |

Results of High School, Higher Secondary & Intermediate/PUC Examinations, 1993 & 1994

1

| | | No. | Appear | ed | No | Passe | d | Pa | ass %a | ne |
|-------|-------------------------------|-----------------|---------|---------|----------------|---------|---------|-------|---------|---------|
| S.No. | Name of the Board | Total | Regular | Private | Total | Regular | Private | Total | Regular | Private |
| 1 | 2 | 3 | 4 | 5 | 6 | 7 | 8 | 9 | 10 | 11 |
| 1 | Board of Intermediate Edn., | 3 73 761 | 220333 | 153428 | 96807 | 74036 | 22771 | 25.90 | 33.60 | 14.84 |
| | Andhra Pradesh | | | | | | | | | |
| 2 | Board of Pre-University Edn., | 358225 | | - | 139110 | - | | 38.83 | | |
| | Karnataka | | | | | | | | | |
| 3 | Board of Secondary, | - | | - | - | - | | . + | | - |
| | Education Madhya Pradesh. | | | | | | | | | |
| 4 | NEHU Controller of Exams, | 15810 | 14050 | 1760 | 8218 | 7197 | 1021 | 51.98 | 51.22 | 58.0 |
| Č. | Meghalaya | | | | | | | | | |
| 5 | Madhyamik Shiksha | 913993 | 715533 | 198460 | 353002 | 294938 | 58064 | 38.62 | 41.22 | 29.2 |
| | Parishad, Uttar Pradesh. | | | | | | | | | |
| | TOTAL: | 1661789 | 949916 | 353648 | 597 137 | 376171 | 81856 | 35.93 | 39.60 | 23.1 |

TABLE - 21

EXAMINATION RESULTS OF BOARDS OF INTERMEDIATE/PRE-UNIVERSITY

EXAMINATION - 1993 (ANNUAL) - DIVISION-WISE

| | Name of the Board | Total | | DIVISIO | N | Pe | rcenta | ge |
|---|-------------------------------|---------|---|---------|-----|----|--------|----|
| | | Passed | 1 | 11 | 111 | 1 | 11 | - |
| 1 | 2 | 3 | 4 | 5 | 6 | 7 | 8 | 9 |
| 1 | Board of Intermediate Edn., | 373761 | - | - | - | - | - | - |
| | Andhra Pradesh | | * | 2 | | | | |
| 2 | Board of Pre-University Edn., | 358225 | - | - | - | - | - | - |
| | Karnataka | | | | | | | |
| 3 | NEHU Controller of Exams, | 15810 | - | - | - | - | | - |
| | Meghalaya | | | | | | | |
| 4 | Madhyamik Shiksha | 913993 | - | - | - | | -14 | |
| | Parishad, Uttar Pradesh. | | | | | | | |
| | TOTAL: | 1661789 | - | - | - | - | - | - |

TABLE - 22

EXAMINATION RESULTS OF BOARDS OF INTERMEDIATE/PRE-UNIVERSITY EXAMINATION - 1993 (SUPPLEMENTARY)

| S.No. | Name of the Board | No. | Appear | eđ 🛛 | No. | Passe | d | Pa | ass %a | ige |
|-------|-------------------------------|--------|--------|-----------------|-------|-------|-------|---------|--------|------|
| ŝ | Name of the Board | Boys | Girls | Total | Boys | Girls | Total | Boys | Girls | Tota |
| 1 | 2 | 3 | 4 | 5 | 6 | 7 | 8 | 9 | 10 | 11 |
| 1 | Board of Intermediate Edn., | 123936 | 48935 | 172871 | 11898 | 6314 | 18212 | 9.60 | 12.90 | 10.5 |
| | Andhra Pradesh | | | | | 2 | | | | |
| 2 | Board of Pre-University Edn., | - | - | 1 524 63 | | - | 29539 | - | - | 19.3 |
| | Karnataka | | | | | | | | | |
| 3 | NEHU Controller of Exams, | - | - | - | - | | | - | | |
| | Meghalaya @ | | | | | | | | | |
| 4 | Madhyamik Shiksha | - | - | - | - | | - | | - | 4 |
| | Parishad, Uttar Pradesh. @ | | | | | | | | | |
| | TOTAL: | 123936 | 48935 | 325334 | 11898 | 6314 | 47751 | 9.60 | 12.90 | 14.6 |
| | No provision for Suppleme | | d, | | | | | <u></u> | LI | |
| | | | | | | | | | | |

| S.No. | Name of the Board | No. | Appear | ed | No | Passe | d | Pa | ass %/ | age |
|----------|--|--------|--------|--------|-------|-------|-------|-------|--------|-------|
| V | Name of the Board | Boys | Girls | Total | Boys | Girls | Total | Boys | Girls | Tota |
| 1 | 2 | 3 | 4 | 5 | 6 | 7 | 8 | 9 | 10 | 11 |
| 1 | Board of Intermediate Edn., | 63435 | 22356 | 85791 | 6087 | 2971 | 9058 | 9.60 | 13.29 | 10.5 |
| | Andhra Pradesh | @ | | | | | | | | |
| 2 | Board of Pre-University Edn., Karnataka | | - | - | - | - | - | - | - | |
| 3 | Board of Secondary | | _ | - | _ | | | | | |
| | Education Madhya Pradesh. | | | | | | | | 2 | |
| 4 | NEHU Controller of Exams, | 76 | 16 | 92 | 36 | 9 | 45 | 47 37 | 56.25 | 48.9 |
| | Meghalaya | | | | | | | | 00.20 | |
| 5 | Madhyamik Shiksha | 72306 | 10888 | 83194 | 20229 | 5550 | 25779 | 27.98 | 50.97 | 30.99 |
| | Parishad, Uttar Pradesh. | | | | | | | | | |
| | TOTAL: | 135817 | 33260 | 169077 | 26352 | 8530 | 34882 | 19.40 | 25.65 | 20.6 |
| | | | | | | | | | | |
| | | | | | | | | | | |
| | 6 | | | | | | | | | |
| | | | | | | | | | | |
| | | | | | | | | | | |
| | | | | | | | | | | |
| | | | | | | | | | | |
| | | | | | | | | | | |
| | | | | | | | | | | |
| | | | | | | | | | | |
| | | | | | | | | | | |

| | | No. | Appear | ed | No. | Passe | d | Pa | ISS % | age |
|----------|-------------------------------|--------|---------|---------|---------|------------|---------|-------|---------|---------|
| 500 | Name of the Board | Total | Regular | Private | Total | Regular | Private | Total | Regular | Private |
| 1 | 2 | 3 | 4 | 5 | 6 | 7 | 8 | 9 | 10 | 11 |
| 1 | Board of Intermediate Edn., | 85791 | 28983 | 56808 | 9058 | 4188 | 4870 | 10.56 | 14.45 | 8.5 |
| | Andhra Pradesh | | | | | | | | | |
| 2 | Board of Pre-University Edn., | | - | - | | - | | 4 | - | |
| <u> </u> | Karnataka | | | | | | | | | |
| 3 | NEHU Controller of Exams, | 92 | 91 | 1 | 45 | 4 4 | 1 | 48.91 | 48.35 | 100.00 |
| | Meghalaya | | | | | | | | | |
| | Madhyamik Shiksha | 83194 | 70297 | 12897 | 25779 | 21859 | 3920 | 30.99 | 31.10 | 30.39 |
| | Parishad, Uttar Pradesh. | | | | | | | | | |
| | TOTAL | 169077 | 99371 | 69706 | 34882 | 26091 | 8791 | 20.63 | 26.26 | 12.6 |
| | TOTAL: | | i, | | <u></u> | - | | | | |
| | IUTAL: | | ř. | | | - | | | | |
| | IUTAL: | | ř | | | - | | | | |
| | IUTAL: | | r | | | - | | | | |
| | IUTAL: | | f | | | | | | | |
| | <i>IUTAL:</i> | | f | | | | | | | |
| | <i>IUTAL:</i> | | F. | | | | | | | |
| | <i>IUTAL:</i> | | ŕ | 1 | | | | | | |
| | IUTAL: | | f. | | | E | | | | |
| | IUTAL | | f. | | | | | | | |
| | IUTAL: | | F. | | | | | | | |
| | IUTAL | | f | | | | | | | |
| | IUTAL: | | F T | | | | | | | |

Results of High School, Higher Secondary & Intermediate/FCF

| XA | MINATION RESULTS OF I | BOARDS | OF INT | ERMEDI | ATE/PRE | | ERSIT | L Y | TABL | <u>E - 25</u> |
|-------|---|----------------------------------|--------|------------|----------|--|--------|-----------------------------|--------|---------------|
| XAN | MINATION - 1993 (ANN | UAL) (S | CHEDU | ED TRIB | ES) | () () () () () () () () () () () () () (| | | | |
| S.No. | Name of the Board | No. Appeared Boys Cirls Total | | | | Passe | | Pass %age Boys Girls Tot | | |
| 1 | | | | | Boys | Girls | | | | |
| | 2 | 3 | 4 | 5 | 6 | 7 | 8 | 9 | 10 | 11 |
| 1 | Board of Intermediate Edn., | 13914 | 2520 | 16434 | 1445 | 336 | 1781 | 10.39 | 13.33 | 10.8 |
| ··· | Andhra Pradesh | @ | | | | | | | | |
| 2 | Board of Pre-University Edn., | | - | | | - | - | | - | - |
| | Karnataka | | | | | | | | | |
| 3 | NEHU Controller of Exams, | 7714 | 5921 | 13635 | 3869 | 3132 | 7001 | 50.16 | 52.90 | 51.3 |
| | Meghalaya | | | | | | | ļ | | |
| 4 | Madhyamik Shiksha | 2517 | 599 | 3116 | 803 | 334 | 1137 | 31.90 | 55.76 | 36.4 |
| | Parishad, Uttar Pradesh. | | | | | | | | | |
| | TOTAL: | 24145 | 9040 | 33185 | 6117 | 3802 | 9919 | 25.33 | 42.06 | 29.8 |
| | cludes 5861 (4959 boys an andidates of Supplementa | | | ared and 4 | 496 (357 | boys a | and 89 | girls) p | bassed |) |
| | | | | ared and 4 | 496 (357 | boys a | and 89 | girls) ç | passec | |
| | | | | ared and 4 | 496 (357 | boys a | and 89 | girls) p | Dassec | |
| | | | | ared and 4 | 496 (357 | ' boys a | and 89 | girls) p | Dassec | |

| | - | d | Pass %age | | | | | | | | |
|-------|---|------------------|-----------|-------|-------|---------|---------|----------------|-------|--------------|--|
| S.No. | Name of the Board | ame of the Board | | | Total | Regular | Private | 1 1 1 | | | |
| 1 | 2 | 3 | 4 | 5 | 6 | 7 | 8 | 9 | 10 | 11 | |
| 1 | Board of Intermediate Edn., | 16434 | 5773 | 10661 | 1781 | 860 | 921 | 10. 84 | 14.90 | 8 .64 | |
| | Andhra Pradesh | x | | | X | | | | | | |
| 2 | Board of Pre-University Edn., Karnataka | - | | - | • | - | | - | - | - | |
| 3 | NEHU Controller of Exams, | 13635 | 12129 | 1506 | 7001 | 6094 | 907 | 51.35 | 50.24 | 60.23 | |
| | Meghalaya | | | | | | | | | ····· | |
| 4 | Madhyamik Shiksha | 3116 | 2273 | 843 | 1137 | 897 | 240 | 3 6.4 9 | 39.46 | 28.4 | |
| | Parishad, Uttar Pradesh. | | | | | | | | | | |
| | TOTAL: | 33185 | 20175 | 13010 | 9919 | 7851 | 2068 | 29.89 | 38.91 | 15.90 | |
| X | TOTAL: Break-up of 5861 appear not available. | | | | ł | | | | | | |

| <u>e</u> | Name of the Board | No | . Appear | red | N | o. Passe | d | Pa | ss %ag | ge |
|----------|---------------------------------------|----------|----------|---------|---------|-----------------|---------|-------|---------------|----------|
| S.No. | Name of the board | Boys | Girls | Total | Boys | Girls | Total | Boys | Girls | Tot |
| 1 | 2 | 3 | 4 | 5 | 6 | 7 | 8 | 9 | 10 | 11 |
| 1 | Boards of Sec. Edu. Assam | 163639 | 135064 | 298703 | 58019 | 34398 | 92417 | 35.46 | 25.47 | 30. |
| 2 | Goa Board of Sec.&Hr.SecEdu. | 10953 | 9730 | 20683 | 6890 | 5955 | 12845 | 62.91 | 61.20 | 62. |
| 3 | Bihar School Exam. Board | 503741 | 215888 | 719629 | 366339 | 197259 | 563598 | 72.72 | 91.37 | 78 |
| 4 | Gujarat Hr. Sec. Edu. Board | 223597 | 147925 | 371522 | 92473 | 67488 | 159961 | 41.36 | 45.62 | 43 |
| 5 | Board of School Edu, Haryana | 136180 | 67614 | 203794 | 36003 | 22623 | 58626 | 26.44 | 33.46 | 28 |
| 6 | H.P. Board of School Edu. | 40979 | 29369 | 70348 | 17287 | 11942 | 29229 | 42.19 | 40.66 | 41 |
| 7 | J&K Board of School Edu. | 53416 | 25466 | 78882 | 13306 | 5953 | 19259 | 24.91 | 23.38 | 24 |
| 8 | Karnataka Sec.Edu. Board | 318100 | 187732 | 505832 | 159368 | 104133 | 263501 | 50.10 | 55.47 | 52 |
| 9 | Board of Sec.Exam., Kerala # | 285960 | 231188 | 517148 | 152649 | 130 3 67 | 283016 | 53.38 | 56.39 | 54 |
| 10 | Board of Sec. Edu. (M.P.) | 397645 | 135164 | 532809 | 135848 | 55494 | 191342 | 34.16 | 41.06 | 35 |
| 11 | Mizoram Board of School Edu. | 4955 | 5242 | 10197 | 1569 | 1349 | 2918 | 31.66 | 25.73 | 28 |
| 12 | Board of Sec. Edu. (Andhra Pr.) | 533069 | 250634 | 783703 | 201293 | 109456 | 310749 | 37.76 | 43.67 | 39 |
| 13 | Maharashtra State Board of | 774617 | 414565 | 1189182 | 338392 | 211276 | 549668 | 43.69 | 50.96 | 46 |
| | Sec./Hr. Sec. Education. | | | | | | | | | |
| 14 | Board of Sec. Edu. Manipur | 18015 | 17511 | 35526 | 4848 | 3189 | 8037 | 26.91 | 18.21 | 22 |
| 15 | Nagaland Board of Sec.& Hr. | 6673 | 4837 | 11510 | 3182 | 2766 | 5948 | 47.68 | 57.1 8 | |
| | Secondary Education, Kohima | | | | | | | | | |
| 16 | Board of Sec. Edu.,Orissa | 190108 | 104268 | 294376 | 90649 | 50439 | 141088 | 47.68 | 48.37 | 47 |
| | Cuttack. | | | | | | | | | |
| 17 | Punjab Board of School Edu. | 214470 | 84783 | 299253 | 151568 | 52946 | 204514 | 70.67 | 62.45 | 68 |
| 18 | Board of Sec. Edu. Rajasthan. | 288066 | | 376059 | | 44245 | 171122 | 44.04 | 50.28 | 45 |
| 19 | Bd.of Hr. Sec.& Sec. Exams, TN | | | 446670 | | | 269808 | - | | 60 |
| 20 | Tripura Board of Sec.Education | | - | 34995 | | | 8557 | - | | 24 |
| 21 | West Bengal Board of Sec.Edu | - | - | 393952 | | | 203012 | | | 51 |
| 17 | Central Board of Sec.Edu. N.D. | 150593 | | 256361 | 102321 | 72673 | 174994 | | 68.71 | 68 |
| 23 | Council for Indian School Cert. | 22204 | 15965 | 38169 | | 15076 | 35622 | 92.53 | | 93 |
| 24 | Meghalaya Bd. Of School Edu. | 10798 | | 21188 | | | 6596 | | 29.43 | 3. |
| . * | Madhyamik Shiksha Parishad. | <u> </u> | | | | | | | | — |
| A.4 | 1 1 1 1 1 1 1 1 1 1 1 1 1 1 1 1 1 1 1 | 1293080 | 386834 | 1679914 | 428206 | 212200 | 040412 | 55.12 | 04.00 | |
| | Utter Pradesh. TOTAL: | 5640858 | 2673930 | 9190405 | 2511171 | 1414291 | 4406839 | 44.52 | 52.89 | 47 |
| | | | | | | L | l | L | L | I |

5

Results of High School, Higher Secondary & Intermediate/PUC Examinations, 1993 & 1994

1. 1.

| | | No | Appear | red | N | o. Passe | (Regular d | | vate) ss %ag | ge |
|-------|---------------------------------|---------|---------|---------------------------------------|---------|-----------------|---------------|---------------|-----------------|---------|
| S.No. | Name of the Board | Total | Regular | Private | Total | Regular | Private | Total | Regular | Privato |
| 1 | 2 | 3 | 4 | 5 | 6 | 7 | 8 | 9 | 10 | 11 |
| 1 | Boards of Sec. Edu. Assam | 298703 | 124678 | 174025 | 92417 | 55996 | 36421 | 30. 94 | 44.91 | 20.9 |
| 2 | Goa Board of Sec.&Hr.SecEdu. | 20683 | 20522 | 161 | 12845 | 12828 | 17 | 62.10 | 62.51 | 10. |
| 3 | Bihar School Exam. Board | 719629 | - | - | 563598 | - | | 78.32 | | - |
| 4 | Gujarat Hr. Sec. Edu. Board | 371522 | 370439 | 1083 | 159961 | 15 97 98 | 163 | 43.06 | 43.14 | 15. |
| 5 | Board of School Edu. Haryana | 203794 | 155282 | 48512 | 58626 | 50840 | 7786 | 28.7 7 | 32.74 | 16. |
| 6 | H.P. Board of School Edu. | 70348 | 55351 | 14997 | 29229 | 27667 | 1562 | 41.55 | 49.98 | 10. |
| 7 | J&K Board of School Edu. | 78882 | 18555 | 60327 | 19259 | 7069 | 12190 | 24.41 | 38.10 | 20.: |
| 8 | Karnataka Sec.Edu. Board | 505832 | - | - | 263501 | - | | 52.09 | - | - |
| 9 | Board of Sec.Exam., Kerala | 517148 | - | - | 283016 | | | 54.73 | - | - |
| 10 | Board of Sec. Edu. (M.P.) | 532809 | 472746 | 60063 | 191342 | 180655 | 10687 | 35.91 | 38.21 | 17. |
| 11 | Mizoram Board of School Edu. | 10197 | 7043 | 3154 | 2918 | 519 | 2399 | 28.62 | 7.37 | 76. |
| 12 | Board of Sec. Edu. (Andhra Pr.) | 783703 | 424667 | 359036 | 310749 | 206556 | 104193 | 26.13 | - | - |
| 13 | Maharashtra State Board of | 1189182 | 1149226 | 39956 | 549668 | 542421 | 7247 | 46.22 | 47.20 | 18. |
| | Sec./Hr. Sec. Education. | | | | | | | -)(| | |
| 14 | Board of Sec. Edu. Manipur | 35526 | 19716 | 15810 | 8037 | 5785 | 2252 | 22.62 | 29.34 | 14. |
| 15 | Nagaland Board of Sec.& Hr. | 11510 | 5606 | 5904 | 5948 | 3596 | 2352 | 51.68 | 64.15 | 39. |
| | Secondary Education, Kohima | | | | | | | | | |
| 16 | Board of Sec. Edu.,Orissa | 294376 | 212010 | 82366 | 141088 | 113331 | 27757 | 47.93 | 53.46 | 33. |
| | Cuttack. | | | · · · · · · · · · · · · · · · · · · · | | | | | | |
| 17 | Punjab Board of School Edu. | 299253 | 234397 | 64856 | 204514 | 171315 | 33199 | 68.34 | 73.09 | 51. |
| 18 | Board of Sec. Edu. Rajasthan. | 376059 | 254457 | 121602 | 171122 | 144015 | 27107 | 45.50 | 56.60 | 22. |
| 19 | Bd.of Hr. Sec.& Sec. Exams, TN | 446670 | - | - | 269808 | - | - | 60.40 | - | - |
| 20 | Tripura Board of Sec.Education | 34995 | 31093 | 3902 | 8557 | 8237 | 320 | 24.45 | 26.49 | 8. |
| 21 | West Bengal Board of Sec.Edu | 393952 | 386022 | 7930 | 203012 | 200800 | 2212 | 51.53 | 52.02 | 27. |
| 22 | Central Board of Sec.Edu. N.D. | 256361 | 235189 | 21172 | 174994 | 168840 | 6154 | 68.26 | 71.79 | 29. |
| 23 | Council for Indian School Cert. | 38169 | 38169 | 0 | 35622 | 35622 | 0 | 93.33 | 10 | |
| 24 | Meghalaya Bd. Of School Edu. | 21188 | 4774 | 16414 | 6596 | 2733 | 3863 | 31.13 | 57.25 | 23. |
| 25 | Madhyamik Shiksha Parisilad. | 1679914 | 1097962 | 581952 | | 496666 | 143746 | 38.12 | 45.24 | 24. |
| | Uttar Pradesh. | | | | | | | | | |
| | TOTAL: | 9190405 | 5317904 | 1883222 | 4406839 | 2595289 | 431627 | 47.05 | 48.80 | 25 |

Results of High School, Higher Secondary & Intermedia of a

ž

2. 2 1

. ..

EXAMINATION RESULTS OF BOARDS - HIGH SCHOOL EXAMINATION 1994 (ANNUAL) - (DIVISION-WISE)

TABLE - 29

-

| 0.N.O. | Name of the Board | Total | I | DIVISION | | Per | centage | • |
|--------|---------------------------------|-----------------|--------|----------|--------|-------|---------|-------|
| ····· | | Passed | 1 | 11 | | 1 | 11 | III |
| 1 | 2 | 3 | Ą | 5 | 6 | 7 | 8 | 9 |
| 1 | Boards of Sec. Edu, Assam | 92417 | 4132 | 14581 | 73704 | 4.47 | 15.78 | 79.75 |
| 2 | Goa Board of Sec.&Hr.SecEdu. | 12845 | 2177 | 3880 | 6788 | 16.95 | 30.21 | 52.85 |
| 3 | Bihar School Exam. Board | 563598 | 200664 | 275201 | 87733 | 35.60 | 48.83 | 15.57 |
| 4 | Gujarat Hr. Sec. Edu. Board | 159 9 61 | - | - | _ | - | - | |
| 5 | Board of School Edu. Haryana | 58626 | 9239 | 22248 | 27139 | 15.76 | 37.95 | 46.29 |
| 6 | H.P. Board of School Edu. | 29229 | 2910 | 8571 | 17748 | 9.96 | 29.32 | 60.72 |
| 7 | J&K Board of School Edu. | 19259 | - | - | - | - | - | - |
| 8 | Karnataka Sec.Edu. Board | 263501 | - | - | - | | - | |
| 9 | Board of Sec.Exam., Kerala | 283016 | - | | - | - | - | - |
| 10 | Board of Sec. Edu. (M.P.) | 191342 | 47239 | 118621 | 25482 | 24.69 | 61.99 | 13.32 |
| 11 | Mizoram Board of School Edu. | 2918 | 209 | 399 | 2310 | 7.16 | 13.67 | 79.16 |
| 12 | Board of Sec. Edu. (Andhra Pr.) | 310749 | - | | - | | | |
| 13 | Maharashtra State Board of | 549668 | - | - | - | - | - | 2 |
| | Sec./Hr. Sec. Education. | | | | | | | |
| 14 | Board of Sec. Edu. Manipur | 8037 | - | - | - | | - | |
| 15 | Nagaland Board of Sec.& Hr. | 5948 | 465 | 1622 | 3861 | 7.82 | 27.27 | 64.91 |
| | Secondary Education, Kohima | | | | | | | |
| 16 | Board of Sec. Edu.,Orissa | 141088 | 16402 | 41858 | 82828 | 11.63 | 29.67 | 58.71 |
| | Cuttack. | | | | | | | |
| 17 | Punjab Board of School Edu. | 204514 | 30350 | 70493 | 103671 | 14.84 | 34.47 | 50.69 |
| 18 | Board of Sec. Edu. Rajasthan. | 171122 | 21411 | 54049 | 95662 | 12.51 | 31.59 | 55.90 |
| 19 | Bd.of Hr. Sec.& Sec. Exams, TN | 269808 | - | - | | - | | |
| 20 | Tripura Board of Sec.Education | 8557 | 587 | 1816 | 6154 | 6.86 | 21.22 | 71.92 |
| 21 | West Bengal Board of Sec.Edu | 203012 | 46328 | 109366 | 47318 | 22.82 | 53.87 | 23.31 |
| 22 | Central Board of Sec.Edu. N.D. | 174994 | _ | - | - | 1. | S | - |
| 23 | Council for Indian School Cert. | 35622 | - | - | - | | - | - |
| 24 | Meghalaya Bd. Of School Edu. | 6596 | 374 | 1710 | 4512 | 5.67 | 25.92 | 68.41 |
| 25 | Madhyamik Shiksha Parishad. | 640412 | 62345 | 423271 | 154796 | 9.74 | 66.09 | 24.17 |
| | Uttar Pradesh. | | | | | | | |
| | TOTAL: | 4406839 | 444332 | 1147686 | 739706 | 10.09 | 26.04 | 16.79 |

| ź | NAME OF THE BOARD | No | . Appear | red | N | o. Passe | d | Pa | iss %ag | je |
|----|---------------------------------|--------|----------------|-----------------|--------------|--------------|--------|-----------------------|---------------|-------|
| ŻS | NAME OF THE BOARD | Boys | Girls | Total | Boys | Girls | Total | Boys | Girls | Total |
| 1 | 2 | 3 | 4 | 5 | 6 | 7 | 8 | 9 | 10 | 11 |
| 1 | Boards of Sec. Edu. Assam | - | - | 31141 | | | 7464 | | | 23.9 |
| 2 | Goa Board of Sec.&Hr.SecEdu. | 1533 | 1260 | 2793 | 267 | 296 | 563 | - | | 20.1 |
| 3 | Bihar School Exam. Board | 25661 | 10051 | 35712 | 15337 | 5282 | 20619 | 59.77 | 52.55 | 57.7 |
| 4 | Gujarat Hr. Sec. Edu. Board | - | | - | - | | - | - | - | - |
| 5 | Board of School Edu. Haryana | 30941 | 13290 | 44231 | 7222 | 3628 | 10850 | 23. 34 | 27.30 | 24.5 |
| 6 | H.P. Board of School Edu. | 11348 | 14239 | 25587 | 3647 | 7379 | 11026 | 32.14 | 51.82 | 43.0 |
| 7 | J&K Board of School Edu. | 75043 | 34816 | 109859 | 18001 | 6907 | 24908 | 23.99 | 19.84 | 22.6 |
| 8 | Karnataka Sec.Edu. Board | - | - | - | - | - | - | - | с. С. | - |
| 9 | Board of Sec.Exam., Kerala | - | | | 1.2 | - | - | - | - | |
| 10 | Board of Sec. Edu. (M.P.) | - | - | 104998 | <u> </u> | | 65192 | - | | 32.0 |
| 11 | Mizoram Board of School Edu. | - | - | 496 | - | - | 273 | - | | 55.0 |
| 12 | Board of Sec. Edu. (Andhra Pr.) | 269967 | 101839 | 371806 | 56568 | 28030 | 84598 | 20.95 | 27.52 | 22.7 |
| 13 | Maharashtra State Board of | 240270 | 97 75 8 | 3 38 028 | 42411 | 20336 | 62747 | 17.65 | 20.80 | 18.5 |
| | Sec./Hr. Sec. Education. | | | | | | | | | |
| 14 | Board of Sec. Edu. Manipur | - | - | 5096 | - | - | 2340 | - | - | 45.9 |
| 15 | Nagaland Board of Sec.& Hr. | - | - | - | - | - | - | - | - | - |
| | Secondary Education, Kohima | | | | | | | | | |
| 16 | Board of Sec. Edu., Orissa | 63052 | 31061 | 94113 | 17394 | 99 00 | 27294 | 27.59 | 31.87 | 29.0 |
| | Cuttack. | | | | | | | | | |
| 17 | Punjab Board of School Edu. | 39256 | 11900 | 51156 | 15794 | 3957 | 19751 | 40.23 | 33.25 | 38.6 |
| 18 | Board of Sec. Edu. Rajasthan. | 31928 | 10178 | 42106 | 978 0 | 3308 | 13088 | 3 0.6 3 | 32 .50 | 31.0 |
| 19 | Bd.of Hr. Sec.& Sec. Exams, TN | - | - | - | - | - | - | - | - | - |
| 20 | Tripura Board of Sec.Education | - | - | - | - | - | - | | - | - |
| 21 | West Bengal Board of Sec.Edu | - | 2.0 | 55161 | | - | 29874 | - (| 11 | 54.1 |
| 22 | Central Board of Sec.Edu. N.D. | 4.4 | - | - | - | | - | - | - | - |
| 23 | Council for Indian School Cert. | 62 | 24 | 86 | 40 | 18 | 58 | 64.52 | 75.00 | 67.4 |
| 24 | Meghalaya Bd. Of School Edu. | @ - | | | | - | | | - | 2 |
| 25 | Madhyamik Shiksha Parishad. | @ - | _ | - | _ | - | - | | 5 | |
| | Uttar Pradesh. | | | | | | | | | |
| | TOTAL: | 789061 | 326416 | 1312369 | 186461 | 89041 | 380645 | | 27.28 | 2.0 |

Results of High School, Higher Secondary & Intermediate/F $\hat{\mathcal{G}}_{\infty}$

. a. ? 1

| FYAI | MINATION RESULTS OF BOA | | CH SCH | | MINAT | ON - 10 | 004 | [| TABL | E - 31 |
|-----------|---------------------------------|-----------|-----------------|---|--------|---------|----------|----------|---------|---------|
| | MINATION RESULTS OF BOA | (KD2 - UI | | | | | (Regular | & Privat | te) | |
| | | No | . Appear | the support of the lange of the support | | o. Pass | | | iss %ag | Je |
| S.No. | Name of the Board | Total | Regular | Private | Total | Regular | Private | Total | Regular | Private |
| 1 | 2 | 3 | 4 | 5 | 6 | 7 | 8 | 9 | 10 | 11 |
| 1 | Boards of Sec. Edu. Assam | 31141 | | - | 7464 | | - | 23.97 | - | |
| 2 | Goa Board of Sec.&Hr.SecEdu. | 2793 | 2621 | 172 | 563 | 559 | 4 | 20.16 | 21.33 | 2.3 |
| 3 | Bihar School Exam. Board | 35712 | 35712 | 0 | 20619 | 20619 | 0 | 57.74 | 57.74 | 0.0 |
| 4 | Gujarat Hr. Sec. Edu. Board | - | - | | | | - | - | | _ |
| 5 | Board of School Edu. Haryana | 44231 | 0 | 44231 | 10850 | 0 | 10850 | 24.53 | 0.00 | 24.5 |
| 6 | H.P. Board of School Edu. | 25587 | 0 | 25587 | 11026 | 0 | 11026 | 43.09 | 0.00 | 43.0 |
| 7 | J&K Board of School Edu. | 109859 | 36577 | 73282 | 24908 | 8820 | 16088 | 22.67 | 24.11 | 21.9 |
| 8 | Karnataka Sec.Edu. Board | - | | | | - | - | - | - | - |
| 9 | Board of Sec.Exam., Kerala | - | - | - | - | - | | - | - | - |
| 10 | Board of Sec. Edu. (M.P.) | 104998 | - | - | 65192 | - | | 62.09 | - | - |
| 11 | Mizoram Board of School Edu. | 496 | 0 | 496 | 273 | 0 | 273 | 55.04 | 0.00 | 55.0 |
| 12 | Board of Sec. Edu. (Andhra Pr.) | 371806 | 0 | 371806 | 84598 | 0 | 84598 | 22.75 | 0.00 | 22.7 |
| 13 | Maharashtra State Board of | 338028 | 334764 | 3264 | 62747 | 62372 | 375 | 18.56 | 18.63 | 11.4 |
| | Sec./Hr. Sec. Education. | | | | | | | | | |
| 14 | Board of Sec. Edu. Manipur | 5096 | 5096 | 0 | 2340 | 2340 | 0 | 45.92 | 1,21 | r £1 |
| 15 | Nagaland Board of Sec.& Hr. | - | - | 2 | - | _ | | | | - |
| | Secondary Education, Kohima | | | | | | | | | |
| 16 | Board of Sec. Edu.,Orissa | 94113 | 62990 | 31123 | 27294 | 17809 | 9485 | 29.00 | 28.27 | 30.4 |
| | Cuttack. | | | | | | | | | |
| 17 | Punjab Board of School Edu. | 51156 | 0 | 51156 | 19751 | 0 | 19751 | 38.61 | 0.00 | 38.6 |
| 18 | Board of Sec. Edu. Rajasthan. | 42106 | | 11899 | 13088 | 10296 | 2792 | | 34.08 | 23.4 |
| 19 | Bd.of Hr. Sec.& Sec. Exams,TN | - | | | | 2 | | - | | |
| 20 | Tripura Board of Sec.Education | | | | - | - | _ | - | - | |
| 21 | West Bengal Board of Sec.Edu | 55161 | _ | | 29874 | - | | 54.16 | | |
| 22 | Central Board of Sec.Edu. N.D. | - | | | | - | _ | | | |
| 23 | | | | | | 58 | 0 | <u> </u> | | 0.0 |
| _ <u></u> | Council for Indian School Cert. | 86 | | 0 | | | | 1 | | - 0.0 |
| | Meghalaya Bd. Of School Edu. | | | | | | - | | - | |
| 25 | Madhyamik Shiksha Parishad. | - | - | - | | - | - | | - | - |
| | Uttar Pradesh. TOTAL: | 1312369 | 50 80 53 | 613016 | 380645 | 122873 | 155242 | 29.00 | 24.19 | 25. |

| | MINATION RESULTS OF BOA | ND3 - 1110 | in seno | OL EARI | 8 1777 (| menes las | (SCHED | | #(1) and - 1 | |
|-----|---------------------------------|------------|---------|---------|----------|-----------|--------|-------|------------------------|----------|
| No. | Name of the Description | No | . Appea | red | N | o. Pass | | | iss %a | ne |
| S.N | Name of the Board | Boys | Girls | Total | Boys | Girls | Total | Boys | Girls | Tota |
| 1 | 2 | 3 | 4 | 5 | 6 | 7 | 8 | 9 | 10 | 11 |
| _1 | Boards of Sec. Edu. Assam | 20978 | 16647 | 37625 | 5894 | 3283 | 9177 | 28.10 | 19.72 | 24.3 |
| 2 | Goa Board of Sec.&Hr.SecEdu. | 216 | 142 | 358 | 100 | 56 | 156 | 46.30 | 39.44 | 43.5 |
| 3 | Bihar School Exam. Board | - | - | - | - | | | - | | - |
| 4 | Gujarat Hr. Sec. Edu. Board | 23599 | 12477 | 36076 | 7889 | 4444 | 12333 | 33.43 | 35.62 | 34.1 |
| 5 | Board of School Edu. Haryana | 22383 | 7492 | 29875 | 4045 | 1493 | 5539 | 18.08 | 19.93 | 18.5 |
| 6 | H.P. Board of School Edu. | 2029 | 1481 | 3510 | 1419 | 842 | 2261 | 69.94 | 56.85 | 64.4 |
| 7 | J&K Board of School Edu. | - | - | | - | | | - | - | |
| 8 | Karnataka Sec.Edu. Board | - | - | | - | - 2 - | | | - | |
| 9 | Board of Sec.Exam., Kerala | | 141 | 4 | - 2 | | 12.1 | -02 | - | |
| 10 | Board of Sec. Edu. (M.P.) | 58958 | 12102 | 71060 | 16112 | 3563 | 19675 | 27.33 | 29.44 | 27.6 |
| 11 | Mizoram Board of School Edu. | - | - | | | | - | - | - | - |
| 12 | Board of Sec. Edu. (Andhra Pr.) | 72804 | 30573 | 103377 | 19737 | 9037 | 28774 | 27.11 | 2 9. 5 6 | 27.8 |
| 13 | Maharashtra State Board of | 159440 | 77963 | 237403 | 48985 | 25756 | 74741 | 30.72 | 33.04 | 31.4 |
| | Sec./Hr. Sec. Education. | | | | | | | | | |
| 14 | Board of Sec. Edu. Manipur | - | | | - | - | - | | - | - |
| 15 | Nagaland Board of Sec.& Hr. | 44 | 26 | 70 | 24 | 18 | 42 | 54.55 | 69.23 | 60.0 |
| | Secondary Education, Kohima | | | | | | | | | |
| 16 | Board of Sec. Edu.,Orissa | 33822 | 12893 | 46715 | 11708 | 4351 | 16059 | 34.62 | 33.75 | 34.3 |
| | Cuttack. | | | | | | | | | |
| 17 | Punjab Board of School Edu. | 41593 | 13321 | 54914 | 18434 | 4125 | 22559 | 44.32 | 30.97 | 41.0 |
| 18 | Board of Sec. Edu. Rajasthan. | 41706 | 5601 | 47307 | 15802 | 2147 | 17949 | 37.89 | 38.33 | 37.9 |
| 19 | Bd.of Hr. Sec.& Sec. Exams,TN | 49159 | 34174 | 83333 | 23324 | 18395 | 41719 | 47.45 | 53 .83 | 50.0 |
| 20 | Tripura Board of Sec Education | - 20 | - | | - | | - | - G | | - |
| 21 | West Bengal Board of Sec.Edu | - | 1.20 | | - 14 | - | - | | | |
| 22 | Central Board of Sec.Edu, N.D. | 12169 | 7003 | 19172 | 6677 | 3663 | 10340 | 54.87 | 52.31 | 53.9 |
| 23 | Council for Indian School Cert. | - | - Z. | - | - 13 | - | - | - | | <u>-</u> |
| 24 | Meghalaya Bd. Of School Edu. | 144 | 130 | 274 | 63 | 68 | 131 | 43.75 | 52.31 | 47.8 |
| 25 | Madhyamik Shiksha Parishad. | 220446 | 34043 | 254489 | 57266 | 15140 | 72406 | 25.98 | 44.47 | 28.4 |
| | Uttar Pradesh. | | | | | | | | | |
| | TOTAL: | 759490 | 266068 | 1025558 | 237480 | 96381 | 333861 | 31.27 | 36.22 | 32.5 |

Results of High School, Higher Secondary & Intermediate/PUC Examinations, 1993 & 1994

| FXAI | MINATION RESULTS OF BOA | | | OL EYAM | 1004 | (Appus) | erSupple | | TABLE | - 33 |
|-------|---------------------------------|---------|---------|---------|---------|------------------|--------------|------------------------|---------|---------|
| | MINATION RESULTS OF BOA | | | OL EAAP | 1. 1774 | instantistics as | (SCHEDU | Commence in the second | | |
| | | No | . Appea | red | N | D. Pass | | | ss %a | je |
| S.No. | Name of the Board | Total | Regular | Private | Total | Regular | Private | Total | Regular | Private |
| 1 | 2 | 3 | 4 | 5 | 6 | 7 | 8 | 9 | 10 | 11 |
| 1 | Boards of Sec. Edu. Assam | 37625 | 14476 | 23149 | 9177 | 5032 | 4145 | 24.39 | 34.76 | 17.91 |
| 2 | Goa Board of Sec.&Hr.SecEdu. | 358 | 348 | 10 | 156 | 156 | 0 | 43.58 | 44.83 | 0.00 |
| 3 | Bihar School Exam. Board | | | - | • | - | (2) | - | - | - |
| 4 | Gujarat Hr. Sec. Edu. Board | 36076 | 35778 | 298 | 12333 | 12263 | 70 | 18.54 | 34.28 | 23.49 |
| 5 | Board of School Edu. Haryana | 29873 | 17726 | 12147 | 5539 | 3626 | 1913 | 64.42 | 20.46 | 15.75 |
| 6 | H.P. Board of School Edu. | 3510 | 3206 | 304 | 2261 | 1794 | 467 | 64.42 | 55.96 | 153.62 |
| 7 | J&K Board of School Edu. | 1.040 | - | 1 | - | - | | - | - | - |
| 8 | Karnataka Sec.Edu. Board | 18549 | - | | 3300 | - | 2 | 17.79 | - | - |
| 9 | Board of Sec.Exam., Kerala | - | - | | | | | - | - | |
| 10 | Board of Sec. Edu. (M.P.) | 68751 | 59518 | 9233 | 19939 | 18429 | 1510 | 29.00 | 30.96 | 16.35 |
| 11 | Mizoram Board of School Edu. | - | | | | - | | 2 | 1. | - 2 |
| 12 | Board of Sec. Edu. (Andhra Pr.) | 103377 | 52307 | 51070 | 28774 | 19077 | 9697 | 27.83 | 36.47 | 18.99 |
| 13 | Maharashtra State Board of | 237403 | 230893 | 6510 | 74741 | 73880 | 861 | 31.48 | 32.00 | 13.23 |
| | Sec./Hr. Sec. Education. | | | | | | | | | |
| 14 | Board of Sec. Edu. Manipur | - | - | - | | _ · | - | - | - | |
| 15 | Nagaland Board of Sec.& Hr. | 70 | 35 | 35 | 42 | 31 | 11 | 60.0 0 | 88.57 | 31.43 |
| | Secondary Education, Kohima | | | | | | | | | |
| 16 | Board of Sec. Edu.,Orissa | 46715 | 30479 | 16236 | 16059 | 10997 | 5062 | 34.38 | 36.08 | 31.18 |
| | Cuttack. | | | | | | | | | |
| 17 | Punjab Board of School Edu. | 54914 | 34213 | 20701 | 22559 | 15716 | 6843 | 41.08 | 45.94 | 33.06 |
| 18 | Board of Sec. Edu. Rajasthan. | 47307 | 32738 | | 17949 | 15265 | 2684 | 37.94 | 46.63 | |
| 19 | Bd.of Hr. Sec.& Sec. Exams.TN | 83333 | | | 41719 | | 1.2.1 | 50.06 | | |
| 20 | Tripura Board of Sec.Education | - | | _ | | | | | | |
| 21 | West Bengal Board of Sec.Edu | - | | | - | | - | - | _ | |
| 22 | Central Board of Sec.Edu. N.D. | 19172 | 19172 | 0 | | 10340 | | | | |
| 22 | Council for Indian School Cert. | - | | | - 10340 | | | - | - | |
| 23 | | | - 105 | - 160 | | - 63 | 68 | | | 1 |
| | Meghalaya Bd. Of School Edu. | 274 | 105 | - | | 63 | | | | |
| 25 | Madhyamik Shiksha Parishad. | 254489 | 159378 | 95111 | 72406 | 54945 | 17461 | 28.45 | 34.47 | 18.3 |
| | Uttar Pradesh. TOTAL: | 1041796 | 690372 | 249542 | 337425 | 241614 | 50792 | 32.39 | 35.00 | 20.3 |
| ····· | IUTAL: | 1041/30 | 030372 | 24904.2 | 33/423 | 241014 | 50792 | 52.55 | 33.00 | |

.

| YAN | MINATION RESULTS OF BOA | PDC HI | CH SCH | | Y A MINI | ATION | 1004 | | TABL | <u>z - 34</u> |
|-----|---------------------------------|---------|--------|----------------|----------|---------|--------|-------|----------------|---------------|
| | INATION RESULTS OF BOA | (Annual | | | | | | TRIBE | S) | |
| No. | NAME OF THE BOARD | No. | Appear | ed | N | o. Pass | ed | Pa | ss %a | ge |
| ທ່ | | Boys | Girls | Total | Boys | Girls | Total | | Girls | L |
| 1 | 2 | 3 | 4 | 5 | 6 | 7 | 8 | 9 | 10 | 1' |
| 1 | Boards of Sec. Edu. Assam | 35711 | 27420 | 63131 | 7986 | 4279 | 12265 | 22.36 | 15.61 | 19.43 |
| 2 | Goa Board of Sec.&Hr.SecEdu. | 20 | 2 | 22 | 7 | 2 | 9 | 35 | 100 | <u>40.</u> 31 |
| 3 | Bihar School Exam. Board | - | - | - | - | | - | - | | |
| 4 | Gujarat Hr. Sec. Edu. Board | 25274 | 14507 | 39781 | 6974 | 4129 | 11103 | 27.59 | 28.46 | 27.91 |
| 5 | Board of School Edu. Haryana | 165 | 55 | 220 | 21 | 7 | 28 | 12.73 | 12.73 | 12.73 |
| 6 | H.P. Board of School Edu. | 1364 | 872 | 2236 | 623 | 539 | 1162 | 45.67 | 61.81 | 51.97 |
| 7 | J&K Board of School Edu. | - | | - | | - | | | | |
| 8 | Karnataka Sec.Edu. Board | 2349 | 554 | 2903 | 472 | 155 | 627 | 20.09 | 27.98 | 21.60 |
| 9 | Board of Sec.Exam., Kerala | - | | - | | | | - | | |
| 10 | Board of Sec. Edu. (M.P.) | 50972 | 11429 | 62401 | 12827 | 3022 | 15849 | 25.16 | 26.44 | 25.40 |
| 11 | Mizoram Board of School Edu. | - | - | - | 4 | - | - | - | - | |
| 12 | Board of Sec. Edu. (Andhra Pr.) | 16673 | 3907 | 2 0 580 | 4811 | 1128 | 5939 | 28.86 | 28. 8 7 | 28.86 |
| 13 | Maharashtra State Board of | 66472 | 27802 | 94274 | 19502 | 8804 | 28306 | 29.34 | 31.67 | 30.03 |
| | Sec./Hr. Sec. Education. | | | | | | | | | |
| 14 | Board of Sec. Edu. Manipur | - | | 14 | - | - | | 4 | - | |
| 15 | Nagaland Board of Sec.& Hr. | 6275 | 4514 | 10789 | 2773 | 2444 | 5217 | 44.19 | 54.14 | 48.35 |
| | Secondary Education, Kohima | | | | | | -58- | | | |
| 16 | Board of Sec. Edu., Orissa | 28571 | 9773 | 38344 | 8465 | 2839 | 11304 | 29.63 | 29.05 | 29.48 |
| | Cuttack. | 10 | | | | | | | | |
| 17 | Punjab Board of School Edu. | 298 | 78 | 376 | 104 | 28 | 132 | 34.90 | 35.90 | 35.11 |
| 18 | Board of Sec. Edu. Rajasthan. | 35603 | 3876 | 39479 | 10284 | 1002 | 11286 | 28.89 | 25.85 | 28.59 |
| 19 | Bd.of Hr. Sec.&Sec. Exams,TN | 1627 | 813 | 2440 | 923 | 518 | 1441 | 56.73 | 63.71 | 59.06 |
| 20 | Tripura Board of Sec.Education | | • | - | - | - | - | - | - | - |
| 21 | West Bengal Board of Sec.Edu | | 4 | - | - | - | - | - | | |
| 22 | Central Board of Sec.Edu. N.D. | 5060 | 2613 | 7873 | 2678 | 1158 | 3836 | 52.92 | 41.17 | 48.72 |
| 23 | Council for Indian School Cert. | - | - | - | | | . | - | | · · |
| 24 | Meghalaya Bd. Of School Edu. | 9446 | 8976 | 18422 | 2586 | 2324 | 4910 | 27.38 | 25.89 | 25.65 |
| 25 | Madhyamik Shiksha Parishad. | 7810 | 1.717 | | 1 | 752 | 2653 | 24.34 | 43.75 | 27.84 |
| | Uttar Pradesh. | | | | | | | 1 | | |
| | TOTAL: | 293690 | 119110 | 412800 | 82937 | 33130 | 116067 | 28.24 | 27.81 | 23.12 |

..

| XAI | MINATION RESULTS OF BOA | RDS -HIC | H SCHC (Annual | | | | | TDID | EC) | |
|----------|---|----------|--------------------|---------|--------------|---------|---------|----------|---------|----------|
| | n i sete e e la la la camp i am | No. | Appear | | | . Passe | | | 55 %a | ge |
| S.No. | Name of the Board | Total | Regular | Private | Total | Regular | Private | Total | Regular | Private |
| 1 | 2 | 3 | 4 | 5 | 6 | 7 | 8 | 9 | 10 | 11 |
| 1 | Boards of Sec. Edu. Assam | 63131 | 21337 | 41794 | 12265 | 5837 | 6428 | 19.43 | 27.36 | 15.38 |
| 2 | Goa Board of Sec.&Hr.SecEdu. | 22 | 21 | 1 | 9 | 9 | 0 | 40.91 | 42.86 | 0.00 |
| 3 | Bihar School Exam. Board | - | | | 1. | 0.0 | | - | - | - |
| 4 | Gujarat Hr. Sec. Edu. Board | 39781 | 39729 | 52 | 11103 | 11098 | 5 | 27.91 | 27.93 | 9.62 |
| 5 | Board of School Edu. Haryana | 220 | 25 | 195 | 28 | 2 | 26 | 12.73 | 8.00 | 13.33 |
| 6 | H.P. Board of School Edu. | 2236 | 1507 | 729 | 1162 | 663 | 499 | 51.97 | 43.99 | 68.45 |
| 7 | J&K Board of School Edu. | - | - | - | | - | - | - | - | _ |
| 8 | Karnataka Sec.Edu. Board | 2903 | - | 12.1 | 627 | 1.251 | | 21.60 | _ | - |
| 9 | Board of Sec.Exam., Kerala | - | | | 120 | - | - | - | | <u> </u> |
| 10 | Board of Sec. Edu. (M.P.) | 62401 | 51899 | 10502 | 12849 | 11457 | 1392 | 20.59 | 22.08 | 13.25 |
| 11 | Mizoram Board of School Edu. | | | 10001 | | | | | | |
| 12 | Board of Sec. Edu. (Andhra Pr.) | 20580 | 10004 | 10576 | 5939 | 4042 | 1897 | 28.86 | 40.40 | 17 94 |
| 13 | Maharashtra State Board of | 94274 | 92602 | 1672 | 28306 | 28083 | 223 | 30.03 | | |
| | Sec./Hr. Sec. Education. | 94214 | 92002 | 1072 | 20300 | 20003 | | 30.03 | 00.00 | 10.04 |
| 14 | | | | | | | | | | |
| | Board of Sec. Edu. Manipur | - | | | - | | - | 40.05 | | |
| 15 | Nagaland Board of Sec.& Hr. | 10789 | * | | 5217 | | • | 48.35 | | |
| | Secondary Education, Kohima | | | | | | | | | * |
| 16 | Board of Sec. Edu., Orissa | 38344 | 23696 | 14648 | 11304 | 7481 | 3823 | 29.48 | 31.57 | 26.10 |
| | Cuttack. | | | | | | | | | |
| 17 | Punjab Board of School Edu. | 376 | 334 | 42 | 132 | 118 | 14 | 35.11 | | 33.33 |
| 18 | Board of Sec. Edu. Rajasthan. | 39479 | 23958 | 1552'1 | 11286 | 8889 | 2397 | 28.59 | 37.10 | 15.44 |
| 19 | Bd.of Hr. Sec.& Sec. Exams, TN | 2440 | | | 1441 | - | - | 59.06 | | - |
| 20 | Tripura Board of Sec.Education | 1.2 | - (-) - (-) | - | - | - | 1.0 | <u> </u> | | |
| 21 | West Bengal Board of Sec.Edu | | - | | - | - | - | | | |
| 22 | Central Board of Sec.Edu. N.D. | 7873 | 7873 | 0 | 38 36 | | | 48.72 | 0 | |
| 23 24 | Council for Indian School Cert. | - | - | - | - | - | - 0757 | 26.65 | 55 76 | 18.93 |
| . i | Meghalaya Bd. Of School Edu. | 18422 | 3861 | 14561 | 4910 | | | | 1 | 1 |
| 25 | Madhyamik Shiksha Parishad. Uttar Pradesh. | 9529 | 5388 | 4141 | 2653 | 1846 | 807 | 27.84 | 34.20 | 19.49 |
| | TOTAL: | 412800 | 202224 | 114434 | 112067 | 85514 | 20268 | U 274.09 | Atest | 4=14 |

| EXA | MINATION RESULTS OF BC | ARDS H | IGHER S | ECOND | ARY EX | AMINA | TION -1 | | uais) | |
|----------|----------------------------------|----------------|----------------|-----------|--------|---------|-----------------|------------------|-----------------|-------|
| ö | | No | Appear | he | N | o. Pass | | ~~ <u>~</u> ~~~~ | uais) Iss %a | |
| S.No. | Name of the Board | Boys | Girls | Total | Boys | Girls | Total | Boys | | |
| 1 | 2 | 3 | 4 | 5 | 6 | 7 | 8 | 9 | 10 | 11 |
| 1 | Assam Hr.Sec.Edn.Council, | 109592 | 7 37 71 | 183363 | 40273 | 24803 | 6507 6 | 36.75 | 33.62 | 35.49 |
| | Guwahati. | | | | | | | | | |
| 2 | Goa Board of Sec.&Hr.SecEdu. | 5265 | 5066 | 10331 | 3409 | 3631 | 7040 | 64.75 | 71.67 | 68.14 |
| 3 | Bihar Intermediate Edu. Council. | • | | 318494 | | - | 299223 | | - | 93.9 |
| 4 | Gujarat Hr. Sec. Edu. Board | 146024 | 95447 | 241471 | 86282 | 71091 | 157373 | 67.05 | 74.48 | 65.17 |
| 5 | Board of School Edu. Haryana | 924 15 | 39882 | 132297 | 10560 | 8836 | 19396 | 67.05 | 22.16 | 14.66 |
| 6 | H.P. Board of School Edu. | 3 64 46 | 21107 | 57553 | 10238 | 3269 | 13507 | 28.09 | 15.49 | 23.47 |
| 7 | J&K Board of School Edu. | 20640 | 20609 | 41249 | 5590 | 5382 | 10972 | 27.08 | 26.11 | 26.60 |
| 8 | Board of Sec.Exam., Kerala | 11595 | 11806 | 23401 | 7662 | 8174 | 15836 | 66.08 | 69.24 | 67.67 |
| 9 | Board of Sec. Edu. (M.P.) | 216757 | 78168 | 294925 | 116278 | 51715 | 167993 | 53.64 | 66.16 | 56.96 |
| 10 | Maharashtra State Board of | 391406 | 195642 | 587048 | 190795 | 101288 | 292083 | 48.75 | 51.77 | 49.7 |
| | Sec./Hr. Sec. Education. | - | | | | | | | | |
| 11 | Board of Sec. Edu. Manipur | | | 20075 | | | 9585 | - | | 47.7 |
| 12 | Nagaland Board of Sec.& Hr. | @ · | - | - | · · · | | - | - | - | - |
| | Secondary Education, Kohima | | | | | | | | | |
| 13 | Council of Hr. Sec. Edn. Orissa | - | <u> </u> | 199639 | | - | 75008 | | - | 37.5 |
| | Bhubaneshwar. | | | | | | | | | ~ |
| 14 | Punjab Board of School Edu. | 132026 | 20052 | 152078 | 92373 | 12285 | 104658 | 69.97 | 61.27 | 68.8 |
| 15 | Board of Sec. Edu. Rajasthan. | 166817 | 47474 | 214291 | 65302 | 25682 | 90984 | 39.15 | 54.10 | 42.4 |
| 16 | Bd.of Hr.Sec.& Sec. Exams,TN | 160130 | 141519 | 301649 | 100301 | 100271 | 200572 | 62.64 | 70.85 | 66.4 |
| 17 | Tripura Board of Sec.Education | | • | 12787 | - | | 5108 | - | - | 39.9 |
| 18 | West Bengal Council of Hr.Sec. | | - | 343397 | - | - | 164521 | - | | 47.9 |
| - | Education. | | | | | | | | | |
| 19 | Central Board of Sec.Edu. N.D. | 104657 | 77675 | 182332 | 74343 | 60557 | 134900 | 71.03 | 77.96 | 73.9 |
| 20 | Council for Indian School Cert. | 7477 | 4888 | 12365 | 6841 | 4655 | 11496 | 91.49 | 95.23 | 92.9 |
| | Exam. New Delhi. | | | | | | | | | |
| | TOTAL: | 1601247 | 833106 | 3328745 | 810247 | 481639 | 1 845331 | 50.60 | 57.81 | 55.4 |
| a | Board conducted first Higher | Seconda | rv Exam | ination ' | 995. | | | | | |

| | | No. | Appear | ed | No | . Passe | bd | Pa | ss %a | 0e |
|-------|---------------------------------|---------|---------------|----------------|---------------|---------|---------|-------|---------|---------|
| S.No. | Name of the Board | Total | Regular | Private | Total | Regular | Private | Total | Regular | Private |
| 1 | 2 | 3 | 4 | 5 | 6 | 7 | 8 | 9 | 10 | 11 |
| 1 | Assam Hr.Sec.Edn.Council, | 183363 | - | | 650 76 | - | - | 35.49 | | - |
| | Guwahati. | | | | | | | | | |
| 2 | Goa Board of Sec.&Hr.SecEdu. | 10331 | - | - | 7040 | - | | 68.14 | | - |
| 3 | Bihar Inrtermediate Edn.Council | 318494 | - | - | 299223 | - | | 93.95 | ξ. | |
| 4 | Gujarat Hr. Sec. Edu. Board | 241471 | 241471 | 0 | 157373 | 157373 | 0 | 65.17 | 65.17 | |
| 5 | Board of School Edu. Haryana | 132297 | 96138 | 36159 | 19396 | 13164 | 6232 | 14.66 | 13.69 | 17.2 |
| 6 | H.P. Board of School Edu. | 57553 | 33365 | 24188 | 13507 | 8714 | 4793 | 23.47 | 26.12 | 19.8 |
| 7 | J&K Board of School Edu. | 41249 | 12520 | 28729 | 10972 | 4155 | 6817 | | 33.19 | |
| 8 | Board of Sec.Exam., Kerala | 23401 | - | 1.40 | 15836 | | | 67.67 | - | |
| 9 | Board of Sec. Edu. (M.P.) | 294925 | 241997 | 52928 | 167993 | | 20124 | | 61.10 | |
| 10 | Maharashtra State Board of | 587048 | 574292 | 12756 | | | 5308 | | | |
| | Sec./Hr. Sec. Education. | 001010 | 01 1202 | 12100 | 202000 | 200110 | | 10.10 | | |
| 11 | Board of Sec. Edu. Manipur | 20075 | 19853 | 222 | 9585 | 9463 | 122 | 47.75 | 47.67 | 54.9 |
| 12 | Nagaland Board of Sec.& Hr. | - | 2.0 | | - | - | - | - | - | - |
| | Secondary Education, Kohima | | | | | | | | | |
| 13 | | 199639 | | 5 | 75008 | i na n | - | 37.57 | - | - |
| | Bhubaneshwar. | | | | | | | | | |
| 14 | Punjab Board of School Edu. | 152078 | 954 62 | 56616 | 104658 | 71400 | 33258 | 68.82 | 74,79 | 58.7 |
| 15 | Board of Sec. Edu. Rajasthan. | 214291 | 127875 | 86416 | 90984 | 67099 | 23885 | 42.46 | 52.47 | 27.6 |
| 16 | Bd.of Hr.Sec.& Sec. Exams,TN | 301649 | - | | 200572 | ni ja | - | 66.49 | - | |
| 17 | Tripura Board of Sec.Education | 12787 | 12238 | 549 | 5108 | 3957 | 1151 | 39.95 | 32.33 | 209.6 |
| 18 | West Bengal Council of Hr.Sec. | 343397 | 0.00 | | 164521 | 120 | i ite | 76.77 | 201 | - |
| | Education. | | | | | | | | | |
| 19 | Central Board of Sec.Edu. N.D. | 182332 | 163976 | 18356 | 134900 | 129839 | 5061 | 73.99 | 79.18 | 27.5 |
| 20 | Council for Indian School Cert. | 12365 | 12365 | 0 | 11496 | 11496 | 0 | 92.97 | 92.97 | - |
| | Exam. New Delhi. | | | | | | | | | ļ |
| | TOTAL: | 3328745 | 1631552 | 31 6919 | 1845331 | 911304 | 106751 | 55.44 | 55.86 | 33.6 |

| | | | | 1 | T | TA | BLE - 3 | 58 |
|-------|---------------------------------|-----------------|-------|--------------------------------|---------------|-------|---------|-------|
| | MINATION RESULTS OF BO | ···· | | the state of the second second | ARY | | | |
| S.No. | Name of the Board | Total | | VISION | 1 | Perc | centag | e |
| | | Passed | I | 11 | 111 | 1 | 11 | III |
| 1 | 2 | 3 | 4 | 5 | 6 | 7 | 8 | 9 |
| 1 | Assam Hr.Sec.Edn.Council, | 6 50 76 | - | - | | - | | -2 |
| | Guwahati. | | | | | | | |
| 2 | Goa Board of Sec.&Hr.SecEdu. | 7040 | 1636 | 3696 | 1708 | 23.24 | 52.50 | 24.26 |
| 3 | Bihar Intermediate Ed.Council | 299223 | - | - | | - | - | - |
| 4 | Gujarat Hr. Sec. Edu. Board | 157 3 73 | | - | - | - | - | - |
| 5 | Board of School Edu. Haryana | 19396 | - | - | - | é | | |
| 6 | H.P. Board of School Edu. | 13507 | 1164 | 3592 | 8751 | 8.62 | 26.59 | 64.79 |
| 7 | J&K Board of School Edu. | 10972 | 1355 | 2988 | 6 6 29 | 12.35 | 27.23 | 60.42 |
| 8 | Board of Sec.Exam., Kerala | 15836 | - | - | - | - | | ~ |
| 9 | Board of Sec. Edu. (M.P.) | 167993 | 38779 | 1034 8 8 | 25726 | 23.08 | 61.60 | 15.31 |
| 10 | Maharashtra State Board of | 292083 | | - | - | | | |
| | Sec./Hr. Sec. Education. | | | | | | | |
| 11 | Board of Sec. Edu, Manipur | 958 5 | - | - | - | - | Q | - |
| 12 | Nagaland Board of Sec.& Hr. | - | - | - | n és r | | | |
| | Secondary Education, Kohima | | | | | | | |
| 13 | Council of Hr. Sec. Edn. Orissa | 75008 | | - | 01-90 T | | - | - |
| | Bhubaneshwar. | | | | | | | |
| 14 | Punjab Board of School Edu. | 104658 | 0 | | 201 | | | |
| 15 | Board of Sec. Edu. Rajasthan. | 90984 | 7391 | 38865 | 44728 | 8.12 | 42.72 | 49.16 |
| 16 | Bd.of Hr.Sec.& Sec. Exams,TN | 200572 | - | - | - | | - 25 | |
| 17 | Tripura Board of Sec.Education | 5108 | 160 | 832 | 4116 | 3.13 | 16.29 | 80.58 |
| 18 | West Bengal Council of Hr.Sec. | 164521 | 12014 | 56208 | 96299 | 7,30 | 34.16 | 58.53 |
| | Education. | | | | | | | |
| 19 | Central Board of Sec.Edu. N.D. | 134900 | - | - | - | - | - | • |
| 20 | Council for Indian School Cert. | 11496 | - | | • | _ | - | |
| | Exam. New Delhi. | | | | | | | |
| | TOTAL: | 1845331 | 62499 | 209669 | 187957 | 3.39 | 11.36 | 10.19 |

| - | | | | | 3 | (SUPPLE | MENTA | RY) | | |
|-------|---------------------------------|--------|---------|---------------|-------|---------|--------|----------------|-------|---------------|
| è. | Name of the Board | No. | Appeare | əd | No | . Passe | | | ss %a | |
| S.No. | | Boys | Giris | Total | Boys | Girls | | | Girls | |
| 1 | 2 | 3 | 4 | 5 | 6 | 7 | 8 | 9 | 10 | 11 |
| 1 | Assam Hr.Sec.Edn.Council, | - | | | - | | - | | - | - |
| | Guwahati. | | | | | | | | | |
| 2 | Goa Board of Sec.&Hr.SecEdu. | 840 | 690 | 1530 | 264 | 268 | 532 | 31.43 | 38.84 | 34.77 |
| 3 | Bihar Intermediate Edu. Council | - | | | - | | | | - | - |
| 4 | Gujarat Hr. Sec. Edu. Board | | - | 48593 | - | | 14128 | | - | 2 9.07 |
| 5 | Board of School Edu. Haryana | 29107 | 15214 | 44321 | 8087 | 5853 | 13940 | 27.78 | 38.47 | 31.45 |
| 6 | H.P. Board of School Edu. | 13218 | 4050 | 17268 | 6712 | 2130 | 8842 | 50.78 | 52.59 | 51.20 |
| 7 | J&K Board of School Edu. | | | 35102 | - | - | 8997 | | - | 25.63 |
| 8 | Board of Sec.Exam., Kerala | - | | 0.0 | - | | - | | - | - |
| 9 | Board of Sec. Edu. (M.P.) | | | 40439 | | | 28204 | - | - | 69.74 |
| 10 | Maharashtra State Board of | 93458 | 36359 | 129817 | 12027 | 6304 | 18331 | 12.87 | 17.34 | 14.12 |
| | Sec./Hr. Sec. Education. | | | | | | | | | |
| 11 | Board of Sec. Edu. Manipur | | | - | - | - | - | | ÷., | - |
| 12 | Nagaland Board of Sec.& Hr. | | | | - | - | | | | |
| | Secondary Education, Kohima | | | | | | 1 | | | |
| 13 | Council of Hr. Sec. Edn. Orissa | - | | 59136 | - | - | 19504 | - | | 32.98 |
| | Bhubaneshwar. | | | | | | | | | |
| 14 | Punjab Board of School Edu. | 20993 | 5712 | 2670 5 | 10806 | 2804 | 13610 | 51.47 | 49.09 | 50.96 |
| 15 | Board of Sec. Edu. Rajasthan. | 11865 | 3893 | 15758 | 5939 | 2429 | 8368 | 50.05 | 62.39 | 53.10 |
| 16 | Bd.of Hr.Sec.& Sec. Exams,TN | - | | - | - | - | - | | - | |
| 17 | Tripura Board of Sec.Education | | | | - | - | | - | - | - |
| 18 | West Bengal Council of Hr.Sec. | | • | | • | - | - | - 4 | | |
| | Education. | | | | | | | | | |
| 19 | Central Board of Sec.Edu. N.D. | - C | | | | - | - | - | - | |
| 20 | Council for Indian School Cert. | 180 | 34 | 214 | 155 | 30 | 185 | 86.11 | 88.24 | 86.4 |
| | Exam. New Delhi. | | | | | | | | | |
| | TOTAL: | 169661 | 65952 | 418883 | 43990 | 19818 | 134641 | 25.93 | 30.05 | 32.14 |

Results of High School, Higher Secondary & Intermediate/PUC Examinations, 1993 & 1994

| | EXAMINATION RESULTS | OF BOA | RDS - HIG | GHER SE | CONDA | RY EXA | MINATI | ON - 1 | TABL | <u>t 40</u> |
|-------|---------------------------------|--------|-----------|---------|--------|---------|---------|--------|---------|-------------|
| | | | (SUPPLE | MENTA | | | | | | |
| _ | | No. | Appeare | d | No | . Passe | d | Pa | 55 %ag | 90 |
| S.No. | Name of the Board | Total | Regular | Private | Total | Regular | Private | Total | Regular | Private |
| 1 | 2 | 3 | 4 | 5 | 6 | 7 | 8 | 9 | 10 | 11 |
| 1 | Assam Hr.Sec.Edn.Council, | - | | - | · · · | | - | - | - | |
| | Guwahati. | | | | | | | 2024 | | |
| 2 | Goa Board of Sec.&Hr.SecEdu. | 1530 | | | 532 | - | - | 34.77 | | - |
| 3 | Bihar Intermediate Edu. Council | | Ð | | | | - | - | | |
| 4 | Gujarat Hr. Sec. Edu. Board | 48593 | 0 | 48593 | 14128 | о | 14128 | 29.07 | - | 29.07 |
| 5 | Board of School Edu. Haryana | 44321 | 0 | 44321 | 13940 | D | 13940 | 31.45 | | 31.45 |
| 6 | H.P. Board of School Edu. | 17268 | 0 | 17268 | 8842 | о | 8842 | 51.20 | | 51.20 |
| 7 | J&K Board of School Edu. | 35102 | 23899 | 11203 | 8997 | 6771 | 2226 | 25.63 | 28.33 | 19.87 |
| 8 | Board of Sec.Exam., Kerala | - 2 | | | 6-0 | 30 | - | - | 12/ | |
| 9 | Board of Sec. Edu. (M.P.) | 40439 | - | - | 28204 | 1.2 | - | 69.74 | - | |
| 10 | Maharashtra State Board of | 129817 | 127609 | 2208 | 18331 | 17970 | 361 | 14.12 | 14.08 | 16.35 |
| | Sec./Hr. Sec. Education. | | | | | | | | | |
| 11 | Board of Sec. Edu. Manipur | | - | | | | | | - | |
| 12 | Nagaland Board of Sec.& Hr. | | | | | | - | | - | - |
| | Secondary Education, Kohima | | | | | | | | | |
| 13 | Council of Hr. Sec. Edn. Orissa | 59136 | - | - | 19504 | | 1.2 | 32.98 | _ | - |
| | Bhubaneshwar. | | | | | | | | | |
| 14 | Punjab Board of School Edu. | 26705 | 0 | 26705 | 13610 | 0 | 13610 | 50.96 | - | 50.9 |
| 15 | Board of Sec. Edu. Rajasthan. | 15758 | 9311 | 6447 | 8368 | 5253 | 3115 | | 56.42 | 48.3 |
| 16 | Bd.of Hr.Sec.& Sec. Exams,TN | | - | - | | | | | - | 100 |
| 17 | Tripura Board of Sec.Education | | | 42 | | - | | - | E, E | ÷ _ |
| 18 | West Bengal Council of Hr.Sec. | | - | - | | - | - | - | | - |
| | Education. | | | | | | | | | |
| 19 | Central Board of Sec.Edu. N.D. | | | 1.0 | - | - | - | - | | - |
| 20 | Council for Indian School Cert. | 214 | 214 | 0 | 185 | 185 | 0 | 86.45 | 86.45 | |
| | Exam. New Delhi. | | | | | | | | | |
| | TOTAL: | 418883 | 161033 | 156745 | 134641 | 301 7/9 | 56222 | 32.14 | 18.74 | 35.8 |

Results of High School, Higher Secondary & Intermediate/PUC Examinations, 1993 & 1994

ų,

.

| | | (ANNU | IAL & | SUPPLEN | 1ENTA | RY) (SC | HEDUL | ED CAS | STES) | |
|-------|---------------------------------|---------|-------|---------|---|---------|--------|---------|-------|----------|
| S.No. | Name of the Board | No. | Appea | red | No | . Pass | ed | Pa | ss %a | ge |
| | | Boys | Girls | Total | Boys | Girls | Total | Boys | Girls | |
| 1 | 2 | 3 | 4 | 5 | 6 | 7 | 8 | 9 | 10 | 11 |
| 1 | Assam Hr.Sec.Edn.Council, | 20477 | 16233 | 36710 | 5743 | 3171 | 8914 | 28.05 | 19.53 | 24.28 |
| | Guwahati. | | | | | | | | | |
| 2 | Goa Board of Sec.&Hr.SecEdu. | * | - | - | - | | - | - | - | - |
| 3 | Bihar Intermediate Edu. Council | | - | - | - | - | - | - | - | - |
| 4 | Gujarat Hr. Sec. Edu. Board | | - | - | - | - | - | - | - | - |
| 5 | Board of School Edu. Haryana | 12884 | 2005 | 14889 | 1146 | 206 | 1352 | 8.89 | 10.27 | 9.08 |
| 6 | H.P. Board of School Edu. | 4512 | 2516 | 7028 | 1483 | 837 | 2320 | 32.87 | 33.27 | 33.01 |
| 7 | J&K Board of School Edu. | | | | ,,,,,,,,,,,,,,,,,,,,,,,,,,,,,,,,,,,,,,, | | | - | | |
| 8 | Board of Sec.Exam., Kerala | _ | - | | | | | - | | 4 |
| 9 | Board of Sec. Edu. (M.P.) | 29331 | 5690 | 35021 | 13718 | 3111 | 16829 | 46.77 | 54.67 | 48.05 |
| 10 | Maharashtra State Board of | 77382 | 33163 | 110545 | 33840 | 17936 | 51776 | 43.73 | 54.08 | 46.84 |
| 10 | Sec./Hr. Sec. Education. | 11302 | 33103 | 110545 | 33040 | 17930 | 51770 | 43.73 | 34.00 | 40.04 |
| 11 | Board of Sec. Edu. Manipur | - | | | - | | - | _ | 2 | - |
| 12 | Nagaland Board of Sec.& Hr. | | | | _ | - | | - 02-b- | - | |
| | Secondary Education, Kohima | | | | | | | | | |
| 13 | Council of Hr. Sec. Edn. Orissa | | | | | | | | - | |
| 15 | Bhubaneshwar. | - | | | - | | | | | |
| 14 | Punjab Board of School Edu. | 30630 | 4670 | 35300 | 13972 | 2400 | 16372 | 45.62 | 51.39 | 46.38 |
| 15 | Board of Sec. Edu. Rajasthan. | 23144 | 2165 | 25309 | 8075 | 970 | 9045 | 34.89 | 44.80 | 35.74 |
| 16 | Bd.of Hr.Sec.& Sec. Exams,TN | 29133 | 20254 | 49387 | 14109 | 11237 | 25346 | 48.43 | | 51.32 |
| | | | | | | | | | | |
| 17 | Tripura Board of Sec.Education | - | - | - | | • | | | - | <u> </u> |
| 18 | West Bengal Council of Hr.Sec. | | | | | | 0.40 | | | |
| | Education. | <u></u> | | | | | | | | |
| 19 | Central Board of Sec.Edu. N.D. | 7191 | 4277 | 11468 | 4006 | 2792 | 6798 | 55.71 | 65.28 | 59.28 |
| 20 | Council for Indian School Cert. | - | • | - | - | | | - | - | |
| | Exam. New Delhi. | | | | | | | | | |
| | TOTAL: | 234684 | 90973 | 325657 | 96092 | 42660 | 138752 | 40.95 | 46.89 | 42.61 |

| | | | | (Regula | ar & Priv | vate) (Sc | heduled | Castes |) | |
|-------|---------------------------------|---------------|---------|---------|--------------|--------------|---------|--------|----------------|--------------|
| | | No. | Appea | red | No | . Passe | əd | Pa | ss %a | ge |
| S.No. | Name of the Board | Total | Regular | Private | Total | Regular | Private | Total | Regular | Frivate |
| 1 | 2 | 3 | 4 | 5 | 6 | 7 | 8 | 9 | 10 | 11 |
| 1 | Assam Hr.Sec.Edn.Council, | 36710 | 14476 | 22234 | 8914 | 5032 | 3882 | 24.28 | 34.76 | 7.4 |
| | Guwahati. | | | | | | | | | |
| 2 | Goa Board of Sec.&Hr.SecEdu. | | - | | | - | - | | | |
| 3 | Bihar Intermediate Edn.Council | _ | - | - | - | | - | - | - | - |
| 4 | Gujarat Hr. Sec. Edu. Board | - | | - | • | - | - | | | - |
| 5 | Board of School Edu. Haryana | 14889 | 7655 | 7234 | 1352 | 335 | 1017 | 9.08 | 4.38 | 14.0 |
| 6 | H.P. Board of School Edu. | 7028 | 3186 | 3842 | 2320 | 1134 | 1186 | 33.01 | 35.59 | 30. 8 |
| 7 | J&K Board of School Edu. | - | - | | - | - | - | - | - | - |
| 8 | Board of Sec.Exam., Kerala | | - | - | | - | - | 12g | - | ÷. |
| 9 | Board of Sec. Edu. (M.P.) | 35021 | 27048 | 7973 | 16829 | 14205 | 2624 | 48.05 | 52.52 | 32.9 |
| 10 | Maharashtra State Board of | 110545 | 108633 | 1912 | 51776 | 50807 | 969 | 46.84 | 46.77 | 50.6 |
| | Sec./Hr. Sec. Education. | | | | | | | | | |
| 11 | Board of Sec. Edu. Manipur | | - | - | - | (-) | - | - | C 49 | |
| 12 | Nagaland Board of Sec.& Hr. | - | - | | - | - | ! | | - | - |
| | Secondary Education, Kohima | | | | | | | | | |
| 13 | Council of Hr. Sec. Edn. Orlssa | - | - | - | - | - | - | - | - | - |
| | Bhubaneshwar. | | | | | | | | | |
| 14 | Punjab Board of School Edu. | 35 300 | 18703 | 16597 | 16372 | 9400 | 6972 | 46.38 | 50. 2 6 | 42.0 |
| 15 | Board of Sec. Edu. Rajasthan. | 25309 | 14223 | 11086 | 9045 | 6308 | 2737 | 35.74 | 44.35 | 24.6 |
| 16 | Bd.of Hr.Sec.& Sec. Exams,TN | 49387 | - | | 25346 | - | - | 51.32 | - | - |
| 17 | Tripura Board of Sec.Education | - | - | - | - | - | - | - | - | - |
| 18 | West Bengal Council of Hr.Sec. | - | - | - | | | - | | | |
| | Education. | | | _ | | | | | | |
| 19 | Central Board of Sec.Edu. N.D. | 11468 | 11468 | 0 | 6 798 | 6798 | 0 | 59.28 | 59.28 | - |
| 20 | Council for Indian School Cert. | - | - | | - | - | - | - | | |
| | Exam. New Delhi. | | | | | | | | | |
| | TOTAL: | 325657 | 205392 | 70878 | 138752 | 94019 | 19387 | 42.61 | 45.78 | 27.3 |

| | | (Annual | & Supp | olementa | ary) | | (SCH | EDULE |) TRIBI | ES) |
|-----|---------------------------------|---------|--------|----------|-------|---------|-------|-------|---------|-------|
| No. | Name of the Board | | Appea | | | . Passe | | | ss %a | ge |
| Ś | | Boys | | Total | Boys | Girls | Total | Boys | | Total |
| 1 | 2 | 3 | 4 | 5 | 6 | 7 | 8 | 9 | 10 | 11 |
| 1 | Assam Hr.Sec.Edn.Council, | 33956 | 26185 | 60141 | 7487 | 3850 | 11337 | 22.05 | 14.70 | 18.85 |
| | Guwahati. | | | | | | | | | |
| 2 | Goa Board of Sec.&Hr.SecEdu. | | - | 34.0 | | | | (•) | | - |
| 3 | Bihar Intermediate Edn.Council. | | - | - | - | - | | | - | - |
| 4 | Gujarat Hr. Sec. Edu. Board | | - | _ | - | - | | - | - | - |
| 5 | Board of School Edu. Haryana | 123 | 13 | 136 | 12 | 1 | 13 | 9.76 | 7.69 | 9.56 |
| 6 | H.P. Board of School Edu. | 1198 | 435 | 1633 | 387 | 121 | 508 | 32.30 | 27.82 | 31.11 |
| 7 | J&K Board of School Edu. | _ | - | - | | | | _ | _ | |
| 8 | Board of Sec.Exam., Kerala | - | | 2.0 | 44 | - | - | 0.40 | - | |
| 9 | Board of Sec. Edu. (M.P.) | 23358 | 4892 | 28250 | 11389 | 2693 | 14082 | 48.76 | 55.05 | 49.85 |
| 10 | Maharashtra State Board of | 26074 | 9573 | 35647 | 8835 | 3814 | 12649 | 33.88 | 39.84 | 35.48 |
| | Sec./Hr. Sec. Education. | | | | | | | | | |
| 11 | Board of Sec. Edu. Manipur | - | - | - | - | o | | - | - | |
| 12 | Nagaland Board of Sec.& Hr. | r Gir | | * 479 | 4 | - | - | - | | |
| | Secondary Education, Kohima | | | | | | 0 | | <u></u> | |
| 13 | Council of Hr. Sec. Edn. Orissa | | - | - | - | | - | - | - | |
| | Bhubaneshwar. | | | | | | | | | |
| 14 | Punjab Board of School Edu. | 217 | 80 | 297 | 81 | 32 | 113 | 37.33 | 40.00 | 38.05 |
| 15 | Board of Sec. Edu. Rajasthan. | 16950 | 975 | 17925 | 5286 | 362 | 5648 | 31.19 | 37.13 | 31.51 |
| 16 | Bd.of Hr.Sec.& Sec. Exams,TN | 892 | 537 | 1429 | 489 | 338 | 827 | 54.82 | 62.94 | 57.87 |
| 17 | Tripura Board of Sec.Education | - | - | 1. ÅL | - | 1 | - | 1 | - | |
| 18 | West Bengal Council of Hr.Sec. | - | - | 1 | - | - | | - | - | |
| | Education. | | | | | | | | | |
| 19 | Central Board of Sec.Edu. N.D. | 2964 | 1231 | 4195 | 1682 | 747 | 2429 | 56.75 | 60.68 | 57.9 |
| 20 | Council for Indian School Cert. | - | - | - | | | 1 | 1.20 | 1.20 | • |
| | Exam. New Delhi. | | | | | | | | | |
| | TOTAL: | 105732 | 43921 | 149653 | 35648 | 11958 | 47606 | 33.72 | 27.23 | 31.8 |

| | MINATION RESULTS OF BO | (Regula | | main strengthered like serve | | (SCHE | | | | |
|-------|---|---------|---------|------------------------------|-------|---------|---------|-------|---------|---------|
| | | | Appea | | | . Passe | | | iss %a | ge |
| S.No. | Name of the Board | Total | Regular | Private | Total | Regular | Private | Totai | Regular | Private |
| 1 | 2 | 3 | 4 | 5 | 6 | 7 | 8 | 9 | 10 | 11 |
| 1 | Assam Hr.Sec.Edn.Council, | 60141 | 21337 | 38804 | 11337 | 5832 | 5505 | 18.85 | 27.33 | 14.1 |
| | Guwahati. | | | | | | | | | |
| 2 | Goa Board of Sec.&Hr.SecEdu. | - | | - | | | - | | | |
| 3 | Bihar Intermediate Edn.Council. | - | - | - | - | - | - | | - | |
| 4 | Gujarat Hr. Sec. Edu. Board | - | - | - | | - | | - | - | - |
| 5 | Board of School Edu. Haryana | 136 | 14 | 122 | 13 | 2 | 11 | 9.56 | 14.29 | 9.0 |
| 6 | H.P. Board of School Edu. | 1633 | 608 | 1025 | 508 | 240 | 268 | 31.11 | 39.47 | 26.1 |
| 7 | J&K Board of School Edu. | _ | _ | _ | | - | - | | | |
| 8 | Board of Sec.Exam., Kerala | - | - | - | - | - | | - | - | |
| 9 | Board of Sec. Edu. (M.P.) | 28250 | 20961 | 7289 | 14082 | 11718 | 2364 | 49.85 | 55.90 | 32.4 |
| | | | | | | | | | | |
| 10 | Maharashtra State Board of Sec./Hr. Sec. Education. | 35647 | 35051 | 596 | 12649 | 12458 | 191 | 35.48 | 35.54 | 32.0 |
| 11 | Board of Sec. Edu. Manipur | | | - | | | - | | | |
| 12 | Nagaland Board of Sec.& Hr. | - | - | - | | | | | | |
| 14 | Secondary Education, Kohima | | | | | | - | - | | - |
| 13 | Council of Hr. Sec, Edn. Orissa | | | | - | | _ | - | - | |
| 10 | Bhubaneshwar. | | | | | | | | | |
| 14 | Punjab Board of School Edu. | 297 | 204 | 93 | 113 | 80 | 33 | 38.05 | 39.22 | 35.4 |
| 15 | Board of Sec. Edu. Rajasthan. | 17925 | 10047 | 7878 | | 3860 | 1788 | 31.51 | 38.42 | 22.7 |
| 16 | Bd.of Hr.Sec.& Sec. Exams,TN | 1429 | | | 827 | | | 57.87 | | |
| | | | - | | 021 | | | | - | - |
| 17 | Tripura Board of Sec.Education | | - | - | - | | | | | - |
| 18 | West Bengal Council of Hr.Sec. | - | - | - | - | - | - | | - | - |
| | Education. | | | | | | | | | |
| 19 | Central Board of Sec.Edu. N.D. | 4195 | 4195 | 0 | 2429 | 2429 | 0 | 57.90 | 57.90 | |
| 20 | Council for Indian School Cert. | • | - | - | - | | - | - | | |
| | Exam. New Delhi. TOTAL: | 149653 | 92417 | 55807 | 47606 | 36619 | 10160 | 31.81 | 39.62 | 18.2 |

ł

| | i na canada a cana ar a sana ar | • | ? - او جمع المحادث | | • ••••••• | | inter a | | TABL | . <u>E - 45</u> |
|-------|---------------------------------|-----------------|-----------------------|----------|--------------|---------|---------|----------------|-------|-----------------|
| EXAM | INATION RESULTS OF BOA | ARDS OF 1 | NTERME | DIATE/PR | E-UNIVE | RSITY E | | IATIO 4 (AN | |) |
| S.No. | Name of the Board | No. | Appear | red | No | . Passe | ed | Pa | iss % | age |
| ŝ | Name of the board | Boys | Girls | Total | Boys | Girls | Total | Boys | Girls | Total |
| 1 | 2 | 3 | 4 | 5 | 6 | 7 | 8 | 9 | 10 | 11 |
| 1 | Board of Intermediate Edn., | 252537 | 119042 | 371579 | 67174 | 41551 | 108725 | 26.60 | 34.90 | 29.26 |
| | Andhra Pradesh | | | | | | | | | |
| 2 | Board of Pre-University Edn., | 22 4 241 | 106459 | 330700 | 73828 | 50634 | 124462 | 32.92 | 47.56 | 37.64 |
| | Karnataka | | | | | | | | | |
| 3 | NEHU Controller of Exams, | 11972 | 7488 | 19460 | 5740 | 3985 | 9725 | 47.95 | 53.22 | 49.97 |
| | Meghalaya | | | | | | | | | |
| 4 | Madhyamik Shiksha | 518881 | 187224 | 706105 | 250229 | 131212 | 381441 | 48.22 | 70.08 | 54.02 |
| | Parishad, Uttar Pradesh. | | | | | | | | | |
| | TOTAL: | 1007631 | 420213 | 1427844 | 396971 | 227382 | 624353 | 39.40 | 54.11 | 43.73 |

| EXAI | MINATION RESULTS OF | BOARDS | OF INT | ERMEDI | ATE/PD | E-UNIV | FRSIT | Ļ | TABL | .E- 4 |
|-------|---|---------|---------|---------|--------------|-----------------|---------|-------|---------|--------------|
| | MINATION -1994 (ANN | | | | | | | | | |
| | | | Appear | | the court of | . Passe | ed | Pa | ass % | ace |
| S.No. | Name of the Board | Total | Regular | Private | Total | Regular | Private | Total | Regular | 1 |
| 1 | 2 | 3 | 4 | 5 | 6 | 7 | 8 | 9 | 10 | 11 |
| 1 | Board of Intermediate Edn., Andhra Pradesh | 371579 | 233890 | 137689 | 108725 | 87673 | 21052 | 29.26 | 37.48 | 15.2 |
| 2 | Board of Pre-University Edn., Karnataka | 330700 | | | 124462 | - | - | 37.64 | - | - 20 |
| 3, | NEHU Controller of Exams, | 19460 | 1795-1- | | 9725 | 8797 | 928 | 49.97 | 49.01 | 61.5 |
| 4 | Madhyamik Shiksha Parishad, Uttar Pradesh. | 706105 | 449887 | 256218 | 381441 | 2 84 176 | 97265 | 54.02 | 63.17 | 17.9 |
| | TOTAL: | 1427844 | 701728 | 395416 | 624353 | 380646 | 110245 | 42 72 | EA 24 | 30 .1 |
| | | | | | | | | | | |
| | | | | | | | | | | |
| | | | | | | | | | | |
| | | | | | | | | | | |
| | ومعتقد والمتحية والمتعالي والمراجع | | | 94 - | | | | | | |
| | The second second second | | | NI T | | | | | | |

TABLE - 47

EXAMINATION RESULTS OF BOARDS OF INTERMEDIATE/PRE-UNIVERSITY

EXAMINATION - 1994 (ANNUAL) - DIVISION-WISE

| 5.No. | Name of the Board | Total | 0 | VISION | Percentage | | | |
|-------|-------------------------------|--------|-------|----------------|------------|-------|------------|-------|
| | | Passed | 1 | 11 | III | 1 | 11 | 111 |
| 1 | 2 | 3 | 4 | 5 | 6 | 7 | 8 | 9 |
| 1 | Board of Intermediate Edn., | 108725 | - | - | - | - | - 1 | |
| | Andhra Pradesh | | | | | | | |
| 2 | Board of Pre-University Edn., | 124462 | - | - | - | - | - | - |
| | Karnataka | | | | | | | |
| 3 | NEHU Controller of Exams, | 9725 | - | - | - | ()-1) | - | - |
| | Meghalaya | | | | | | | |
| 4 | Madhyamik Shiksha | 381441 | 26935 | 2129 40 | 141566 | 7.06 | 55.83 | 37.11 |
| | Parishad, Uttar Pradesh. | | | | # | | | |
| | TOTAL: | 624353 | - | - | - | - | - | - |

| XAN | MINATION RESULTS OF I MINATION - 1994 (SUPP | | 1 | ERMEDIA | ATE/PRE | -UNIV | ERSIT | Y | | |
|----------|--|--------|---------------|---------|------------|-------|-------|-----------|-------|-------|
| | Name of the Board | | Appear | ed | No. Passed | | | Pass %age | | |
| S.No. | Name of the board | Boys | Girls | Total | Boys | Girls | Total | 1 | T 1 | |
| 1 | 2 | 3 | 4 | 5 | 6 | 7 | 8 | 9 | 10 | 11 |
| 1 | Board of Intermediate Edn., | | -G-0 | - | - | 647 | | - | - | - |
| | Andhra Pradesh | | | | | | | - | | |
| 2 | Board of Pre-University Edn., Karnataka | 104209 | 3 9384 | 143593 | 25679 | 12753 | 38432 | 24.64 | 32.38 | 25.70 |
| 3 | NEHU Controller of Exams, | _ | | - | - | 2 | | | - | |
| | Meghalaya @ | | | | | | | | | |
| 4 | Madhyamik Shiksha | 2 | | - | | - | - | - | - | |
| <u>.</u> | Parishad, Uttar Pradesh. @ | | | | | | | | | |
| | TOTAL: | 104209 | 39384 | 143593 | 25679 | 12753 | 38432 | 24.64 | 32.38 | 26.76 |
| | | | ę | | | | | | | |
| | | | | | | | | | | |
| | | | | | | | | | | |
| | | | | | | | | | | |
| | | | | | | | | | | |

•

| EXA1 | MINATION RESULTS OF I | BOARDS | OF INT | ERMEDI | ATE/PRE | -UNIV | ERSIT | L Y | | <u>.E - 49</u> |
|------|-------------------------------|--------|--------|---------------------------------------|---------|---------|-------|--------|----------------|----------------|
| | MINATION -1994 (ANN | | | · · · · · · · · · · · · · · · · · · · | - | | | | | |
| No. | Name of the Board | No. | Appear | ed | No | . Passe | d | Pa | ass %i | age |
| S. | Hume of the Board | Boys | Girls | Total | Boys | Girls | Total | Boys | Girls | Total |
| 1 | 2 | 3 | 4 | 5 | 6 | 7 | 8 | 9 | 10 | 11 |
| 1 | Board of Intermediate Edn., | 40007 | 15157 | 55164 | 5240 | 2732 | 7972 | 13.10 | 1 8 .02 | 14.45 |
| | Andhra Pradesh | | | | | | | | | |
| 2 | Board of Pre-University Edn., | (a.) | - | 74975 | - | - | 18156 | - | | 24.22 |
| | Karnataka | | | | | | | | | |
| 3 | NEHU Controller of Exams, | 55 | 24 | 79 | 39 | 16 | 55 | 70.91 | 66.67 | 69.62 |
| | Meghalaya | | | | | | | | | |
| 4 | Madhyamik Shiksha | 56723 | 9395 | 66118 | 25072 | 5801 | 30873 | 44.20 | 61.75 | 46.69 |
| | Parishad, Uttar Pradesh. | | | | | | | | | |
| | TOTAL: | 96785 | 24576 | 196336 | 30351 | 8549 | 57056 | 31.36 | 34.79 | 29.06 |

| | 1 | | | 1 | | | | | TABL | E - 50 |
|-------|-------------------------------|-------------------------|----------|----------|---------|---------|---------|-------|---------|---------|
| EXAN | MINATION RESULTS OF | BOARDS | OF INT | ERMEDI | ATE/PRE | | ERSIT | (| | |
| EXAN | MINATION -1994 (ANN | UAL) (Re | egular & | Private) | (SCHED | LILED C | CASTES | 5) | | |
| | | No. Appeared No. Passed | | | | d | Pa | iss%i | ge | |
| S.No. | Name of the Board | Total | Regular | Private | Total | Regular | Private | Total | Regular | Private |
| 1 | 2 | 3 | 4 | 5 | 6 | 7 | 8 | 9 | 11 | 11 |
| 1 | Board of Intermediate Edn., | 55164 | 30005 | 25159 | 7972 | 5158 | 2814 | 14.45 | 17.19 | 11.18 |
| | Andhra Pradesh | | | | | | | 0 | i. | |
| 2 | Board of Pre-University Edn., | 74975 | | - | 18156 | - | | 24.22 | | |
| | Karnataka | | | | | | 2 | | | |
| 3 | NEHU Controller of Exams, | 79 | 67 | 12 | 55 | 48 | 7 | 69.62 | 71.34 | 58.33 |
| | Meghalaya | | | | | | | | | - |
| 4 | Madhyamik Shiksha | 66118 | 41763 | 24355 | 30873 | 23023 | 7850 | 46.69 | 55. 3 | 32.23 |
| | Parishad, Uttar Pradesh. | | | | | | | | 3-0 | dan s |
| 1. 1. | TOTAL: | 196336 | 71635 | 49526 | 57056 | 28229 | 10671 | 29.06 | 39.:0 | 21.55 |

| Š | MINATION - 1994 (ANN | | Appear | 1 | | Passe | d | Pa | iss % | ade |
|-----|-------------------------------|-------|--------|----------------|------|-------|-------|-------|-------|-------|
| S.N | Name of the Board | Boys | Girls | Total | Boys | Girls | Total | | | |
| 1 | 2 | 3 | 4 | 5 | 6 | 7 | 8 | 9 | 10 | 11 |
| 1 | Board of Intermediate Edn., | 9572 | 1793 | 11 3 65 | 1304 | 314 | 1618 | 13.62 | 17.51 | 14.24 |
| | Andhra Pradesh | | | | | 1.5 | | | | |
| 2 | Board of Pre-University Edn., | d-0 | - | 16677 | - 10 | - | 4865 | - | - | 29.17 |
| | Karnataka | | | | | | | | | |
| 3 | NEHU Controller of Exams, | 10603 | 6310 | 16913 | 4926 | 3310 | 8236 | 46.46 | 52.46 | 48.70 |
| | Meghalaya | | | | | | | | | |
| 4 | Madhyamik Shiksha | 2043 | 612 | 2655 | 916 | 354 | 1270 | 44.84 | 57.84 | 47.83 |
| | Parishad, Uttar Pradesh. | | | | | ÷. | | | | |
| | TOTAL: | 22218 | 8715 | 47610 | 7146 | 3978 | 15989 | 32.16 | 45.65 | 33.58 |

A Side L

| 0 1 1 Board Andhra | e of the Board 2 of Intermediate Edn., a Pradesh | 11365 | Appear ^{IE} ^{IE} ^{ID} ^{IE} ^{ID} ^{ID} ^{IE} ^{IE} ^{ID} ^{IE} ^{ID} ^{IE} ^{ID} ^{IE} ^{ID} ^{IE} ^{ID} ^{IE} ^{ID} ^{IE} ^{ID} | 2 Private | IETOL 6 | Passe | ° Private | Totai | Regular % | Private 6 |
|------------------------------|--|-------|--|-----------|------------|-------|-----------|-------|-----------|-----------|
| 1 Board Andhra 2 Board | of Intermediate Edn., | | 4 | 1 | 6 | | | | | |
| Andhra 2 Board | | 11365 | | 1 | | | 0 | 9 | 10 | 111 |
| | and the second | | 6402 | 4963 | 1618 | 1078 | 540 | 1424 | 16.84 | 10.).88 |
| | of Pre-University Edn., aka | 16677 | - | - | 4865 | - | - | 29.17 | | |
| 3 NEHU Megha | Controller of Exams, | 16913 | 15747 | 1166 | 8236 | 7530 | 706 | 48.70 | 47.82 | 60)5 |
| 4 Madhy | vamik Shiksha ad, Uttar Pradesh. | 2655 | 1629 | 1026 | 1270 | 899 | 371 | 47.83 | 55.19 | 36.3.1 |
| : | TOTAL: | 47610 | 23778 | 7155 | 15989 | 9507 | 1617 | 33.58 | 39.98 | 22.1.6 |

è

| CONTRACTOR AND | |
|--|---|
| the second of Bullow and the second | 1 |
| and a diministration | |
| UN OF THE OFICE OF THE | |
| 1 - 10010 m 10100 | |
| DOC, No | |
| Dete as an an an an an an an an and an and | |

.

Results of High School, Higher Secondary & Intermediate/PUC Examinations, 1993 & 1994

NIEPA DC

D10136