# **ANNUAL REPORT 2012-2013**



# **University Grants Commission**

Bahadur Shah Zafar Marg, New Delhi-110 002 (INDIA) (Website: www.ugc.ac.in)

# Commission Members of UGC During 2012-2013

#### Chairman

Prof. Ved Prakash\*

## Vice-Chairman

Prof. Ved Prakash\*\*

#### **Members**

- 1. Sh. Ashok Thakur\*\*\*
- 2. Mrs. Anjuly Chib Duggal
- 3. Prof. Achyutananda Samanta
- 4. Prof. (Dr.) Seyed E. Hasnain
- 5. Prof. Meenakshi Gopinath
- 6. Dr. Indu Shahani
- 7. Prof. Yogendra Yadav
- 8. Dr. V. S. Chauhan
- 9. Prof. D. Narasimha Reddy
- 10. Prof. M.M. Ansari#

## **Secretary**

- Dr. N.A. Kazmi##
- Dr. Akhilesh Gupta###

<sup>\*</sup> w.e.f. 18th January, 2013

<sup>\*\*</sup> upto 17<sup>th</sup> January, 2013

<sup>\*\*\*</sup> w.e.f. 30th May, 2012

<sup>#</sup> w.e.f. 6th August, 2012

<sup>##</sup> upto 2<sup>nd</sup> November, 2012

<sup>###</sup> w.e.f. 2<sup>nd</sup> November, 2012

Printed & Published by : Secretary, University Grants Commission

Bahadurshah Zafar Marg, New Delhi - 110 002

Designed and Printed by : M/s Jeewan Offset Press

18/36, Street No. 5, Railway Line Side, Anand Parbat Industrial Area,

New Rohtak Road, New Delhi - 110 005

Tel.: 9873870464 | E-mail : jewanpress@gmail.com

# **Present Commission Members of University Grants Commission**

#### Chairman

Prof. Ved Prakash

#### Vice-Chairman

Prof. H. Devaraj

### **Members**

Sh. Ashok Thakur Secretary, Deptt. of Secondary & Higher Education,

Ministry of Human Resource Development, New Delhi-110001

Mrs Anjuly Chib Duggal Additional Secretary, Department of Expenditure,

Ministry of Finance, New Delhi - 110001

Prof. Achyutananda Samanta Professor in Chemistry, Kalinga Institute of Industrial Technology,

Bhubaneswar (Orrisa)

Prof. Dr. Seyed E. Hasnain Professor, Kusuma School of Biological Sciences, IIT Delhi,

Hauz Khas, New Delhi-110016

Prof. Meenakshi Gopinath Principal, Lady Shri Ram College, New Delhi-110024

**Dr. Indu Shahani** Principal, HR College of Commerce & Economics, 123,

Dinshaw Wachha Road, Churchgate, Mumbai-400020

Dr. V. S. Chauhan Director, International Centre for Genetic Engineering and

Bio-technology (ICGEB) Aruna Asaf Ali Marg, New Delhi-110 067

Prof. D. Narasimha Reddy Chairman, Recruitment & Assessment Centre, DRDO, Ministry of Defence,

Government of India, Lucknow Road, Timarpur Delhi-110 054

Prof. M.M.Ansari Economist, Former CIC & Interlocutor for J & K, Govt. of India, 1068,

Rajnigandha Apartments, Plot-4, Sector-10, Dwarka, New Delhi-110 075

Prof. S.G. Dhande 58 Buena Monte, Panchavati, Pashan, Pune MH-411008

#### **Secretary**

Dr. Akhilesh Gupta

# **CONTENTS**

			Pa	ige Number(s)
Fore	word			xi
Exe	cutive Su	mmary	/	1
1.	Introdu	ction		26
	1.1	Lege	end	26
	1.1(a)	Role	e and Organization of UGC	26
	1.2	Abo	ut Twelfth Plan	28
	1.3	Spe	cial Cells Functioning in the UGC	30
		(a)	Right to Information Act (RIA) Cell	30
		(b)	Pay Scale Cell	31
		(c)	SC/ST/OBC Cell	32
		(d)	Minorities Cell	32
		(e)	Vigilance Cell	32
		(f)	Legal Cell	33
		(g)	Desk: Parliament Matters	33
		(h)	Internal Audit Cell	33
		(i)	Cell against Malpractices	34
		(j)	Cell against Sexual Harassment of Women at work place	34
		(k)	Anti-Ragging Cell	34
	1.4	Publ	lications	37
	1.5	Bud	get and Finances of UGC	38
	1.6	Join	t Cadre Review Committee (JCRC) for Central and Deemed to be Universitie	es 40
	1.7	Majo	or Decisions during the Year	42
2.	Growth	of Hi	gher Education System: Some Statistics	48
	2.1	Insti	itutions	48
	2.2	Stud	dents Enrolment	56
	2.3	Facu	ulty Strenath	57

	2.4	Research Degrees	57
	2.5	Growth in Enrolment of Women in Higher Education	58
	2.6	Distribution of Women Enrolment by State and Faculty	58
	2.7	Women Colleges	59
3.	Develop	oment (Plan) and Maintenance (Non-Plan) Assistance to Universities	73
	3.1	Assistance to Universities	73
		(A) Central Universities	73
		(B) State Universities	90
		(C) Deemed to be Universities	99
4.	Develop	oment (Plan) and Maintenance (Non-Plan) Assistance to Colleges	104
	4.1	Thrust of Eleventh and Twelfth Plan for the Development of Colleges	104
	4.2	Colleges Recognized by UGC for Financial Assistance	106
	4.3	Grants to Colleges by the UGC Regional Offices	106
	4.4	Scheme-wise position of Release of Grants by the UGC Regional Offices	108
	4.5	Grants to Delhi Colleges and Constituent Colleges of Banaras Hindu University	128
	4.6	Establishment of New Model Degree Colleges in Educational Backward Districts (EBD) with Low GER	129
	4.7	Instrumentation Maintenance Facility in Colleges	130
5.	Quality	and Excellence	132
	5.1	Universities with Potential for Excellence (UPE)	132
	5.2	Colleges with Potential for Excellence (CPE)	135
	5.3	Centres with Potential for Excellence in a Particular Area (CPEPA)	136
	5.4	Establishment of New Centres/Institutes	138
	5.5	Special Assistance Programme (SAP)	138
	5.6	Innovative Programme – Teaching and Research in Emerging & Inter-disciplinary Areas	142
	5.7	Autonomous Colleges	142
	5.8	Academic Staff Colleges (ASC)	146
	5.9	Promotion of Rajbhasha (Hindi)	147

	5.10	Bilateral Cultural Exchange Programme and Educational Exchange Programmes	149
	5.11	National Education Testing (NET) for Development of Human Resource for Teaching and Research	155
	5.12	Travel Grant	160
	5.13	Inter-University Centres (IUCs)	161
	5.14	Career Advancement Scheme (CAS)	164
	5.15	UGC National Hari Om Ashram Trust, Swami Pranavananda Saraswati and Veda Vyas Sanskrit Awards	164
6.	Promot	ion of Research	166
	6.1	Research Projects for Teachers: Major and Minor	166
	6.2	Research Awards for Teachers	168
	6.3	Emeritus Fellowships	168
	6.4	Research Workshops,/Seminars/ Symposia & Conferences	169
	6.5	Junior Research Fellowships (JRFs) and Research Associateships (RAs) for Foreign Nationals	169
	6.6	Junior Research Fellowships for Indian Nationals	170
	6.7	Rajiv Gandhi National Fellowships for SC/ST	171
	6.8	Post-Doctoral Fellowships for SC/ST	172
	6.9	Post-Graduate Scholarships for SC/ST Students in Professional Courses	172
	6.10	Research Scientists (Pre-revised)	173
	6.11	Post-Doctoral Fellowships for Women	173
	6.12	PG Scholarships to GATE Qualified Students of M.E. / M.Tech. / M.Pharma	174
	6.13	Indira Gandhi Post-Graduate Scholarships for Single Girl Child	174
	6.14	Post-Graduate Merit Scholarship for University Rank Holders at Undergraduate Level	176
	6.15	Maulana Azad National Fellowship for Minority Students	179
	6.16	Status of Implementation of the Recommendation of the Empowered Committee for Basic Scientific Research in Indian Universities	181
	6.17	Networking Research Centres : Summer-Winter School	182
	6.18	Single Girl Child Fellowship Scheme	183

	6.19	Dr. D.S. Kothari Post-doctoral Fellowships	183
	6.20	Research Fellowships in Sciences for Meritorious Students	184
	6.21	Operation Faculty Recharge: Initiative of Augmenting the Research and Teaching Resources of Universities	185
	6.22	UGC-BSR Faculty Fellowship Scheme	185
	6.23	One-Time Grant to Teachers under BSR Programme	186
	6.24	Start up Grant for Newly Recruited Faculty	187
7.	Gender	and Social Equity	188
	7.1	Development of Women's Studies in Indian Universities and Colleges	188
	7.2	Special Scheme for Construction of Women Hostels	189
	7.3	Capacity building of Women Managers in Higher Education	190
	7.4	Establishment of Special SC/ST Cells in Universities	191
	7.5	Facilities for Persons with Disabilities	193
8.	Relevant	t and Value based Education	195
	8.1	Introduction of Career Oriented Courses in Universities and Colleges	195
	8.2	Area Study Centres in Universities	196
	8.3	Establishment of Centres in Universities for Study of Social Exclusion and Inclusive Policy	197
	8.4	Special Studies on Epoch Making Social Thinkers of India	199
	8.5	Life-long Learning and Extension Programme	200
	8.6	Human Rights Education (HRE)	201
9.	Integrati	on of Information and Communication Technologies	203
	9.1	Establishing / Upgradation of Computer Centres in Universities	203
	9.2	Development Assistance for Upgradation of Existing and New Management Departments	204
	9.3	Production of Courseware E-Content for Postgraduate Subjects	205
10.	Governa	nce and Efficiency Improvement	207
	10.1	Incentives for Resource Mobilisation	207
l ist <i>c</i>	of Annend	lices	209

# **Foreword**

The publication of the Annual Report of the University Grants Commission (UGC) has been a regular feature since the inception of UGC in 1953.

The Annual Report for 2012-2013 provides not only the major initiatives taken by UGC as the apex body for coordinating and maintaining standards of higher education in the country but also highlights the initiatives undertaken by the UGC to promote the general development of universities and colleges culminating to enhancing access, equity, relevance and excellence.

During the first year of the XII Plan, the UGC has undertaken a number of new initiatives with a view to ensuring inclusive and qualitative expansion of higher education. I do hope that the data /information provided in this Annual Report will be useful for the teachers, students, researchers, administrators and other stakeholders in higher education.

I would like to take this opportunity to express my sincere thanks and gratitude to all the members of the Commission for their unstinted support in carrying forward the agenda of the UGC.

I would also like to take this opportunity to acknowledge the valuable contributions made by my colleagues in bringing the annual report in the present form. Feedback for improving the contents of the Annual Report would be more than welcome.

New Delhi

Prof. Ved Prakash

Chairman

# Executive Summary: 2012-2013

The Executive Summary of the UGC Annual Report 2012-2013 encapsulates not only the activities of UGC to achieve its mandatory objectives but also physical targets achieved under its various schemes/programmes and the expenditure entailed on the same besides the statistical growth in the higher education sector.

- The UGC functions through various Bureaus and Cells. The reports of various activities of these during the year under reporting are reproduced below.
- As many as 10249 applications and 592 appeals had been received and disposed off by RIA Cell of UGC during 2012-2013 and ₹ 1,13,443/- were collected as RTI fee and 96,502/- as additional fee.
- The Pay Scale Cell which is entrusted with the responsibility of co-ordinating the work of Pay Review Committee for teachers and resolving matters relating to pay scales and service conditions of teachers in Universities and Colleges, had got circulated the regulations regarding minimum qualifications for appointment of teachers and other academic staff and appointment of UGC Observers to oversee the process of selection/promotion of Readers to Professors.
- The SC/ST/OBC Cell of UGC has been monitoring the effective implementation of the Reservation Policy for SC/ST/OBC in admissions and appointments in the university system.
- The Minority Cell which was set up in 2008, deals with the issues related to Minorities such as according Deemed University status and providing affiliation to Minorities institutions etc. The Cell is strengthened with by employing Group 'A' and Group 'B' officers for discharging the functions of the Cell.
- The Vigilance Cell of UGC received as many as 300 complaints from CVC (17), MHRD (34), CBI (4) and 245 from various Universities & Colleges and other agencies during the reporting year and the complaints of sensitive nature were placed before the Enquiry Committee and action was initiated according to the recommendations of the Committee.
- The UGC had been impleaded in as many as 1034 cases filed in various courts of India during 2012-13 and an expenditure of ₹ 224.0 lakhs was incurred on the bills of advocates as compared to ₹75.85 lakhs in the previous year.
- The Desk-Parliament had received as many as 533 Parliament Questions during 2012-13 as compared to 488 in the previous year. The number of stared question was 53 out of which 7 questions had been under assurance and the rest had been disposed off.
- The Cell against Malpractices which deals with the menace of existence and mushrooming of Fake Universities and degrees has identified a total of 21 institutions and initiated action on them. The number of institutions varies with addition/deletion of the names of certain institutions based on the concrete actions of UGC. The UGC issued public notice/press release for awareness of public/students

in newspapers at the beginning of academic session, cautioning the aspiring students not to seek admission in fake institutions.

- No complaint was received by the Cell against Harassment of Women at workplace from any woman official of UGC during the reporting year.
- The Anti-Ragging Cell which was set up in 2008 is responsible for eradicating the menace of ragging from higher educational institutions. All higher education institutions have been asked to follow the UGC regulations with regard to ragging. A nation wide 24X7 toll-free anti-ragging help line 1800-180-5522 has been established with call centre facilities in 12 languages. An anti-ragging web portal is also being developed. During the reporting year, 69 complaints were received from various colleges/universities and the concerned institutions were asked to take action on the complaints and send the action taken report to UGC. Ever since the inception of helpline to till 31.03.2013, the number of cases where action taken was reported by the institutions is 38.
- As many as 13 publications including UGC Annual Report have been published /printed by the Publication Bureau of UGC and an expenditure of 7.11 lakhs was incurred during the reporting year.

# **UGC**: Significant Decisions during the year

In discharge of its cardinal function of coordinating and maintaining standards of higher education, and for realization of the goals of the XII Plan, the UGC has taken several measures during the first year of the XII Plan (2012-2013).

## UGC (Establishment of Mechanism for Grievance Redressal) Regulations, 2012

The UGC regulations on grievance redressal are now in place. These regulations make it mandatory for every university and institution to set up effective mechanism for prompt and timely redressal of grievances of the students. The regulations also provide for appointment of an Ombudsman to look into the complaints of the students.

### UGC (Promotion of Equity in Higher Educational Institutions) Regulations, 2012

Similarly the UGC (Promotion of Equity in Higher Educational Institutions) Regulations, 2012 ensures that there is no discrimination against any student on the basis of caste, creed, religion, community or language and to ensure strict implementation of the reservation policy of the government of India.

#### Guidelines for Students' Entitlement

The guidelines on Students entitlements have been notified separately. These guidelines have been issued by UGC to help students, teachers, administrators and institutions understand the minimum entitlements of the students.

#### UGC (Mandatory Assessment and Accreditation of Institutions) Regulations, 2012

Through regulations, it is mandatory for every university and other institutions of higher education to get themselves assessed and accredited by NAAC or any other agency identified by the UGC.

- UGC (Promotion and Maintenance of Standards of Academic Collaboration between Indian and Foreign Education Institutions) Regulation, 2012.
  - In order to formalize and to put in place an effective mechanism for collaboration between Indian and foreign higher educational institutions, the UGC has recently "UGC (Promotion and Maintenance of Standards of Academic Collaboration between Indian and Foreign Education Institutions) Regulation, 2012.". The Regulation will ensure that only reputed Foreign institutions collaborate with their Indian counterparts, which will benefit the Indian Institutions.
- UGC issued the 1<sup>st</sup> amendment (Regulation 2011) regarding UGC Regulations on Minimum qualifications for appointment of Teachers and other Academic Staff in Universities and colleges and measure for the maintenance of standards in Higher Education, 2010.
  - Secondly, the introduction of API scoring through the PBAS methodology stipulated in the Regulation 2010 in recruitment and promotion of teachers and other academic cadre increases the suitability and competence of teachers in this profession.
- UGC considered the recommendation of the Expert Committee for specification of B.Voc. Degree and approved its inclusion under Section 22 of the UGC Act, 1956.
- The regulatory functions with regard to Distance Education programmes in higher education have now been entrusted with the University Grants Commission. The Distance Education Council which was the erstwhile regulator of Distance Education programmes, has been dissolved and all regulatory functions are now looked after by the UGC.
- Allocated ₹ 25 crores for a period of 5 years for the execution of the Joint Obama-Singh 21<sup>st</sup> Century Knowledge Initiative (OSI) Programme. The Commission also approved the action taken in inviting the proposals from Indian side and final award of four (4) proposals in the first year of OSI Programme.
  - The Commission further approved the award of 300 Post Doctoral Fellowships to Indian Scholars for studying in US as per the time schedule decided upon.
  - It was further decided that since a lot of bilateral and multi-lateral cooperation's are being envisaged in the near future with various countries, UGC may suitably enhance the budgetary allocation to support bilateral & multilateral activities during the XII Plan.
- Approved the UGC (Prevention of caste based Discrimination/Harassment/Victimization and Promotion of Equality in Higher Educational Institutions) Regulations, 2012.
- Decided to accept the recommendations of the UGC Expert Committee for upgrading Department of Defence and Strategic Studies to Departments of National Security Studies, as per the advice of the Expert Committee set up by the M/HRD. The Commission further decided that this activity may be supported during the XII Plan Period and report of the UGC Expert Committee may be posted on the UGC website. The Commission further decided that support to a maximum of 10 Universities may be done during the XII Plan Period.

- Considered the issue of extending all the XI Plan Schemes which are in operation now and decided to continue the same during the XII Plan till such time the new guidelines are finalized.
- Decided in the matter relating to UGC issuing a letter to State Private Universities and the subsequent inclusion of the State Private University in the list maintained by the UGC on its website. It was decided that the name of a State Private University be posted on UGC website after the University Act is examined by UGC and found to be as per the UGC norms. The information on UGC website should clearly indicate whether the university has been inspected by UGC, whether the university has submitted compliance of deficiencies pointed out by the UGC Committee, whether the compliance submitted has been accepted by UGC in addition to all other related information.

The Commission emphasized that all pending inspections to State Private Universities should be completed within six months time after the required information is received from the university. It was also decided that the criteria for nomination of experts on these committees should be laid down and a pool of experts should be created. All Commission Members agreed to send names of experts who could be nominated on such Visiting Committees to Private Universities.

Further decided that the following information with regard to Private Universities may be uploaded on the UGC Website:

- (a) No. of Private Universities included in the UGC list.
- (b) No. of Private Universities inspected by the UGC and approved by the Commission.
- (c) No. of Private Universities inspected, reports placed before the Commission but item deferred.
- (d) No. of Private Universities inspected, but reports could not be placed before the Commission.
- (e) No. of Private Universities where Committee has been constituted but yet to be visited.
- (f) No. of Private Universities which have not yet submitted the requisite information as requested by the UGC in prescribed format.
- (g) No. of Private Universities which have submitted the requisite information as requested by the UGC in the prescribed format but the bureau is yet process the case.
- Decided that UGC should take steps to invite online applications from colleges for inclusion under section 2(f) and 12(B) of the UGC Act, 1956. The information received from colleges should also be uploaded on UGC website so that objections, if any, to this information can be filed by the public. This would keep a check on colleges from giving incorrect information.
- Considered the report of the Expert Committee for establishing "Innovation Universities" and "Innovation Centres" in the country and agreed that a scheme on "Innovation Universities" may be instituted by the UGC during the XII Plan period. It was decided that a few universities may be selected from (a) the existing universities, which are publicly funded by Central/State Governments and (b) deemed to be universities classified under Category 'A' by the Tandon

Committee appointed by the MHRD. However, no grants would be released to self-financing deemed to be universities.

Agreed that the Centres with Potential for Excellence in a Particular Area (CPEPA) identified by UGC may be re-designated as "Centres with Potential for Excellence and Innovation" in the XII Plan and may be encouraged to work in new areas of knowledge through research and innovation.

Considered and gave in-principle approval to the guidelines for the scheme of Innovation Universities. It was decided that the Commission Members may send their comments within a week, which may be placed before the expert committee on Innovation Universities and Centres for their consideration and finalization of the guidelines.

Decided that this scheme should be extended to colleges also and separate guidelines may be prepared by the same committee for the college sector.

- Considered and approved, in principle, the guidelines for the scheme on Joint Appointment by Universities and Research Institutions. It was further decided that the Commission Members may send their comments within a week to Prof. Hasnain and Prof. D. N. Reddy for finalization of the guidelines. The Chairman, UGC was authorized to approve the revised guidelines and take necessary further action in the matter.
- Approved the establishment of Pt. Madan Mohan Malviya Chair in Banaras Hindu University on commemoration of 150th Birth Anniversary of Pt. Madan Mohan Malaviya Ji on the lines of Rajiv Gandhi Chair. It was decided that the Rajiv Gandhi Chair guidelines may be taken as model guidelines to be followed for establishment of Chairs in future.
  - It was further decided that the Banaras Hindu University may be asked to submit a detailed proposal on the model of Rajiv Gandhi Chairs.
- Approved introduction of One Year LL.M. Degree Programme only in such Universities/Institutions which have a Centre for Post-Graduate Legal Studies.
- Ratified the decision taken by the Chairman, UGC in conveying the UGC's approval for the establishment of Aligarh Muslim University Centers at Murshidabad (West Bengal) and Malapuram (Kerala). The Commission further decided that in future in such cases a note explaining the nature of urgency in approving such proposals may also be included.
- Approved of the creation of 200 posts under Faculty Recharge Programme and approved the same. The Commission further considered the Rules, Terms & Conditions and Tripartite MoA on Faculty Recharge Programme and approved the same.
- Approved the criteria and cut-off marks for NET examination for lectureship held in December, 2012 and approved the same. The Commission further decided that criteria and cut-off marks may be put on UGC website for the benefit of the students taking the examination. As indicated under item No. 1.01(b) (ii), the Commission decided to have a half-a-day meeting exclusively to discuss issues relating to NET examination in the month of January, 2013. It was further desired that DS (NET) may prepare a status note in this regard highlighting the issues involved.

- Further decided that e-certificate may be issued to the candidates immediately after the examination.
- Resolved to sanction proposal from the Meta University. The Commission further resolved that
  an analysis of feedback received from the existing model be made before its extension to other
  meta universities.

## **Finance Bureau**

 The Budget and receipt of Grant-in-Aid for the financial year 2012-13 was to the extent indicated below:

Table 1.1: Budget for the year 2012-2013

(₹ in crores)

S.N.	Budget head	Plan Allocation		Non-Plan Allocation	
		BE	RE	BE	RE
1.	General	6351.15	5639.19	4794.17	4722.96
	Total	6351.15	5639.19	4794.17	4722.96

Table 1.2: Grants received during 2012-2013 under Plan & Non-Plan (General)

(₹ in Crores)

S.N.	Grants Received from	Plan	Non-Plan
1.	MHRD, Shastri Bhawan, New Delhi (General)	4960.79	4686.78
2.	Ministry of social & Justice Empowerment, New Delhi	-	_
3.	Ministry of Tribal Affairs, New Delhi	45.00	_
4.	Ministry of Minority Affairs, New Delhi	66.00	_
	Total	5071.79	4686.78

- Out of the plan grants (₹ 5071.79 crores) released during 2012-13, 45.22% had gone to Central Universities, 2.42% to Deemed Universities, 22.96% to state universities and 6.77% to Colleges of State Universities.
- Out of the total Non-Plan grant (₹ 4686.78 crores) released during 2012-13, 65.83% had gone to Central Universities, 24.40% to colleges of Delhi and Banaras Hindu University, 5.28% to Deemed to be Universities.
- The Joint Cadre Review Committee (JCRC) for evolving uniform cadre structure and rationalization of pay scales, duties, qualifications of the posts of non-teaching staff (central and UGC maintained Deemed universities only) who are not covered under the pay Review Committee for teaching staff, had finalized its reports in respect of all 24 cadres and submitted to the Commission in 2011-12. The reports approved

by the Commission were sent to MHRD for its concurrence. The approved guidelines regarding implementation of ACP scheme in centrally funded institutions were also circulated.

Other highlights of the reporting year including execution of the Joint Obama-Singh 21<sup>st</sup> Century Knowledge Initiative (OSI) Programme, Prevention of caste based Discrimination/Harassment/Victimization and Promotion of Equality in Higher Educational Institutions Regulations, 2012, upgrading Department of Defence and Strategic Studies to Departments of National Security Studies etc. Important committees constituted and decisions, approvals & resolutions of the Commission have been indicated in Chapter-I. (1.8).

# 1. Growth of Higher Education System: Some Statistics

- The Commission is empowered under Section 12 (h) of the UGC Act to collect information on all such matters relating to University education in India and other countries as it thinks fit.
- At the time of Independence of India, there were only 20 Universities and 500 Colleges in the country with 2.1 lakes students in higher education. The numbers now have increased to 30 times in the case of the Universities, 74 times in the case of Colleges and the students enrolment has gone up to over 100 times in the formal system of higher education in comparison to the figures at the time of independence.
- As on 31.03.2013, the number of Universities had gone up to 624 universities (44 Central, 286 State, 151 State Private, 129 Deemed to be Universities, four Institutions established under State Legislation) and 37,204 colleges in the Higher Education sector. So far as the number of universities in states is concerned, Tamil Nadu tops the list with 79 universities, followed by Uttar Pradesh (56), Rajasthan (56), Andhra Pradesh (43), etc. It is observed from the list that there is an uneven establishment of universities in the states.
- During the reporting year 2012-2013, 19 State and 40 State Private Universities were included in the UGC list of universities and 9 universities were declared fit to receive central assistance under 12 B of the UGC Act during the year under report.
- As many as 1665 new colleges were established in various states during 2012-2013, thus taking the total number of colleges from revised figure 35,539 for 2011-12 to in 37204 in 2012-2013.
- At the end of the financial year 2012-2013, the total number of colleges recognized under Section 2(f) of the UGC Act, 1956 was 8929. The maximum number of Colleges recognized so far under Section 2(f) is in the State of Uttar Pradesh (1637), followed by Maharashtra (1185), Karnataka (752) and Andhra Pradesh (596), etc.
- During the academic session 2012-2013, the total enrolment in all courses and levels in regular stream was 215.01 lakhs including 93.06 lakhs women students, constituting 43.28%. The maximum number of students had been enrolled in the state of Uttar Pradesh (33.65 lakhs), followed by Maharashtra (24.57 lakhs), Tamil Nadu (20.38 lakhs), Andhra Pradesh (20.14 lakhs), etc.
- The student enrolment in terms of percentages at various levels had been as under:

Level	UG	PG	Dip./Cert.	Research
Percentage of total enrolment	85.90	12.15	1.11	0.84

- About 89.50% of all the under-graduate students and 72.35% of all post-graduate students were in the affiliated colleges while the remaining were in university departments and their constituent colleges.
- Out of the total enrolment of students (215.01 lakhs), 37.94% students were in the faculty of Arts, followed by Science 18.56% and Commerce 17.50%, thus constituting 74% enrolment in just three faculties. While the remaining 26.70% enrolment were in professional faculties. This uneven distribution is an indicator demanding policy change.
- The strength of the teaching faculty in universities and colleges has gone up to 9.51 lakhs as compared to 9.34 lakhs teachers in the previous year, registering an increase of 0.018%. Out of 9.51 lakh teachers, 82.54% teachers are in colleges and the remaining 17.46% in universities.
- The number of research degrees Ph.D. awarded during 2012-2013 was 17,531. Out of this, the Faculty of Arts had the highest number with 5642 Ph.D. Degrees, followed by the Faculty of Science with 5607 Ph.D. Degrees. These two faculties together accounted for 63.84% of the total number.
- The number of women students enrolled per hundred men students enrolled at all levels was 76.31 in the reporting year.
- In terms of percentages, the Women enrolment has been the highest in Goa (60.31%), followed by Daman and Dieu (59.11%) Kerala (58.24%), Meghalaya (53.82%), Himachal Pradesh (50.67%), etc. and Arunachal Pradesh had the lowest enrolment of 36.69%. In absolute numbers, UP had been on the top with 14.28 lakhs women enrolment, followed by Maharashtra (10.76 lakhs), Tamil Nadu (10.02 lakhs), etc.
- The women enrolment had been the highest in the faculty of Arts (42.66%), followed by Science (19.07%) and Commerce (16.16%), constituting 77.89% in the three faculties. While the remaining 22.11% in all the professional faculties. The maximum percentage of women enrolment in professional faculties had been in the faculty of Engineering/Technology (10.55%).
- During 2012-13, as many as 120 new women colleges had been established in various states, thus taking the total number of women colleges to 4386.

# 3. Maintenance (Non-Plan) And Development (Plan) Assistance to Universities

General Development Grants are being provided to the Central, State and Deemed Universities for their overall development covering aspects like enhancing access, ensuring equity, imparting relevant education, improving quality, making the administration effective, enhancing facilities for students, augmenting research facilities and any other plans of universities. Maintenance Grants are also being provided to limited number of universities to meet their recurring expenditure on salaries of both teaching and non-teaching employees, maintenance of labs, libraries, buildings and also for obligatory payments such as taxes, telephone & electricity bills, postage, etc. The Central and a few Deemed Universities are being paid both Plan and Non-plan grants whereas the State Universities are being paid only Plan grant.

- During 2012-13, The number of Central Universities was 44. Out of these, five universities namely, Indira Gandhi National Open University, Central Agricultural University, Indian Maritime University, South Asian University and Nalanda University are funded directly by the Ministry of Human Resource Development, Ministry of Agriculture, Ministry of Shipping & Transport and Ministry of External Affairs respectively. Hence, during 2012-13, only 39 Central Universities had been assisted by providing Plan and Non-plan grant.
- General Development Grant including merged schemes and fellowships (Non-NET) amounting to 1999.19 crore was provided to 39 Central Universities during 2012-13. Maintenance grant amounting to ₹3137.22 crores had been paid to 24 central universities and one medical college during the reporting year.
- An amount of ₹ 25.00 crores each was released to Aligarh Muslim University and Banaras Hindu University for the upgradation of their medical colleges.
- During 2012-13 an amount of ₹ 1.5 crore was given to Banaras Hindu University for eastablishment of Malviya Chair as a part of the commemoration of one hundred fiftieth anniversary of Shri Madan Mohan Malviya.
- The Government of India also established two centres of Aligarh Muslim University at Mallapuram and Murshidabad. The UGC has released an amount of ₹ 50.00 crores – 25 crores - each for the same.
- In order to implement reservations for OBC, an amount of ₹ 289.26 crores had been paid to 12 Central Universities for capacity expansion. Also, an amount to ₹ 30.65 crores had been released to one Central University and one Deemed University for setting up of Residential Coaching Academies for Minorities/SC/ST and Women. For establishment of Rajiv Gandhi Chair in University of Allahabad.
- As on 31<sup>st</sup> March, 2013, there were 451 State and State Private Universities set up under laws enacted by the legislatures of various states. But the UGC has made budgetary allocation of ₹290.76 Crores for Plan (Development) Grants to only 142 state universities, excluding agricultural and medical universities. During the year 2012-2013, eligible state universities had been provided development grants amounting to ₹290.76 crores to 142 State Universities
- During the reporting year, an amount of ₹ 20.00 lakhs was paid to Barkatullah University for Rajiv Gandhi Chair.
- During 2012-13, an amount of ₹ 18.00 lakhs each had also been paid to Patna University and Calcutta University for establishment of Babu Jagjivan Ram Chair.
- An amount of ₹ 60.75 lakh was released for Equal Opportunity Cell to 116 Universities.
- Under Merged Schemes for Coaching Schemes for OBC and SC/ST (non creamy layer/Minorities), an amount of ₹ 21.95 Crores was released during the year under reporting.
- As on 31.03.2013, there had been 129 Deemed Universities in the reporting year. Out of 129, the UGC has been providing development grant to 24 Deemed universities and both Development and maintenance grant to 10 Deemed universities. During 2012-2013, Development (Plan) grants amounting to ₹33.42 crores to 18 Deemed to be Universities. Non-Plan grant amounting to ₹246.89 has also been paid to 10 Deemed to be Universities during the reporting year.

• The highlights and performance of the Deemed Universities which are receiving Plan and Non-Plan grants from UGC are shown under 3.2 of Chapter-3.

# 4. Development (Plan) and Maintenance (Non-Plan) Assistance to Colleges

- The focus of Development Assistance has been on supporting the teaching learning process by upgrading basic infrastructure. Emphasis has been on the expansion and consolidation of facilities in the existing institutions, improvement of standards through modernization, rationalization and diversification of UG courses especially to relate them to career opportunities. Setting up new colleges in educationally backward areas where adequate facilities do not exist, is also one of the priorities of the Commission.
- As on 31<sup>st</sup> March, 2013, there were 37204 colleges in the country. Out of these, only 8929 colleges are recognized up to 31-03-2013 under section 2(f) of the UGC Act, constituting 24% of the total number of colleges. Out of 8929, only 7448 are eligible to receive grants from the UGC under Section 12(B) of the UGC Act. All the schemes/programmes relating to the college sector are being implemented through the UGC Regional Offices located at Hyderabad, Pune, Bhopal, Kolkata, Guwahati, Delhi and Bangalore.
- During 2012-13, as many as 3403 eligible Colleges were assisted to the extent of ₹ 114.68 Crores under the College Development scheme of XII Plan.
- The details of various schemes dealt with by the UGC Regional Offices and release of grants during 2012-13 have been indicated at 4.4 of Chapter-4.
- A total grant of 1069.34 crores as maintenance grant had been provided to the 53 colleges of Delhi
  University during 2012-2013 and an amount of ₹25.47crores had also been paid to the 4 constituent
  colleges of Banaras Hindu University.
- Also, an amount of ₹ 3.27 crores under General Development Assistance to colleges scheme and ₹ 0.48 crores under Merged Schemes had been provided to Delhi colleges in the reporting year.
- To enhance access to degree courses so as to achieve expansion in higher education, the UGC has implemented the scheme 'Establishment of New Model Degree Colleges in EBD with low GER' during 2010-11. The scheme is essentially a motivational mechanism for State Governments to uplift the under served districts educationally by providing appropriate financial assistance. It is applicable to those districts (374 districts) which are identified as EBD by the Planning Commission. The assistance is limited to ₹ 2.67 crores as capital cost and the balance with recurring expenditure has to be met by the concerned State Government. During 2012-2013, 326 colleges were assisted with a grant of ₹ 9.96 crores.

# 5. Quality and Excellence

• In order to achieve excellence in teaching and research, the UGC has been assisting identified universities for granting the status of 'University with Potential for Excellence'. Under the scheme, each university is provided ₹ 30.00 crores during a plan period. During XI Plan, six more potential universities had been identified and accorded the status viz. BHU, Guru Nanak Dev, Karnataka, Mysore, Osmania and Rajasthan

- universities. During 2012-13, an amount of ₹ 14.26 crores was released to the 15 universities with potential for excellence.
- To achieve excellence mainly in teaching and to initiate a research culture in colleges, the UGC has initiated a scheme "College with Potential for Excellence". During the reporting year 2012-13, as many as a total grant of ₹46.73 crores was released to 284 colleges with potential for excellence.
- During IX Plan, the Commission approved 12 Centres with Potential for Excellence in various universities in 2002 with an objective to encourage and facilitate the chosen departments to work together and will be able to jointly launch new innovative academic research programmes. These Centres started functioning during X Plan only. All the Centres had been reviewed and recommended for continuation. An amount of ₹8.90 crores was released to the Centres during the reporting year.
- The university departments of Science including Bio-Science, Engineering and Technology, Humanities and Social Sciences are being supported financially under the scheme of Special Assistance Programme (SAP) for achieving excellence in research and for improving the quality of post-graduate teaching programme. During 2012-13, the number of SAP supported departments stood at **932** as compared to 874 in the previous year. During 2012-13, the departments at various levels were financially assisted to the extent of ₹63.33Crores.
- To support new ideas and innovations and to start specialized courses in Inter-disciplinary and Emerging Areas, the UGC has been providing cent percent development assistance to the approved departments of universities. Up to 31.03.2013, as many as 87 departments had been identified and approved for support during XI Plan under the Innovative Programme. A total grant of ₹ 11.06 crores had been released to the departments of universities during 2011-2012.
- To provide academic freedom for potential colleges which are recognized under section 2(f) and 12(B) of the UGC Act, the UGC has been conferring autonomous status on them. Up to 31.03.2013, autonomous status had been given to 427 Colleges spread over 80 universities of 19 states. During the reporting year, The UGC Regional Offices released grants to the extent of ₹ 58.16 crores to 211 autonomous colleges during 2012-13.
- A comprehensive programme of professional development of teachers through 66 Academic Staff Colleges had been carried out in different disciplines. During the year under report year, 290 Orientation Programmes and 810 Refresher Courses and 292 short-term courses were approved for conducting by the ASCs for the year 2012-13. Out of these approved programmes, 240 Orientation Programmes, 780 Refresher Courses and 250 short-term courses were conducted and as many as 27,460 teachers had benefitted by this programme. A grant of 45.75 crores had also been released to these Academic Staff Colleges functioning in various universities.
- Towards the promotion of Hindi Language, the Rajbhasha Cell of the UGC had organized Essay, Noting & Drafting and Hindi Typing competitions for its employees, conducted workshops/Hindi Pakhwara and celebrated Hindi Divas during the reporting year. During XI Plan, 17 universities of non-Hindi speaking states were approved for establishment/ upgrdation of Hindi departments and supported them financially.

- Bilateral Exchange programmes connected with Higher Education field have been in operation with 31 countries. During the year under report, the UGC hosted the visits of 9 foreign scholars/delegates from various countries and deputed 63 Indian scholars abroad. The UGC received three foreign delegations from different countries to exchange views on mutual cooperation in the field of Higher Education.
- The Fifth Consortium Agreement between the UGC and Tertiary Education Commission, Mauritius (2010-2012) was signed on March 4, 2010. Under the agreement, there is a provision for exchange of scholars. Under the fifth consortium agreement, 21 Indian scholars visited Mauritius 12 for long term and 9 for short term.
- During 2012-13, 22 foreign language teachers had been appointed under the Collaborative Programmes have been working in various Indian universities.
- A Memorandum of Understanding was signed on 30<sup>th</sup> October, 2007 between the President, DAAD and the Chairman, UGC. The programmes of Exchange of Scientists and Personnel Exchange Programme commenced in 2008. For the year 2012-13, only two scholars visited Germany under exchange of scientists programme.
- Under the annual award of two to three months scholarship to Indian scientists programme, four scholars had been nominated in 2012. Out of the four, only two scholars had been selected by the South Asian Institute, Germany to work at the Institute and their visit had been materialized.
- Every year, the Association of Commonwealth Universities, United Kingdom offers 80 Commonwealth Academic Staff Fellowship Awards to enable promising faculty members in Universities & Colleges in India to do research work at the Universities/Institutions in the United Kingdom. For the year 2012, the Association of Commonwealth Universities, UK had offered 80 fellowships. Accordingly, the UGC had recommended 70 teachers for fellowships in 2011. Out of this, the ACU, UK had finally selected 28 scholars for Commonwealth Academic Staff Fellowship Awards, 2011.
- For 2012, the Association of Commonwealth Universities, United Kingdom offered 9 Commonwealth Split-Site Doctoral Scholarships for Junior Faculty or students who are studying for doctoral degree in India and want to benefit from one year full time study in the UK. The UGC had nominated 14 scholars in 2012 and the Association of Commonwealth Universities, UK accepted 09 scholars under Commonwealth Split-Site Scholarships Award 2012.
- During 2012, two Indian scholars were provided financial assistance under the scheme of Travel Grant to teachers to visit foreign countries for collection of material for their research.
- Ten Indian Scholars were nominated in 2012 by the Commission to visit Finland under the Indo-Finnish Government Scholarships for the year 2012. Five nominations had been accepted.
- Under the Indo-Hungarian EEP short-term/long-term scholarship for the year 2012, 7 Indian Scholars were nominated by the Commission (13 for long-term and 9 for short-term) to deliver lectures and to hold discussions from their counterparts in the field of their expertise. The Indian side had also received two scholars nominated by Hungarian authorities for the year 2012-13. All the visits materialized.

- Four Indian scholars were nominated for International Summer Seminar on Bulgarian Language and Culture under Indo-Bulgaria Cultural Exchange Programme.
- A MoU intended to establish an agreement between UGC and British Council on the joint operation of the activities under UK India Education and Research Initiative (UKIERI) had been signed on 16.08.2011 for the duration April 2011 to March 2013. 20 joint research proposals received from Universities were approved and 50% grant has been sanctioned to 18 projects.
- Foreign delegations for exchange of views on mutual cooperation in the field of Higher Education were received during 2012-13: 7 Member delegation from Vietnam, 4 Member delegation from New Zealand and 7 Member delegation from Canada. Workshops and JWG Meetings were Organized with Australia, Israel, Newzeland and Norway
- The UGC conducts a National Level Test (NET) twice in a year for Lectureship eligibility and Junior Research Fellowships to ensure minimum standards for entrants in teaching and research. Of the total number of candidates appeared (7.5 lakhs), only 1.18% candidates had qualified for Junior Research Fellowships and 8.18% of the total number of candidates appeared (11.8 lakhs) for Assistant Professorship eligibility (including JRF) had qualified in the test conducted by the UGC in June and December, 2012 Net Examination. The NET examination is being conducted in 78 subjects at 77 Centres spread across the country. The CSIR, on behalf of UGC, has been conducting NET in five Science subjects. In the NET examination conducted in December, 2012, as many as 3176 candidates had qualified for Assistant Professorship eligibility and 4376 for CSIR-JRF and Assistant Professorship. With effect from December 2009 test, the number of fellowships had been increased from 600 to 1200 per test in Science subject and w.e.f. June, 2010, the number of fellowships had been increased to 3200 per test for the subjects tests conducted by UGC. An expenditure of ₹ 30.54 crores had been incurred for conducting these examinations during 2012-2013. From June, 2010, the tests are being conducted by inviting applications through on-line, and verification on-line and issue of e-certificates.
- The Commission has also granted accreditation to states/group of states for conducting State Eligibility Test (SET). The candidates who have cleared the State Eligibility Test (SET) for lectureship prior to 1st June, 2002, are exempted from appearing in the NET Examination. For SET examinations scheduled in or after June, 2002, the qualified candidates are eligible to apply for the post of lecturer/Assistant Professor only in the Universities/Colleges belonging to the state from where they have cleared their SET Examination. In the year 2012-13, the States of Rajasthan, Andhra Pradesh, Maharashtra & Goa, North Eastern States, Tamil Nadu and Uttarakand had conducted SET examinations successfully. The expenditure for conducting SET is borne by the respective states
- Under Travel Grant Scheme, 868 college teachers and six Vice-Chancellors had availed the facility for presenting their research papers in International Conferences during the reporting year. The financial assistance is paid for their travel, registration fee, residence allowance, etc. The permanent teachers/librarians once in three years and Vice Chancellors, Commission Members and UGC Officers once in two years can avail this facility. An amount of ₹ 5.24 crores had been paid to the beneficiaries during the reporting year.

- Six Inter-University Centres (IUCs) set up as autonomous centres within the university system under clause 12(ccc) of the UGC Act are functioning in Indian Universities System to provide common facilities, services, and programmes to universities and research institutions etc. by offering expertise in each field and providing access to the state-of-the-art equipment and excellent library facilities. Besides, the UGC has also set up National Facilities Centres (NFCs) in selected universities and assisting them regularly. It is also instrumental in producing, on an average, 1000 plus higher educational films/programmes annually for broadcasting on Doordarshan, Gyan Darshan and other Educational Channels for dissemination of higher education beyond the classroom. The UGC is also getting the higher educational institutions accredited through NAAC. Up to 31.03.2013, as many as 179 universities and 5156 colleges had been accredited.
- During the reporting year, the UGC had paid an amount of ₹ 35.00 crores under Plan and ₹ 40.50 crores under Non-Plan to the six Inter-University Centres.
- To promote Scientific knowledge in India including its practical application to promote national welfare, coordination among scientific bodies, societies, institutions and Govt. of India, teachers who are fellows of at least two of the four academies identified by UGC, are being paid a special honorarium of ₹ 15,000/- p.m. During 2012-13, a total amount of ₹ 10.20 lakhs had been paid to the teachers of four state universities.
- The main objectives of ENCORE Scheme are to enlarge and deepen the learning process in universities by enlisting the help of professional and experts from outside the university system, and to stimulate quality and globally comparable research at M.Phil. and Ph.D. levels. The following are the allocation criteria:

S.N.	Туре	Adjunct Faculty	Scholars-in-Residence
1	Central University	5	2
2	State University	2	1
3	Deemed University	1	1

- Proposals from four state universities were received out of which three have been approved during 2012-13 and an amount of ₹ 15.30 lakhs had been released to three state universities for payment to the faculties and scholars.
- To ensure quality input in the university system, the UGC has been monitoring the selection process for promotion to the post of Professor from Reader under Career Advancement Scheme (CAS) in all recognized universities by appointing a UGC observer. During 2012-13, the UGC had appointed as many as 100 UGC Observers to oversee the selection processes of various universities.
- The Commission has instituted "UGC National Swami Pranavananda Saraswati," "UGC National Hari Om Ashram Trust" and "UGC Veda Vyas National Sanskrit" Awards for Indian teachers working in the university system or for those who have been associated with the universities or institutions recognized for advanced research study. These are being awarded every year from 1985 onwards, for those who

have contributed outstanding scholarly/scientific work. The above Awards had been distributed to the selected awardees up to 2007 only.

#### 6. Promotion of Research

- The main objective of the scheme of "Research Projects for Teachers" is to promote excellence in research in higher education by supporting research programmes of University/College teachers in various disciplines. The emphasis is on such areas that cut across disciplines and subjects such as Health, Gerontology, Environment, Nano-technology, Biotechnology, Stress Management, WTO and to impact on economy etc. and other areas as would be identified by subject experts. The maximum ceilings for Major Projects in Science and Humanities & Social Sciences are ₹ 12.00 lakhs and ₹ 10.00 lakhs respectively. Even retired teachers upto the age of 70 may undertake research projects. As many as 994 Major and 78 Minor, and total of 1072 Major Research Project in Sciences and 480 Major and 84 a total of 564 Minor Research Projects a total in Humanities and Social Sciences were approved during the reporting year 2012-13 and an amount of ₹ 92.57 cores was released by the Head Office.
- The scheme of Research Awards is for permanent teachers of eligible Universities and Institutions to do full time independent research for two years in their respective area of specialization without undertaking any research guidance. Teachers who are doctorates and are under 45 years of age are considered for the award. The selection of awards is being made for 100 slots in alternative years for all disciplines. An expenditure of ₹ 7.35 Crores had been incurred towards payment to the awardees during 2012-13.
- The Emeritus Fellowship Scheme is for providing an opportunity to superannuated teachers upto the age of 70 years, of all recognized Universities to pursue active research in their respective field of specialization. The number of slots available under the scheme is 100 for science streams and 100 for Humanities & Social Sciences every alternative year at any given time basis. The honorarium for fellow is ₹ 20,000/- p.m. for two years with contingency amount of ₹ 50,000/- p.a. During 2012-13, an expenditure of ₹ 3.13 Crores had been incurred towards payment to the fellows.
- During the financial year 2012-12, The UGC regional offices had approved as many as 2693 proposals for organizing research seminars/workshops etc., during 2012-13 and had released ₹ 22.44 crores to the eligible colleges.
- Under the scheme of Junior Research Fellowships (JRF) / Research Associateship for foreign nationals. JRFs have also been provided to the Indian candidates who qualify UGC NET conducted by either UGC or CSIR. The JRF carries the fellowship amount to ₹ 16,000/- p.m. for first two years and ₹ 18,000/- p.m. for the remaining period with annual contingency amounts. The RA carries with the fellowship amount of ₹ 16,000/- p.m. and with ₹ 30,000/- p.a. as annual contingency amount for the whole tenure of the Assopciateship.
- In the reporting year, an expenditure of ₹ 190.02 crores had been incurred under JRF/RA schemes for Sciences, Humanities and Social Sciences An expenditure of ₹ 69.81 lakhs had also been incurred towards reimbursement of expenditure to non-university institutions.

- To minimize the social disparities in Higher Education, the UGC provides 2667 Rajiv Gandhi National Fellowships to SC/ST candidates every year (2000 for SC and 667 for ST) to undertake advanced studies and Research leading to M.Phil/Ph.D. degrees. The pattern of fellowship is same as for J.R.F. During 2012-2013, an expenditure of ₹ 57.12 crores for SC fellows and ₹ 18.03 crores for ST fellows had been incurred.
- The objective of PDF for SC/ST scheme is to provide fellowships to SC/ST candidates for doing advanced research in their chosen areas. The SC/ST candidates who have obtained a doctoral degree, have published research work to their credit and have already shown evidence of independent research work are eligible. The fellowship is for five years. The fellowship amount is ₹ 16,000/- p.m. fixed with contingency amount of ₹ 30,000/- p.a. An expenditure of ₹ 1.47 crores had been incurred towards payment to the selected 100 SC/ST Post-doctoral fellows against 100 slots during the reporting year.
- A new scheme viz. Post-graduate Scholarships for SC/ST Students in Professional Courses has been implemented keeping in view the social background of the candidates from deprived sections of the society and to provide them an opportunity to undertake post-graduate level studies. The number of slots is 1000 per year. The pattern of scholarship is ₹ 5000/- p.m. for M.Tech. students with contingency amount of ₹ 15,000/- p.a. and ₹ 3000/- p.m. for M. Pharmacy/M. Management with contingency amount of ₹ 10,000/-p.a. During 2012-13, an expenditure of ₹ 5.72 crores had been incurred towards payment to the SC/ST students during 2012-2013.
- To attract meritorious scientists of Indian origin, who may be working abroad, in order to promote high quality research, the scheme of Research Scientists was initiated and implemented in 1983. At present, 69 Research Scientists are working in various institutions. During 2012-2013, an expenditure of ₹ 5.39 crores had been incurred towards the salary and contingencies of the scientists.
- For the unemployed women, holding Ph.D. degrees and intended to pursue post-doctoral research on full time basis, the UGC has been providing 100 fellowships per annum with the fellowship amount of ₹ 25,000/- p.m. for fresh candidates, ₹ 30,000/- p.m. for research experience holders and contingency amount of ₹ 50,000/- p.a. for five years. During the reporting year, an expenditure of ₹ 5.39 crores had been incurred towards payment to the women fellows.
- To help the graduate students to pursue PG studies in higher educational institutions, the UGC has been providing PG Scholarships for GATE qualified students of M.E./M.Tech./M.Pharm. with scholarship amount of ₹8,000/- p.m. (60% above in all Semesters) and a contingency grant of ₹5,000/- p.a. An expenditure of ₹11.23 crores had been incurred towards payment to the students during 2012-13.
- The purpose of the scheme of PG Indira Gandhi Scholarship for Single Girl Child is to achieve and promote girls' education by supporting through scholarships to such girls who happen to be the only child in their families and also providing an incentive for the parents to observe small family norms. Girls who have taken admission in Master's degree programme in any recognized university or a PG College are eligible. The duration of scholarship is for a period of two years with the scholarship amount of ₹ 2,000/- p.m. for 20 months. All eligible students will get the scholarship. As many as 1803 girls had been selected for the academic session 2011-13 and an expenditure of ₹ 2.66 crores had been incurred towards payment to scholarship holders during 2012-13.

- With an objective to promote and nurture talented students to pursue PG education, the scheme of PG Merit Scholarship for university Rank Holders at undergraduate level is implemented from 2005-06 onwards. The awardees under the scheme can pursue their PG subjects (professional courses are not covered) in any area of specialization as also in any institution of higher learning in the country. The first and second rank holders in general courses and only first rank holder in Honours Courses are eligible for the scholarship. The duration of scholarship is two years with scholarship amount of ₹ 2,000/- p.m. for 20 months. The number of scholarships in the first academic year is 3000. During 2012-13, an expenditure of ₹ 1.64 crores had been incurred towards payment to 375 students selected for the academic session 2011-13.
- The objective of Maulana Azad National Fellowships is to provide integrated 5 year fellowships in the form of financial assistance to students from minority communities as notified by the Central Government, to pursue higher studies such as M.Phil and Ph.D. The number of slots available to students is 756 every year. The rate of fellowship will be at par with the other UGC fellowships. During 2012-13, 754 candidates were selected from different states and an expenditure of ₹ 48.67 crores had been incurred.
- The status of the implementation of the recommendations of the Empowered Committee for Basic Scientific Research in Indian Universities in 2012-13 is as follows:
- During 2012-13, a total grant of ₹ 30.32 crores had been provided to eligible colleges/university departments for strengthening infrastructure required for the component of research at PG level in Sciences.
- Out of 9 university departments approved for establishment of Network Research Centres, three departments were supported by providing grant to the extent of ₹ 4.00 crores during 2012-13.
- A new scheme of Post-Doctoral Fellowship named after D.S.Kothari has been implemented for Science Stream. Under the scheme, 500 PDFs are to be awarded annually. During 2011-12, an amount of ₹ 16.74 crores had been released to the fellows working in various institutions.
- The "Research Fellowships in Sciences for Meritorious Students" scheme has been implemented with an aim to provide opportunities to meritorious candidates to undertake advanced studies and research leading to Ph.D. degrees in Sciences. The candidates who are registered for Ph.D. in Science subjects in Universities with potential for excellence/centres with potential for Excellence/Centres of Advanced Studies and Departments of Special Assistance identified by UGC are eligible. The tenure of the Fellowship is initially for two years and it can be extended to three more years based on the evaluation of work done by the Fellow. The financial assistance initially is to extent of ₹ 14,000/- p.m. as Fellowship amount and ₹ 12,000/-p.a. as contingency. Up to the end of 2012-13, 6754 Research Fellowships had been allocated to science departments (CAS/DSA of SAP) and 3423 fellows are in position. During 2012-13, a total grant of ₹ 54.87crores had been released to the fellows.
- To strengthen high quality research in Science related disciplines at internationally competitive level and to promote innovative teaching in universities through induction of fresh talent in an academic faculty, Faculty Recharage Programme is initiated. Under it, 200 positions are to be induced initially in the ratio

80:80:40 (Professors: Associate Professors: Assistant Professors) It is open to fresh and as well as inservice teachers. Initially, the tenure is for a period of five years and go upto the age of superannuation subject to review in every five years. For this purpose, a Cell had been established in JNU, Delhi and also a National Coordinator had been appointed to initiate the process of selection of teachers. The selection process initiated in the reporting year. For functioning of the Cell, ₹ 1.00 crore had been provided to it. During 2012-13, no grant was released.

- With a view to provide opportunity for continuance of research contributions in Basic Science Research by talented Science and Technology teachers who are near superannuation in state universities, the UGC started a new scheme called UGC-BSR Faculty Fellowship. Teachers who are at level of Professors/ Associate Professors in Science & Technology, departments of universities are eligible. The fellowship carries an amount of ₹ 30,000/- p.m. which is exclusive of pension and/or other retirement benefits. During 2012-13, 31 faculty members had been selected and an amount of ₹ 1.79 crores had been released for pursuing their research.
- The purpose of providing ₹ One Time Grant to Teachers' under BSR Programme is to pursue their research in their specialized areas. A teacher who is having at least two years of service before the date of superannuation, a maximum of 15 Ph.D.s produced during the service period and at least five Ph.Ds during the last five years, and who has completed at least five sponsored research projects funded by National/International funding agencies, is eligible. Under the scheme, a teacher is provided 7.00 lakhs for his/her research work. During 2012-13, an amount of 2.59 crores had been released to 37 teachers who are pursuing their research in various universities/institutions.
- The main objective of the scheme 'Incentivisation of teachers and subject Associations' is to encourage teachers and researchers to participate in conferences/workshops/seminars and to present papers leading to publication by supporting teachers and subject/discipline based associations. The scheme is open to all National Subject Associations. The annual assistance is from ₹ 2.00 to ₹ 3.00 lakhs based on the number of members of a particular association. During 2012-13, as many as 19 proposals had been approved and a total amount of ₹ 105.73 lakhs had also been released.

# 7. Gender and Social Equity

• The objective of the scheme of "Development of Women Studies" is to strengthen and sustain the Women Studies Centres in universities by establishing them as statutory departments in the university system, as also to facilitate their own capacity to network with other constituents such that they are mutually reinforcing as well as synergizing one another. The thrust is to develop field action projects for action, research, evaluation and enhancement of knowledge and partnership across boundaries of caste/ class/religion, community and occupations and to involve many more people and many more organizations in the network as well as to ensure the focus and the quality of this newly emerging discipline are maintained. Each Centre in a university is eligible to get ₹ 5.00 to ₹ 12.00 lakhs p.a. and Centre in a college is eligible to get ₹ 3.00 to ₹ 8.00 lakhs p.a. depending on the phases. Up to 31.03.2013, as many as 159 Women Study Centres (82 in universities and 77 in colleges) had been established and functioning in the university system.

- To achieve the goal of enhancing the status of women, the Commission has been providing financial assistance for construction of hostels and other infrastructural facilities under the Special Scheme for Construction of Women Hostels. The assistance is on cent percent basis subject to the ceiling range of ₹ 60.00 to ₹ 100.00 lakhs depending on the number of women students for colleges in non-metropolitan cities and ₹ 120.00 lakhs to ₹ 200 lakhs for colleges in Metropolitan cities. During 2012-13, a total grant of 184.98 crores to 1010 state colleges had been released.
- The specific objectives of the scheme of capacity building of Women Managers in Higher Education are to develop a perspective plan and strategy for reducing the gender gap in higher education system, to offer various training programmes at different levels for stimulating women to aspire to become administrators etc. At present, only three types of training and skill development workshops are being conducted. During 2012-13, Training of Trainers workshops, Sensitization/ Awareness/ Motivation Workshops and Management Skills Enhancement Module Workshops were organized by various universities and colleges. During 2012-13, an amount of ₹3.83 crores had been released to the institutions for organizing the workshops.
- The Commission has been providing financial assistance to universities for the establishment of SC/ST Cells to ensure effective implementation of the reservation policy for SC/ST in admissions, recruitment to both teaching and non-teaching positions etc. in universities. Up to 31<sup>st</sup> March, 2013, as many as 127 SC/ST Cells had been functioning in various universities.
- Towards social equity and socio-economic mobility of the disadvantaged sections of the society, the UGC has been implementing coaching schemes for SC/ST/OBC (non-creamy layer/Minorities viz. remedial coaching at UG & PG level, coaching scheme for entry in services and coaching scheme for preparing SC/ST/OBC/Minority candidates for NET/SET. Institutions having sufficient SC/ST/Minority Communities students are considered for financial assistance. General candidates with economically poor background are also allowed for such coaching classes. The financial assistance is as under:
  - Non-recurring: Up to ₹ 5.00 lakhs (one time) under each scheme.
  - Recurring: Up to ₹ 5.00 lakhs for College and ₹ 7.00 lakhs for University under each scheme.
  - Grants are being paid under these schemes by the UGC Regional Offices.
- The UGC has been striving for implementation of reservation policy for OBCs in teaching, non-teaching and in admissions. In this regard, instructions have been issued to the institutions funded by the Central Government except minority institutions to implement 27% reservation policy for the welfare of OBCs. A Standing Committee has also been constituted to assess and monitor the implementation of the Reservation Policy.
- To oversee the effective implementation of reservation policy in universities, the Standing Committee on SC/ST was reconstituted in 2007. The second meeting of the Committee had been held on 20<sup>th</sup> October, 2011 at UGC to oversee the implementation of reservation policy in appointments, admissions, allocation of hostels and staff guarters.

- To make colleges and universities more responsive to the needs and constraints of the disadvantaged social groups, the UGC had planned to establish Equal Opportunity Cell (EOC) in Colleges and Universities to oversee the effective implementation of policies and programmes for these groups and to provide guidance and counseling in academic, financial, social and other matters. One time grant of ₹ 2.00 lakhs will be provided for establishing office of the EOC. As this scheme is one of the merged schemes, the release of grant is being done by the UGC Regional Offices in the case of colleges and the Head Office in the case of universities.
- The Standing Committee for Welfare of Minorities regularly monitors and reviews the on-going UGC schemes for Welfare of Minorities. The Committee meets once or twice in a year.
- With an aim of not ignoring persons with disabilities in the Higher Education System and with an objective to develop courses for special teachers and counselors and also to provide facilities in various forms for the differently abled persons, the UGC had been implementing the schemes viz. TEPSE and HEPSN. These schemes are now merged with the General Development Grant Scheme for universities and colleges and grants are being released by the Head Office and UGC Regional Offices as well.

### 8. Relevance and Value based Education

- The objective of the programme of Career Orientation to Education is to introduce career and market oriented, skill enhancing add-on courses that have utility for job, self-employment and empowerment of the students. Under this programme, the UGC has been assisting eligible institutions to the tune of ₹ 7.00 lakhs per course for Humanities and Commerce and ₹ 10.00 lakhs per course for Science Streams as one time seed money for five years towards purchase of books and journals, lab and other equipment, remuneration to guest faculty etc. The Colleges/ Universities are required to opt for need based three courses only. During the reporting year, a total grant of ₹ 14.00 crores had been released to universities and colleges.
- To promote holistic understanding of the areas other than India with its cultural, social, economic and strategic specificities and to provide critical input to the policy makers particularly in India's economic, strategic and political interest, the UGC has been identifying universities from time to time for establishing Area Study Centres. At present, as many as 52 Area Study Centres in universities (centres in universities on regular basis and 29 centres in 20 universities on project mode) are functioning in the universities. The focus is on those countries and regions, which have had close and direct contact with India. During 2012-2013, an amount of ₹ 5.44 crores had been given to the Centres for their activities.
- To support research on the issue of Social Exclusion and inclusion which has theoretical as well as policy importance, the UGC had established teaching-cum-research centres in Universities called as Centres for study of Social Exclusion and Inclusion Policy. As on 31.03.2012, as many as 35 centres are functioning in 35 universities. During 2012-13, a total grant of ₹ 4.96 crores had been provided to 15 universities.
- To acquaint teachers and students with the thoughts and ideas of great social thinkers of India, the identified universities have so far set up 501 Special Study Centres (prior to XI plan – 191 and during XI

- plan 310) on 24 personalities. A total grant of ₹ 3.83 crores was released to these centres for carrying out their activities during the reporting year.
- To achieve socio-economic development and a tool for promoting knowledge based society, the Life-long Learning and Extension Program is being implemented in 21 states by establishing 71 centres. Financial support in the range of ₹ 2.00 to ₹ 10.00 lakhs per year as Recurring grant and ₹ 5.00 lakhs as non-recurring grant to the departments of Life-long Learning is being provided from 2010-2011. During 2012-13, a total grant of ₹ 2.31 crores had been provided to the centres in universities.
- For introduction of an under-graduate degree, post-graduate degree, diploma and certificate courses as well as for holding seminars, symposia and workshops on Human Rights and Duties Education and for spreading awareness among the teachers, students and public, the UGC has been providing financial assistance to various Universities and Colleges under Human Rights Education scheme. An amount of ₹ 4.41 crores had been released to the Universities and Colleges during the reporting year.

# 9. Integration of Information and Communication Technologies

- The UGC has been assisting universities regularly for setting up of Computer Centres as a central facility for the growth and development of teaching, research and other related activities in addition to the work relating to the administration, finance, admission and for upgradation of the existing Computer Centres in universities. The ceiling of assistance to a university is ₹ 70.00 lakhs (Non-recurring) and actual basis (Recurring) for the establishment of computer centre and after five years, the Centre is eligible for second time assistance up to ₹ 50.00 lakhs (only Non-recurring) for upgradation. During 2012-13, an amount total grant of ₹ 5.19 crores had been released to15 universities.
- For networking of university campuses with the state-of-the-art campus-wide networks, the UGC has been providing financial assistance under UGC-INFONET Connectivity Programme since 2002. So far, universities have been provided internet connectivity on fiber optic leased line with BSNL as service provider. With the launch of NKN and NME-ICT that provides 1Gbps connectivity, almost all universities have migrated to NKN/NME-ICT connectivity programme and are availing higher band width. With effect from 1<sup>st</sup> April, 2012, a new format is proposed for better utilization of beneficiary universities. During 2012-13, no grant had been provided due to switching over to new programme. During XI Plan, a total grant of ₹46.66 crores had been provided to the eligible universities for the task of networking of University campuses.
- Due to rise in cost of journals, increase in number of journals and paucity of funds to libraries of universities and colleges, the UGC has been helping them financially under the programme UGC-INFONET Digital Library Consortium. This is being implemented by the INFLIBNET Inter-University Centre on behalf of UGC. The Consortium provides current as well as archival access to the peer-reviewed journals and bibliographic databases from publishers and aggregators in different disciplines. So far, 200 Universities that come under the purview of UGC had been provided differential access to the subscribed e-resources. More than 105 private universities and other research institutions had become Associate Members of the programme initiated in 2009 for extending access to e-resources subscribed by the Consortium.

Four new resources viz. Legal Databases for National Law Schools/Universities, SciFinder Scholar for Additional Universities, E-journal Archive and 10 Subject Collection of Science Direct had been added based on the demand of users' community from 2012 onwards. During 2012-13, a total grant of ₹ 146 crores had been incurred for the purpose of digital repository in universities and colleges.

For developing courseware e-content in Post-graduate subjects across all disciplines, the UGC has constituted a Standing Committee to prepare blueprints and to observe the entire operation of scheme. The task of development of e-content has been entrusted to INFLIBNET. The e-content so developed would be available in open access through a Learning Management System (LMS) set up at INFLIBNET Centre as well as through Sakshat Portal. To carry out the task, ₹10.00 crores had been transferred to INFLIBNET Centre from the fund allocated to UGC by the Ministry of HRD. During the year under report, an open source Learning Management System to host the e-content developed on INFLIBNET server has been customized and installed. An e-Pathshala Management System to manage the administrative workflow and financial report including discussion forum has also been developed.

# 10. Governance and Efficiency Improvement

To encourage Universities to mobilize resources by participation/ contribution of society in their development, the UGC has been providing 25% of the resources generated or mobilized by the Universities subject to a maximum of ₹50 lakhs per annum. During 2012-13, an amount of ₹ 17.30 lakhs had been provided to two state and ₹ 214.57 lakh to 24 Deemed to be Universities.



A Workshop on Implementation of NCC as an Elective Subjects in Schools and Colleges was organized by the Ministry of Human Resource Development (MHRD) on 12<sup>th</sup> March,2013 at Vigyan Bhawan,New Delhi.

Standing from Left to right: Prof Ved Prakash, Chairman, UGC; Shri Ashok Thakur, Secretary, MHRD; Dr. M.M. Pallam Raju, Union Minister, HRD and Lt.Gen.P.S. Bhalla Director General, NCC.



A Workshop on Implementation of NCC as an Elective Subjects in Schools and Colleges was organized by the Ministry of Human Resource Development (MHRD) on 12<sup>th</sup> March, 2013 at Vigyan Bhawan, New Delhi.

Seated from Left to right: Dr. Renu Batra, Joint Secretary, UGC; Prof. Ved Prakash, Chairman, UGC; Shri Ashok Thakur, Secretary, MHRD; Dr. M.M. Pallam Raju, Union Minister, HRD and Lt Gen P.S. Bhalla, Director General, NCC.



Dr. M.M. Pallam Raju, Union Minister, HRD attending the 490th Commission Meeting of UGC held on 17th December, 2012 in the UGC office, New Delhi.

Seated from Left to right: Dr. M.M. Pallam Raju, Union Minister, HRD; Prof. Ved Prakash, Chairman, UGC; Dr. Akhilesh Gupta, Secretary, UGC and Dr.K. Gunasekaran Additional Secretary, UGC.



Dr M.M.Pallam Raju, Union Minister, HRD released three publications of UGC on 26<sup>th</sup> June, 2013 in New Delhi: Indian Higher Education—Quest for Excellence, Nurturing Social Equity in Higher Education and Higher Education in India at a Glance.

Standing from Left to right: Dr. Akhilesh Gupta, Secretary, UGC; Shri Ashok Thakur, Secretary, MHRD; Dr. M.M. Pallam Raju, Union Minister HRD; Prof. Ved Prakash, Chairman, UGC; Prof. H. Devaraj Vice-Chairman, UGC and Dr. Rajbir Singh, Director, CEC.



A Conference of States and UTs on Mandatory Assessment and Accreditation of Higher Educational Institutions was organised by the MHRD and UGC on 6th March, 2013 in New Delhi.

Seen from Left to Right: Prof. Ved Prakash, Chairman, UGC; Shri. R.P. Sisodia, Joint Secretary, MHRD, and Shri Ashok Thakur, Secretary, MHRD

# Introduction

# 1.1 Legend

The University Grants Commission (UGC) came into existence on 28<sup>th</sup> December, 1953 and became a statutory body of Government of India by an Act of Parliament in 1956, for the coordination, determination, and maintenance of standards of university education.

As per the Section 18 of the UGC Act, the Commission shall prepare once every year an Annual Report giving a true and full account of its activities during the previous year, and copies thereof shall be forwarded to the Central Government and the Government shall cause the same to be laid before both Houses of Parliament.

The Commission consists of the Chairperson, Vice-Chairperson and ten members (Secretary-Education, Secretary-Expenditure, 8 other members) appointed/ nominated by the Government of India. The Secretary headed the Commission's Secretariat with 467 working staff including 63 Group 'A' and 255 Group 'B' officers and 135 Group 'C' officials. Out of working staff strength, 32.97% are women, 24.1% Scheduled Caste, 60.40% Scheduled Tribe employees.

The UGC has decentralized its functioning by opening **seven** Regional Offices in the country since 1994, in a phased manner, for easy access and speedy release of grants and implementation of various schemes/programmes relating to college sector.

The main objective of the Twelfth Plan (2012-2017) of UGC is to expand enrolment in higher education with quality, inclusiveness and relevance with academic reforms. The target of 30% Gross Enrolment Ratio (GER) is set for XII Plan and it is to be achieved by adopting the dual strategy of increasing the number of educational institutions and enhancing the intake capacity of the existing institutions.

# 1.1(a) Role and Organization of UGC

The University Grants Commission which came into existence on 28<sup>th</sup> December, 1953 became a statutory body of Government of India by an Act of Parliament in 1956. Section 12 of the UGC Act provides that the Commission shall in consultation with the concerned universities, take all such steps as it may think fit for the promotion and coordination of university education and for the maintenance of standards in teaching, examination and research.

The UGC serves as a vital link between the Union and State Governments and the institutions of higher learning. In addition to its role of giving grants to universities and colleges, the University Grants Commission

also advises Central and State Governments on the measures necessary for the improvement of university education. It also frames regulations such as those on the minimum standards of instruction and qualifications of teachers.

In order to accomplish the multi-dimensional objectives of higher education and in discharge of its cardinal function of coordinating and maintaining standards of higher education, the UGC has over the years, evolved and implemented a wide variety of programmes for realization of the goals of higher education.

#### **Organizational Structure**

The Commission consists of the Chairperson, Vice-Chairperson and ten other members appointed by the Government of India. The Chairman is selected from amongst persons who are not officers of the Central Government or of any State Government. Of the ten members, two are selected from among the officers of the Central Government to represent the Government. Not less than four, selected from amongst persons who, at the time they are selected, shall be teachers in the universities.

The remaining members are selected from amongst the following persons:

- (1) Who have knowledge of, or experience in agriculture, commerce, forestry or industry;
- (2) Who are members of engineering, legal, medical or any other learned professional; or
- (3) Who are Vice-Chancellors of Universities or who, not being teachers of universities, are in the opinion of the Central Government, educationists of repute or have obtained high academic distinctions.

The Executive Head of the UGC is the Secretary. The Commission's Secretariat was headed by the Secretary with the following staff during 2012-2013:

Group	Sanctioned Strength	Total Working Strength	Out o	of Total working Str	ength
	Strength	(% to sanctioned strength)	Women(%)	SC(%)	ST(%)
Group 'A'	105	63	26 (41.26%)	09 (14.28%)	2 (3.17%)
Group 'B'	327	255	99 (38.82%)	51 (20%)	12 (4.70%)
Group 'C'	318	135	19 (14.07%)	35 (25.92%)	12 (8.88%)
Canteen Staff	19	14	2 (14.28%)	3 (21.43%)	NIL
TOTAL	769	467	154	113	30

#### **Regional Offices**

The UGC has established seven Regional Offices as under:

S.N.	Regional Offices	Location	State/UTs covered
1	South Eastern Regional Offices (SERO)	Hyderabad	Andhra Pradesh, Tamil Nadu, Andaman & Nicobar, Puducherry
2	Western Regional Office (WRO)	Pune	Maharashtra, Gujarat, Goa, Dadra & Nagar Haveli, Daman & Diu
3	Central Regional Office (CRO)	Bhopal	Madhya Pradesh, Rajasthan, Chhattisgarh
4	North-Eastern Regional Office (NERO)	Guwahati	Assam, Meghalaya, Mizoram, Manipur, Tripura, Arunachal Pradesh, Nagaland, Sikkim
5	Eastern Regional Office(ERO)	Kolkata	West Bengal, Bihar, Odisha, Jharkhand
6	South-Western Regional Office (SWRO)	Bangalore	Karnataka, Kerala, Lakshadweep
7	Northern Regional College Bureau (NRCB)	Delhi	J&K, H.P., Punjab, Chandigarh, Haryana, U.P., Uttrakhand

#### 1.2 About Twelfth Plan

Higher education is the chief instrument for ensuring the upward mobility of the people and the advancement of the country. The Indian higher education system is being supported by Plan assistance. The University Grants Commission sponsored a number of studies on various dimensions of higher education in the country in order to develop necessary information base as a source material to prepare a report on approach and strategy for the Twelth Plan. The studies are related to Expansion, Inclusiveness, Quality and Finance. The information generated by these studies has been used for preparation of perspective of the XII Plan and the findings have helped in shaping its goals and objectives.

The main objective of the XII Plan is to expand enrolment in higher education with inclusiveness, quality and relevant education along with necessary academic reforms in the university college system. Thus, the main focus has been on expansion and access to higher education through increasing institutional capacity and enhancement of intake capacity, promotion of inclusive education through equal access to various groups inhigher education, undertaking academic and governance reforms etc.

A target of 30 % Gross Enrolment Ratio (GER) by 2017 from 15 % in 2012 was set for the XII Plan. The five per cent net increase was sought to be achieved through a dual strategy that include increasing the number of educational institutions and enhancing the intake capacity of existing institutions.

The main objectives of the XII Plan were as follows:

a) To help increase the enrolment ratio from the level of about 15 % to 20 % by the end of XII Plan

- b) Expansion of educational capacity in terms of number of universities colleges and identical institutions to meet the target of 30 % Gross Enrolment Rate (GER)
- c) To increase the enrolment rate in districts that suffer from less access to higher education
- d) To increase the enrolment educationally backward groups and bring inclusiveness
- e) To promote quality and excellence
- f) To promote relevant education
- g) To promote the use of information and communication technology and focussing on other related issues
- h) To undertake reforms in admission, examination and evaluation systems in the universities and colleges
- To improve the work efficiency of the UGC through computerization in its internal working and inter-connectivity with educational institutions, including the improvement in human resource in the UGC.
- To improve the data base and research capabilities in order to strengthen the education policies and programs on sound basis and to create a proper institutional set up.

The Commission in its meeting held on 10.05.2013 has approved the allocation of ₹19800 crore. The Plan Allocation for UGC has been divided into three broad sectors as given below:

#### (₹ In Crores)

TOTAL	₹ 19800.00
	₹ 4200.00
Centric Schemes to Self financed Universities/Colleges, New IUCs innovation Universities, Promotion of Sports and Other new schemes likely to be launched and other miscelleneous. programmes	
New State Universities and Colleges to be included Under 12 (B), Teacher/Students	₹ 726.00
Regional Office, NRCB and Delhi Colleges	₹ 2026.00
State Universities	₹ 2048.00
Support to Deemed Universities under the Central Govt.	₹ 300.00
Support for Central Universities	₹ 10500.00

It has been **decided to discontinue** the following schemes with effect from the finance year 2013-2014. The expenditure incurred/to be incurred towards the schemes shall be met from the Head "Committed Liabilities" indicated at SI. No. 51, listed at Budget Allocation.

- 1. Lifelong Learning & Extension
- 2. Centres for Study of Social Inclusion and Exclusion

- 3. Innovative Programme
- 4. Establishment/up gradation of Computer Centres.
- 5. Development Assistance for upgradation of existing and new management departments in universities
- 6. UGC-info net connectivity programme
- 7. UGC-info-net Digital Library Consortium
- 8. UGC-Network Resource Centres
- 9. Jubilee, Centenary grants to Colleges
- 10. Setting up of Media Centres/affiliated media centres
- 11. Junior Research Fellowship for ME/M.Tech. for GATE Qualified Candidates
- 12. Centres under New Scheme

#### The following schemes have been grouped with other schemes:

- 1. Human Rights & Duties Education (HRDE)- grouped with GDA
- 2. Capacity Building of Women Managers- grouped with Women Study Centre
- 3. Promotion of Yoga Education- grouped with Promotion of Sports
- 4. ENCORE- grouped with GDA
- 5. Instrumentation Maintenance Facilities- grouped with GDA
- 6. Development of sports infrastructure and equipment in universities and colleges- grouped with Promotion of Sports
- 7. Appointment/honorarium of Guest/Part time teachers-grouped with GDA

The expenditure incurred/to be incurred towards the above seven schemes shall be met from the Head of those schemes with which these have been grouped.

The Commission has also decided to continue or launch the follow new schemes during the XII Plan:

- Medal Winners
- 2. Incentives for Resource Mobilization

# 1.3 Special Cells Functioning in the UGC

### (a) Right to Information Act (RIA) Cell

The UGC has established the Right to Information Cell as per the Right to Information Act, 2005. The CPIO is the overall Coordinator for the entire office of UGC. There are 18 Appellate Authorities and 30 PIOs in the UGC including the main office, branch and regional offices.

During the year 2012-2013, the UGC had received and disposed as many as 10249 RTI applications and 592 appeals. The RTI fee collected had been ₹1,13443 and the additional fee during 2012-2013 was ₹ 96,502.

#### (b) Pay Scale Cell

The Pay Scale Cell, set up on 1984, is entrusted with the responsibility of coordinating the work of Pay Review Committees set up from time to time. It also interacts with the national level organizations of teachers and also the MHRD in matters relating to Pay Scale and service conditions of teachers in Universities and Colleges. During the reporting year 20012-13, the following important decisions have been taken and conveyed to the universities:

# 1. New Regulations 2010 on minimum qualifications for appointment of Teacher & Other Academic Staff:

Pay Scale section has issued 1<sup>st</sup> amendment (Regulation 2011) regarding UGC Regulations on Minimum qualifications for appointment of Teachers and other Academic Staff in Universities and colleges and measure for the maintenance of standards in Higher Education, 2010.

# 2. The issue for Extension of date upto 31.12.2013 for attending Refresher/Orientation Courses for teachers.

The Commission considered the issue for attending Refresher Courses for teachers/Assistant Librarian/College Education for placement/promotion under CAS. The UGC circulated to extend the date for participation in Orientation/Refresher Courses in respect of Teachers/Assistant Librarian/College Librarian/Assistant Director of Physical Education/College Director of Physical Education for placement/promotion under CAS upto 31.12.2013 for the purpose of career advancement.

The aforesaid decision was circulated by the Commission vide its letter No.F.1-2/2009 (PS) dated 07.12.2012 to all the Universities/State Governments/Union Territories/Regional Offices of UGC.

#### Appointment of UGC Observers for promotion from Reader to Professor under Career Advancement Scheme for the period from 2012 to 2013

The UGC has been monitoring the selection process for promotion from Reader to the post of Professor under CAS in all recognized Universities operating in India by appointing a UGC Observer. This arrangement has been made to ensure that the procedure laid down for the purpose is being complied with by the Universities. During the reporting year i.e. 2012-13, as many as 100 UGC observers were appointed to oversee the selection process for promotion from the post of Reader to the post of Professor under CAS. As many as 160 reports submitted by the Observers had been processed and conveyed the approval of UGC to the concerned universities.

#### (c) SC/ST/OBC Cell

The SC/ST/OBC Cell of UGC monitors the effective implementation of the Reservation Policy for SC/ST & OBC in admissions, teaching and non-teaching posts in universities and colleges. A Standing Committee on SC/ST/OBC has been constituted to oversee the effective implementation of the reservation policy in universities. The Committee is represented by academic experts, former Vice-Chancellors and distinguished persons in the field of higher education. The Standing Committee and Sub-Standing Committee meet from time to time and monitor the status of reservations and the backlog in vacancies in Universities and Colleges.

#### (d) Minorities Cell

The Minorities Cell of UGC deals with the issues relating to minorities, like giving the status of Deemed Universities to Minorities Institutions, providing affiliation to Minorities Institutions with the Universities and other minority - related issues.

#### (e) Vigilance Cell

Vigilance Cell is functioning in the UGC in accordance with the instructions of the Government of India to keep a close watch on official functioning so that no one indulges in acts of corruption. The Cell, generally, is headed by an officer of Joint Secretary rank or above on the recommendations of the Chairman, UGC, and its functioning is duly vetted by the Central Vigilance Commission. The CVO is responsible for the prevention and detection of corruption cases in the UGC, Universities / Colleges and take a legal action wherever necessary.

The CVO is to further ensure the following:

- Maintaining proper surveillance on officers of doubtful integrity.
- Ensure prompt and proper observance of Conduct Rules relating to integrity covering (i) statement
  of assets and acquisitions (ii) gifts (iii) relatives employed in private firms or doing private
  business (iv) benami transactions.
- Location of sensitive spots, regular and surprise inspections of such spots and proper scrutiny
  of personnel who are posted in sensitive positons.
- Introduction of preventive measures for bringing transparency and simplicity in the process of allocation and disbursement of grants to universities and colleges.

During 2012-2013, the Vigilance Cell received complaints from CVC (17), MHRD (34), CBI (4) and 245 other complaints from various Universities / Colleges and other agencies. The Complaints received from Universities and Colleges were forwarded to the concerned Bureau of UGC for taking necessary action. The complaints of sensitive nature were placed before the Enquiry Committee appointed by Chairman, UGC. The Cell initiates action according to the recommendations of the Vigilance Enquiry Committee and takes up the matter with respective Bureaus.

#### (f) Legal Cell

The Legal Cell coordinates the Court Cases and the Standing Counsels engaged in different courts and tribunals all over India. The Cell seeks opinions of the nominated Legal Consultants required on different matters relating to all the Bureaus of UGC. Secondly, the Cell also deals with Cases pertaining to various Courts including Lower Courts, the Central Administrative Tribunal, High Courts and the Supreme Court of India.

Presently, most of the running cases are regarding pay scales, qualifications, age of superannuation, selection of teaching and non-teaching staff of the Universities and Colleges, admission in Professional Courses, Common Entrance Test, and Establishment of different Institutions / Fake Institutions etc. Some cases also relate to Administrative matters of the UGC staff.

Presently, the total number of cases involved and expenditure incurred on them during 2012-13 is as under:

Grant paid 12 <sup>th</sup> Plan (2012-2013)				
Year	No. of cases involved	Expenditure Incurred (₹ in lakhs.)		
2012-2013 (up to 31.03.2013)	1034	224.00		

#### (g) Desk: Parliament Matters

Desk: Parliament Matters in the UGC office coordinates the replies to Parliament Questions received from various Ministries of the Govt. of India particularly the Ministry of Human Resource Development related to higher education.

The number of parliament questions received / replied during the budget / monsoon / winter Sessions of Lok Sabha / Rajya Sabha during 2012-2013 is given below:

Year	Total number of Parliament Questions	Out of Total, Number of Starred Questions	Number of Assurances
2012-13	533	53	7

#### (h) Internal Audit Cell

The Internal Audit Cell has been functioning in the UGC headed by a Deputy Director are supported by Audit/ Junior Audit Officers who are on deputation from the Government of India. The Cell also conducts the audit of UGC Regional Offices and Inter-University Centres established by the UGC within the university system. Besides, the Internal Audit Cell advises the UGC on various financial as well as administrative matters. The Cell is also entrusted with the work of pre-audit of pension payment cases, GPF/CPF final payment cases, pay fixation, contract documents and other matters entrusted to it from time to time. It also examines post-audit of accounts, test checks of grant-in-aid registers and sanction, pursuance / settlement of objections made in statutory audit and coordination with various concerned bodies in connection with replies to paras of audit report.

#### (i) Cell against Malpractices

The Cell against MalPractices established on 30 May, 1996 deals with matters relating to the existence/ functioning of fake or unrecognized universities/ institutes in the country which are awarding degrees in contravention of UGC Act, 1956. These are not established institutions under State Act or Central Act or Provincial Act or an Institution specially empowered to confer or grant degrees. Therefore, the fake Universities/ Institutes are not recognized under Section 2(f) of the UGC Act, 1956. The basic objective of the Cell is to collect information through print media and other sources and bring it to the notice of the commission as well as to do liaising with different agencies of the Central Government of India/State Governments to take necessary action against fake institutions.

The list of these 21 Fake Universities is given at Annexure.

#### (j) Cell against "Sexual Harassment of Women at Work Place"

To look into the grievances of women employees at work place, the UGC has set up Cell against "Sexual Harassment of Women at Work Place" which is headed by Dr. (Mrs.) Renu Batra, Joint Secretary, UGC. During the period under report, there were no instances of any complaints.

#### (k) Anti-Ragging Cell

In pursuance to the Judgment of the Hon'ble Supreme Court of India dated 8.5.2009 in Civil Appeal No. 887/2009), the University Grants Commission has framed "UGC Regulations on curbing the menace of ragging in higher educational institutions, 2009" and notified them on 17th June, 2009 which are in force. The UGC advises all universities that the regulations are mandatory.

The Commission has made it mandatory for all institutions to incorporate in their prospectuses the directions of the Government regarding prohibition and consequences of ragging. The Commission has included a specific condition in the utilization certificate in respect of any financial assistance or grants-in-aid to any institution under any of the general or special schemes of the Commission that the institution has complied with anti-ragging measures. UGC reminds all universities every year before the start of the academic session through public notices, website and letters to universities to ensure strict compliance of anti-ragging measures. Recently, a public notice regarding curbing the menace of ragging in higher educational institutions has also been published on 19.7.2013. A video film on anti-ragging produced by CEC has been uploaded on the UGC website and all universities have been asked to give it wide publicity amongst students, staff, other stakeholders and colleges under their jurisdiction. The UGC has made it mandatory for all students/parents to submit anti-ragging related affidavits to the institutions at the time of admission.

A nationwide toll free anti-ragging helpline 1800-180-5522 has been established which can be accessed by students in distress owing to ragging related incidents. The helpline has been established with call centre facilities in 12 languages, viz. English, Hindi and regional languages (Tamil, Telugu, Malayalam, Kannada, Punjabi, Marathi, Oriya, Assamese, Gujarati and Bengali), for helping victims of ragging besides facilitating effective action in respect of such incidents. The Helpline directly receives complaints from the complainant/

victim of ragging. The same is forwarded by the help-line to the respective institutions and the local administration (SHO & SP) for taking necessary corrective action. On receipt of complaints about ragging, the UGC seeks the action taken report from the concerned institutions. An Anti-Ragging Cell is functioning in UGC to coordinate the various anti-ragging measures. All complaints regarding alleged ragging incidents received in the UGC are being promptly attended to and action taken is sought from the concerned institutions. In cases of delayed response, repeated reminders are made and when no action taken is reported, punitive action is initiated.

During the last year, ever since the inception of the helpline, i.e. from April, 2012, 69 alleged ragging complaints were received.

The UGC has brought these complaints to the notice of respective institutions and vigorously followed them up through reminders and show-cause notices for taking urgent and immediate action in this regard. 38 Complaints were closed during 2012-13 at the level of UGC. A total of 29 cases out of these were forwarded to other councils. In 02 cases action taken report is awaited and in case no response is received, relevant punitive action shall be initiated as per the UGC Regulations on curbing the menace of Ragging, 2009.

Two Project officers and two Project Associates have been appointed to look into the matters of compliance of Regulations in 622 universities and 30, 000 colleges.

A tripartite agreement among the UGC, Ed.CIL and M/s Planet E-Com Solutions Pvt. Ltd. was signed on 29.3.2011 for the development of an anti-ragging web portal at a cost of ₹ 58.42. as per the requirement of the Supreme Court Judgment. The Web Portal was launched on 26<sup>th</sup> July, 2012 by Hon'ble Minister ShriKapilSibal.

The Hon'ble Supreme Court vide Civil Appeal No. 887 of 2009 in its judgment dated 8.5.2009 had constituted a Committee comprising of psychiatrists/mental health specialists etc. to ascertain the psychological impact of ragging on students and recommend urgent and mandatory mental health measures to be implemented in Schools, Colleges and all educational and vocational institutions, so as to avoid the occurrence of ragging.

The UGC has approved a proposal of the Committee constituted by Hon'ble Supreme Court to conduct **Psycho Social Study of Ragging** in selected educational institutions in India. An amount of ₹49.12 Lakh was approved and ₹ 24,56,000/- was released for the purpose on 5.10.2012.

The Commission constituted a Coordination group and the first meeting of the coordination group was held on 16.10.2012.

The UGC has appointed through tendering process as per Govt. of India rules a new agency viz. M/s SyrexInfoservices India Pvt. Ltd. for Anti Ragging Helpline.

UGC has appointed Prof AmanSatyaKachroo Trust and . Raj Kachroo, Founder Trustee as a Monitoring Agency (NGO) for a period of one year from 02.06.2012. The tenure of the monitoring agency was extended for six months and an advertisement for EOI (Expression of Interest) on 11.07.2013 for NGO/NGA was issued on 11.07.2013.

For selection of NGO/NGA the meeting was held on 23.8.2013 Expression of Interest (EOI) under which it was decided to re-examine the EOI and review the terms and conditions by the Committee.

An Inter Council Committee meeting was held on 16.04.2013. It was decided in the meeting that the complaints should be forwarded directly by the monitoring agency to various councils keeping UGC in the loop. In the meeting, the UGC informed the councils that the process of filing an affidavit is a simple process where there would be no need for stamp paper or for a Notary. Students can go on line and download an affidavit.

In the 493<sup>rd</sup> meeting held on 10.05.2013, Following draft amendment of "UGC Regulations on curbing the Menace of RAGGING in Higher Educational Institutions, 2<sup>rd</sup> Amendment, 2013" was approved.

In UGC Regulations on Curbing the Menace of Ragging in Higher Educational Institutions, 2009, (hereinafter referred to as the Principal containing the following shall be deleted:

"Solemnly affirmed and signed in my presence on this (day) of (month, year) after reading the contents of this affidavit.

#### Oath Commissioner"

The above amendment was sent for the approval of the MHRD and law Ministry dated 27.05.2013.

The UGC has issued a circular to all universities dated 28.06.2013, for the constitution of various Committees and compliance of UGC Regulations on curbing the menace of Ragging in Higher Educational Institutions, 2009. Also, a letter was sent to the Vice-Chancellors on 02.08.2013 regarding the menace of ragging in higher education and they were requested to display hoardings, distribute pamphlets etc against ragging. The UGC published in the leading newspapers a public notice on 19.07.2013 on curbing the menace of Ragging in Higher Educational Institutions.

The UGC has also appointed two project officers & two project associates for the compliance of UGC regulations in this higher educational institutions.

Detail of anti-ragging complaints received from 1st April, 2012-13 are given as under:

S. No.	Year	Total no. of complaints received in the year 2012-2013	No. of cases where action taken reported by Institutions	Pending complaints	Remarks
1.	1 <sup>st</sup> April, 2012 to 31 <sup>st</sup> March, 2013	69	38	2	29 cases forwarded to other councils & 2 complaints against the faculty sent to other section for further action.

Two pending complaints have been forwarded to SU-I & SU-II sections of the UGC (Main office) for further necessary action.

#### 1.4 Publications

The Publication Bureau has been bringing out various publications such as UGC Annual Report, Guidelines for various schemes/ programmes being implemented in Higher Education Sector, UGC enactments, Reports on UGC- Conferences, Committee Reports and Statistical Reports/Forms. It also gets various stationery items printed for use by various UGC officials viz; visiting cards, envelops, UGC TA/DA forms, certificates of UGC Hindi Divas and the Annual Confidential Report (ACR) proforma.

The details of expenditure incurred towards printing of Publications/other items during XIIth Plan period are as under:

Year	Expenditure (₹ in lakhs)
2008-2009	12.59
2009-2010	9.90
2010-2011	8.08
2011-2012	25.51
2012-2013	7.11

#### List of Publications printed during 2012-2013

SI.No.	Printed Documents	No. of Copies
1.	UGC Annual Report, 2010-11 (English)	1000
2.	UGC Annual Report, 2010-11(Hindi)	500
3.	UGC Annual Account, 2010-11(English)	100
4.	UGC Annual Account, 2010-11 (Hindi)	100
5.	Digital Print out & printing of Folder on Higher Education at a Glance	1500
6.	Re-printing of UGC Act,1956	500
7.	Printing of Stationery items(Visiting Cards, Letter Heads & Envelopes etc. of UGC Officials	As per requirement
8.	Printing of UGC XI Plan Guidelines Nos. 3, 49, 51 & 52	1000 copies each
9.	Printing of Certificate for Hindi Diwas	100
10.	Printing of Diwali Greeeting Cards for Chairman, UGC	200
11.	Re-printing of UGC Notification on Revision of Pay Scales	500
12.	Re-printing of UGC Act,1956	500
13.	Digital printing of Rashtrya Uchchtar Shiksha Abhiyan (RUSA)	100

# 1.5 Budget and Finances of UGC

The UGC Act empowers the Commission to allocate and disburse funds, out of the fund of the Commission, to universities, colleges and other institutions of higher education in the form of Maintenance (Non-Plan) and Development (Plan) grants through various programmes / schemes of the Commission to maintain and improve standards in the higher education sector. The budget for the year 2012-2013 had been as given in the Table 1.1.

Table 1.1: Budget for the year 2012-2013

S.N.	Budget Head	Plan Allocation (₹ in Crores)		in Crores) Non-Plan Allocation (₹ i	
		BE	RE	BE	RE
1.	General	6351.15	5639.19	4794.17	4722.96
	Total	6351.15	5639.19	4794.17	4722.96

The details of the Plan and Non-Plan grants received from the Central Government and grants released to universities/institutions during 2012-2013 are given in the following Tables 1.2, 1.3, 1.4 & 1.5.

Table 1.2 : Grants received during 2012-2013

(₹ in crore)

S.N.	Budget head	Plan Grants Received	Non-Plan Grants Received
1.	General	4960.79	4686.78
2	Unspent Balance (2011-12)	949.40	85.67
	Total:	5910.19	4772.45

Table 1.3: Grants received during 2012-2013 under Plan & Non-Plan (General)

S.N.	Grants Received from	Plan (₹ in Crores)	Non-Plan(₹ in Crores)
1.	MHRD, Shastri Bhawan, New Delhi	4960.79	4686.78
2.	Ministry of Social & Justice		
	Empowerment, New Delhi	0.00	0.00
3.	Ministry of Tribal Affairs, New Delhi	45.00	0.00
4.	Ministry of Minority Affairs, New Delhi	66.00	0.00
	Total	5071.79	4686.78

Table 1.4: Plan Grants Released to Institutions during 2012-13

S.N.	Type of Institutions	Plan Grants (₹ in Crores)	(% of total Plan Grants)
1.	State Universities	1139.07	19.27
2.	Colleges of State Universities	335.73	5.68
3.	Central Universities	2243.17	37.95
4.	Colleges of Central Universities	39.23	0.66
5.	Inter-University Centres	218.20	3.69
6.	Institutions Deemed to be Universities	120.27	2.03
7.	Miscellaneous/Non- Universities & Institutions	83.36	1.41
8.	Online Payment through banks for Scholarships/Fellowships	10.81	0.18
9.	Regional Centres	1111.39	18.80
10.	Establishment	6.17	0.10
	TOTAL	5307.40	89.77

Table 1.5: Non-Plan Grants Released to Institutions during 2012-2013

S.N.	Type of Institutions	Non-Plan Grants	% of total Non-Plan Grants
1.	Maintenance to:		
	a) Central Universities		
	(including UCMS)	3085.20	64.65
	b) (i) Colleges of Delhi	1143.71	23.96
	(ii) Colleges of BHU	27.45	0.58
	c) Institutions Deemed to		
	be Universities	247.33	5.18
	d) Colleges of Central Universities	55.47	1.16
2.	State Universities	12.47	0.26
3.	Inter- University Institutions/Centres	69.39	1.45
4.	State Colleges	1.77	0.04
5.	Administrative Charges (Head Office)	58.25	1.22
6.	Administrative Charges		
	(Regional Offices)	4.87	0.10
	Total:	4705.91	98.61

# 1.6 Joint Cadre Review Committee (JCRC) for Central and Deemed to be Universities

On the behest of the MHRD, the UGC set up a Joint Cadre Review Committee (JCRC) on uniform staffing pattern of the non-teaching staff of Central Universities, the UGC maintained Deemed to be Universities and the Delhi Colleges. The objective of the JCRC is to recommend complete framework of uniform service conditions for the non-teaching staff (Group A,B,C & D) of these institutions.

The UGC has submitted the report of the JCRC to the MHRD in three phases after consideration and approval of the Commission as under:

- Report on Library Services Cadre was submitted vide letter No.F.23-1/2005(JCRC) dated 18<sup>th</sup> January, 2008.
- The report on 15 identified services/cadre structures, i.e. (i) Administrative/ Ministerial Services, (ii) Secretariat Services, (iii) Transport Services, (iv) Guest House/Hostel/Canteen Services, (v) School Teachers, (vi) Security Services, (vii) Sanitation Services, (viii) Official Language Cell, (ix) Photography/Reprography Services, (x) Music Services, (xi) Sports/Games Services, (xii) Horticulture /Garden Services, (xiii) Agricultural/Veterinary Services, (xiv) Religious Services and (xv) Research/Statistical Services was forwarded vide letter No.F.6-7/97(JCRC) dated 12th June, 2009.
- 3. The report on 8 services/cadre structures i.e. (i) Press & Publication Services, (ii) Museum/ Archives Services, (iii) Technical /Laboratory Services, (iv) Engineering Services, (v) Workshop services, (vi) University Science Instrumentation Centre, (vii) Health and Medical Services and (viii) Information and Communication Technology (ICT) Services was forwarded to the MHRD vide letter No.F.6-7/97(JCRC) dated 23<sup>rd</sup> September, 2010.

The reports are under the consideration of the MHRD.

# Implementation of ACP/MACP schemes in Centrally Funded Institutions

In order to bring uniformity in the implementation of the ACP Scheme in Central Universities, UGC maintained Deemed to be Universities and Delhi Colleges, the UGC has constituted a Standing Committee. It was decided that Universities may implement the ACP Scheme on their own on the basis of the guidelines developed by the Committee after taking into consideration the observations/recommendations of the Standing Committee on the ACP Scheme with regard to individual cases considered by the Committee in the past, in respect of its non-teaching employees. After getting the approval of the MHRD, the UGC conveyed the approval vide its letter dated 9th July, 2010 for the extension of the MACP to Central Universities, UGC maintained Deemed to be Universities and Delhi Colleges to its non-teaching employees.

#### Implementation of 6th Central Pay Commission's Recommendations

Pursuant to the Government of India, Ministry of Human Resource Development vide O.M.No.2-1/2008-U.I(A) dated 6<sup>th</sup> October, 2008 extending 6the Central Pay Commission recommendation to the Quasi-Government Organizations, Autonomous Organization and Statutory Bodies set-up and funded/ controlled by Central Government, the UGC sent a proposal for the revision of scale of pay in respect of non-teaching staff of Central Universities, UGC maintained Deemed to be Universities and Delhi Colleges vide letter No.F.20-1/2008(JCRC) dated 3<sup>rd</sup> December, 2009 for approval. The matter is under consideration of the MHRD.

In addition to 21 fake Universities as mentioned above, there are two more institutes which are not recognized by the UGC under Section 2(f) and Section 3 of the UGC Act, 1956. The names of these two universities are Bhartiya Shiskha Parishad, UP and Indian Institute of Planning and Management (IIPM). Therefore, these two institutes are also not empowered to confer degrees. In respect of these two institutes the court instructed the UGC not to put them in fake Universities list. The brief details of these two fake universities are as given below:

#### A. Bhartiya Shiksha Parishad, Lucknow, UP.

The Bhartiya Shiksha Parishad is a registered Society under 21 of 1860 of the Societies Registration Act of UP. It is neither recognized by the UGC under Section 2(f) and Section 3 of the UGC Act, 1956. In the year, 2011 the UGC placed the name of Bhartiya Shiksha Parishad in the footnote of list of fake universities. It is also not recognized by the National Council for Teacher Education (NCTE) for award of B.Ed/M.Ed degrees. Any degree conferred by Bhartiya Shiksha Parishad is not valid for employment purpose and in pursuit of higher education. Recently, the Gauhati High Court has sent a copy of writ-petition (c) No. 5582 of 2011 in case of Mukta Ram Deka & Another versus State of Assam and others. Hon'ble Mr. Justice Hrishikesh Roy in his order dated 24-5-2013 announced that B.Ed degree awarded by Bhartiya Shiksha Parishad, UP is not legally valid as it is not approved by NCTE. The Gauhati High Court forwarded a copy of this order to the UGC, Bahadur Shah Zafar Marg, New Delhi-2 and also forwarded a copy of this order to Bhartiya Shiksha Parishad, Bharat Bhawan, Matiyari Chinhat, Faizabad Road, Lucknow-227150(UP).

The Bhartiya Shiskha Parishad has filed various cases in the courts since 1991.

#### B. IIPM

Indian institute of Planning and Management (IIPM) is a registered Society, registered under Societies Act, 1860, involved in academic. It is not a University as per Section 2(f) and Section 3 of UGC Act, 1956 and as to its establishment criteria. It is not established either by the Central Act, State Act or Provincial Act. This institute is not recognized by the UGC. Courses offered by the IIPM are not approved by the AICTE.

The UGC included the name of IIPM in the list of fake Universities/Institutes maintained on 13-6-2008 but later on, as a result of court orders dated 27-6-2008, the UGC deleted the name of IIPM from the list of fake Universities/Institutes on 29-7-2008 with the conditions:

That the advertisement, if any, issued by the IIPM shall indicate clearly the courses which the IIPM will offer to the students making it clear that the courses offered by the IIPM would only result in, if at all, in an award of a MBA/BBA degrees issued by International Management Institute at Belgium (IMI, Belgium). It is made clear that IIPM shall not use the word MBA/BBA in the advertisement or publicity material without indicating that these degrees are awarded by IMI.

- 2) UGC shall, in lieu of (i) above, remove the name of the IIPM from the state-wise list of 'fake' universities appearing on the UGC website.
- 3) UGC shall, however, be free to extend awareness by way of advertisements or even through their website that the courses offered by the IIPM are not recognized by UGC.

Thereafter, every year the UGC, specifically, issues a 'Public Notice' in newspapers in Hindi and English to inform the general public, students and parents at large that IIPM is not a university within the meaning of Section 22 and 2(f) of the UGC Act, 1956. The IIPM does not have the right of conferring or granting degrees as specified by the UGC under Section 22(3) of the UGC Act, 1956.

The UGC issued 'Public Notice'/ 'Press Release' for awareness of general public/students in the leading daily newspapers in Hindi and English at the beginning of academic session along with the **list of fake universities/institutes**, cautioning the aspiring students not to seek admission in these institutions. The recent development in the court case of IIPM as per orders of Delhi High Court is that the IIPM is to be given hearing in the UGC office and the UGC will be holding a meeting with IIPM representatives and UGC experts in Septmeber, 2013.

For the awareness of general public/students/parents, the UGC put up the list of fake institutions and also "Public Notice" on IIPM on its website i.e. www.ugc.ac.in.

The Cell against Malpractices issues circular to all the Education Secretaries /Principal Secretaries of States to give wide publicity and take appropriate administrative action against the fake universities/institutions functioning within their respective states to save the future of aspiring students. They also appraise the students & public that the degree/diploma/certificates awarded by such universities/institutions are not valid for further studies or employment purpose.

The Legal Cell of the UGC attends to the court cases of fake Universities, and court cases filed relating to fake Universities rest with them. In the year 2013, the Cell against Malpractices received copies of two court orders relating to Commercial University Limited, Daryaganj, Delhi (that the name of Commercial University Ltd. cannot be removed from the list of fake Universities of UGC as it is not a University within the definition of Section 2(f) and Section 3 of the UGC Act, 1956) and Bhartiya Shiksha Parishad (regarding offering of B.Ed degree by BSP as invalid). The MPC Section also offers comments in the Legal matters filed by the fake Universities as per the UGC Act, 1956 and also make available relevant papers as per requisition of the case.

# 1.7 Major Decisions during the Year

In discharge of its cardinal function of coordinating and maintaining standards of higher education, and for realization of the goals of the XII Plan, the UGC has taken several measures during the first year of the XII Plan (2012-2013).

#### UGC (Establishment of Mechanism for Grievance Redressal) Regulations, 2012

The UGC regulations on grievance redressal are now in place. These regulations make it mandatory for every university and institution to set up effective mechanism for prompt and timely redressal of grievances of the students. The regulations also provide for appointment of an Ombudsman to look into the complaints of the students.

#### UGC (Promotion of Equity in Higher Educational Institutions) Regulations, 2012

Similarly the UGC (Promotion of Equity in Higher Educational Institutions) Regulations, 2012 ensures that there is no discrimination against any student on the basis of caste, creed, religion, community or language and to ensure strict implementation of the reservation policy of the government of India.

- The guidelines on Students entitlements have been notified separately. These guidelines have been issued by UGC to help students, teachers, administrators and institutions understand the minimum entitlements of the students.
- UGC (Mandatory Assessment and Accreditation of Institutions) Regulations, 2012

Through regulations, it is mandatory for every university and other institutions of higher education to get themselves assessed and accredited by NAAC or any other agency identified by the UGC.

 UGC (Promotion and Maintenance of Standards of Academic Collaboration between Indian and Foreign Education Institutions) Regulation, 2012.

In order to formalize and to put in place an effective mechanism for collaboration between Indian and foreign higher educational institutions, the UGC has recently "UGC (Promotion and Maintenance of Standards of Academic Collaboration between Indian and Foreign Education Institutions) Regulation, 2012.". The Regulation will ensure that only reputed Foreign institutions collaborate with their Indian counterparts, which will benefit the Indian Institutions.

- UGC issued the 1<sup>st</sup> amendment (Regulation 2011) regarding UGC Regulations on Minimum qualifications for appointment of Teachers and other Academic Staff in Universities and colleges and measure for the maintenance of standards in Higher Education, 2010.
  - Secondly, the introduction of API scoring through the PBAS methodology stipulated in the Regulation 2010 in recruitment and promotion of teachers and other academic cadre increases the suitability and competence of teachers in this profession.
- UGC considered the recommendation of the Expert Committee for specification of B.Voc. Degree and approved its inclusion under Section 22 of the UGC Act, 1956.
- The regulatory functions with regard to Distance Education programmes in higher education have now been entrusted with the University Grants Commission. The Distance Education Council which was the erstwhile regulator of Distance Education programmes, has been dissolved and all regulatory functions are now looked after by the UGC.

• Allocated ₹ 25 crores for a period of 5 years for the execution of the Joint Obama-Singh 21<sup>st</sup> Century Knowledge Initiative (OSI) Programme. The Commission also approved the action taken in inviting the proposals from Indian side and final award of four (4) proposals in the first year of OSI Programme.

The Commission further approved the award of 300 Post Doctoral Fellowships to Indian Scholars for studying in US as per the time schedule decided upon.

It was further decided that since a lot of bilateral and multi-lateral cooperation's are being envisaged in the near future with various countries, UGC may suitably enhance the budgetary allocation to support bilateral & multilateral activities during the XII Plan.

- Approved the UGC (Prevention of caste based Discrimination/Harassment/Victimization and Promotion of Equality in Higher Educational Institutions) Regulations, 2012.
- Decided to accept the recommendations of the UGC Expert Committee for upgrading Department of Defence and Strategic Studies to Departments of National Security Studies, as per the advice of the Expert Committee set up by the M/HRD. The Commission further decided that this activity may be supported during the XII Plan Period and report of the UGC Expert Committee may be posted on the UGC website. The Commission further decided that support to a maximum of 10 Universities may be done during the XII Plan Period.
- Considered the issue of extending all the XI Plan Schemes which are in operation now and decided to continue the same during the XII Plan till such time the new guidelines are finalized.
- Decided in the matter relating to UGC issuing a letter to State Private Universities and the subsequent inclusion of the State Private University in the list maintained by the UGC on its website. It was decided that the name of a State Private University be posted on UGC website after the University Act is examined by UGC and found to be as per the UGC norms. The information on UGC website should clearly indicate whether the university has been inspected by UGC, whether the university has submitted compliance of deficiencies pointed out by the UGC Committee, whether the compliance submitted has been accepted by UGC in addition to all other related information.

The Commission emphasized that all pending inspections to State Private Universities should be completed within six months time after the required information is received from the university. It was also decided that the criteria for nomination of experts on these committees should be laid down and a pool of experts should be created. All Commission Members agreed to send names of experts who could be nominated on such Visiting Committees to Private Universities.

Further decided that the following information with regard to Private Universities may be uploaded on the UGC Website:

- (a) No. of Private Universities included in the UGC list.
- (b) No. of Private Universities inspected by the UGC and approved by the Commission.

- (c) No. of Private Universities inspected, reports placed before the Commission but item deferred.
- (d) No. of Private Universities inspected, but reports could not be placed before the Commission.
- (e) No. of Private Universities where Committee has been constituted but yet to be visited.
- (f) No. of Private Universities which have not yet submitted the requisite information as requested by the UGC in prescribed format.
- (g) No. of Private Universities which have submitted the requisite information as requested by the UGC in the prescribed format but the bureau is yet process the case.
- Decided that UGC should take steps to invite online applications from colleges for inclusion under section 2(f) and 12(B) of the UGC Act, 1956. The information received from colleges should also be uploaded on UGC website so that objections, if any, to this information can be filed by the public. This would keep a check on colleges from giving incorrect information.
- Considered the report of the Expert Committee for establishing "Innovation Universities" and "Innovation Centres" in the country and agreed that a scheme on "Innovation Universities" may be instituted by the UGC during the XII Plan period. It was decided that a few universities may be selected from (a) the existing universities, which are publicly funded by Central/State Governments and (b) deemed to be universities classified under Category 'A' by the Tandon Committee appointed by the MHRD. However, no grants would be released to self-financing deemed to be universities.

Agreed that the Centres with Potential for Excellence in a Particular Area (CPEPA) identified by UGC may be re-designated as "Centres with Potential for Excellence and Innovation" in the XII Plan and may be encouraged to work in new areas of knowledge through research and innovation.

Considered and gave in-principle approval to the guidelines for the scheme of Innovation Universities. It was decided that the Commission Members may send their comments within a week, which may be placed before the expert committee on Innovation Universities and Centres for their consideration and finalization of the guidelines.

Decided that this scheme should be extended to colleges also and separate guidelines may be prepared by the same committee for the college sector.

- Considered and approved, in principle, the guidelines for the scheme on Joint Appointment by Universities and Research Institutions. It was further decided that the Commission Members may send their comments within a week to Prof. Hasnain and Prof. D. N. Reddy for finalization of the guidelines. The Chairman, UGC was authorized to approve the revised guidelines and take necessary further action in the matter.
- Approved the establishment of Pt. Madan Mohan Malviya Chair in Banaras Hindu University on commemoration of 150th Birth Anniversary of Pt. Madan Mohan Malaviya Ji on the lines of

Rajiv Gandhi Chair. It was decided that the Rajiv Gandhi Chair guidelines may be taken as model guidelines to be followed for establishment of Chairs in future.

It was further decided that the Banaras Hindu University may be asked to submit a detailed proposal on the model of Rajiv Gandhi Chairs.

- Approved introduction of One Year LL.M. Degree Programme only in such Universities/Institutions
  which have a Centre for Post-Graduate Legal Studies.
- Ratified the decision taken by the Chairman, UGC in conveying the UGC's approval for the establishment of Aligarh Muslim University Centers at Murshidabad (West Bengal) and Malapuram (Kerala). The Commission further decided that in future in such cases a note explaining the nature of urgency in approving such proposals may also be included.
- Approved of the creation of 200 posts under Faculty Recharge Programme and approved the same. The Commission further considered the Rules, Terms & Conditions and Tripartite MoA on Faculty Recharge Programme and approved the same.
- Approved the criteria and cut-off marks for NET examination for lectureship held in December, 2012 and approved the same. The Commission further decided that criteria and cut-off marks may be put on UGC website for the benefit of the students taking the examination. As indicated under item No. 1.01(b) (ii), the Commission decided to have a half-a-day meeting exclusively to discuss issues relating to NET examination in the month of January, 2013. It was further desired that DS (NET) may prepare a status note in this regard highlighting the issues involved.

Further decided that e-certificate may be issued to the candidates immediately after the examination.

Resolved to sanction proposal from the Meta University. The Commission further resolved that
an analysis of feedback received from the existing model be made before its extension to other
meta universities.

# **List of Fake Universities**

	Bihar
1.	Maithili University/Vishwavidyalaya, Darbhanga, Bihar.
	Delhi
2.	Commercial University Ltd., Daryaganj, Delhi.
3.	United Nations University, Delhi.
4.	Vocational University, Delhi.
5.	ADR-Centric Juridical University, ADR House, 8J, Gopala Tower, 25 Rajendra Place, New Delhi-110008.
6.	Indian Institute of Science and Engineering, New Delhi.
	Karnataka
7.	Badaganvi Sarkar World Open University Education Society, Gokak, Belgaum (Karnataka)
	Kerala
8.	St. John's University, Kishanattam, Kerala
	Madhya Pradesh
9.	Keserwani Vidyapith, Jabalpur (M.P)
	Maharashtra
10.	Raja Arabic University, Nagpur
	Tamil Nadu
11.	D.D.B. Sanskrit University, Putur, Trichi, Tamil Nadu.
	West Bengal
12.	Indian Institute of Alternative Medicine, Kolkatta
	Uttar Pradesh
13.	Varanaseya Sanskrit Vishwavidyalaya, Varanasi (UP) / Jagatpuri, Delhi.
14.	Mahila Gram Vidyapith/Vishwavidyalaya, (Women's University) Prayag, Allahabad (U.P.)
15.	Gandhi Hindi Vidyapith, Prayag, Allahabad (UP)
16.	National University of Electro Complex Homeopathy, Kanpur.
17.	Netaji Subhash Chandra Bose University (Open University), Achaltal, Aligarh (UP).
18.	Uttar Pradesh Vishwavidyalaya, Kosi Kalan, Mathura (UP).
19.	Maharana Pratap Shiksha Niketan Vishwavidyalaya, Pratapgarh (UP).
20.	Indraprastha Shiksha Parishad, Institutional Area, Khoda, Makanpur, Noida Phase-II, (U.P.)
21.	Gurukul Vishwavidyalaya, Vrindavan, Mathura, (UP).

<sup>\*</sup> Bhartiya Shiksha Parishad, Lucknow, UP - the matter is subjudice before the District Judge – Lucknow



# **Growth of Higher Education System: Some Statistics**

The Commission is empowered under Section 12(h) and under Section 12(i) of the UGC Act, 1956 to collect information on all such matters relating to University education in India and other countries as it thinks fit, it may require a University to furnish it with such information as may be needed relating to the financial position of the University or the studies in the various branches of learning undertaken in that University, together with all the rules and regulations relating to the standards of teaching and examination in that University with respect is each of such branches of learning.

At the time of independence, there were only 20 universities and 500 colleges in the country with 2.1 lakh students in the higher education system. But, after independence, there has been a phenomenal growth in all these numbers. Now, it is a recorded fact that there is an increase of 30 times in the number of Universities, 74 times increase in the number of colleges, and the students enrolment has gone up to over 100 times in the formal system of higher education as compared to the figures of Independent Year of India. The phenomenal increase in enrolment of this order would not have been possible without the growth in the number of institutions of higher learning, both universities and colleges in particular and increase in intake capacity of courses. The increase in numbers of institutions and enrolment indicate that the target of 15% Gross Enrolment Ratio (GER) by 2012 set for the XI Plan has almost been achieved. The target of 30% Gross Enrolment Ratio (GER) has been set for the end of XII Plan (2017).

# 2.1 Institutions

At the end of X Plan (31.03.2007), there were 363 Universities (20 Central, 229 State, 109 Deemed and 5 Institutions established under Special State Legislature Acts) and 21,170 colleges in the country. At the end of XI Plan (31.03.2012), the number of Universities has gone up to 573 (43 Central, 129 Deemed and 397 State Universities and four Institutions established under Special State Legislature Acts) and the number of Colleges to 35,539, thus registering an increase of 58% in the number of Universities and 68% in the case of Colleges in comparison to the figures at the end of X Plan. Current number of universities is 605 (as on 31.3.2013) and the number of colleges is 37204.

So far as the number of Universities in states is concerned, the state of Tamil Nadu tops the list with Universities, followed by Uttar Pradesh & Rajasthan with 56 each and Andhra Pradesh (43) etc. and also one can observe from the **Table 2.2.** that there is uneven establishment of Universities in States.

However, the increase in the number of Colleges is varied amongst states as observed from the **Appendix VII**. Relatively speaking and in comparison to the absolute figures at the beginning of XI Plan (2007-2008), the state of Uttar Pradesh accounted for the highest increase with (2303) colleges, followed by Rajasthan (1576),

Maharashtra (1473), Andhra Pradesh (1286), Tamil Nadu (1113) etc. It is also observed that the growth in the number of colleges is almost minimal in all the States located in the North Eastern Region and a few of the Union Territories. The number of colleges as on 31.3.2013 stood at 37204.

As many as 1665 new colleges had been established during 2012-2013, thus taking the total number of colleges to 37,204 in 2012-2013 as against 35,539 colleges in 2011-2012, registering an increase of almost 4.68%.

To meet the XII Plan target of 30% Gross Enrolment Ratio, efforts have to been made to open more number of Universities/Colleges and also to increase the existing intake capacity of each course in every University/College.

At the end of the financial year 2012-2013, the total number of colleges recognized under Section 2(f) of the UGC Act, 1956 was 8929 as compared to 8288 in the previous year. Out of these 8929 recognized colleges, 1481 colleges are still not eligible to receive Central Assistance under Section 12 B of the UGC Act, 1956.

The state-wise number of Colleges included under Section 2(f) and 12 B of the UGC Act, 1956, as on 31.03.2013, is as under:

S.N.	State/Union Territory	No. of (	No. of Colleges	
		2(f) & 12(B)	2(f) (Not included under Section 12(B)	
1	Andhra Pradesh	502	94	596
2	Arunachal Pradesh	8	2	10
3	Assam	248	29	277
4	Bihar	381	18	399
5	Chhattisgarh	144	7	151
6	Goa	25	4	29
7	Gujarat	406	36	442
8	Haryana	162	6	168
9	Himachal Pradesh	54	4	58
10	Jammu & Kashmir	82	87	169
11	Jharkhand	107	11	118
12	Karnataka	545	207	752
13	Kerala	235	10	245
14	Madhya Pradesh	403	81	484
15	Maharashtra	1019	166	1185

S.N.	State/Union Territory	No. of (	Total	
		2(f) & 12(B)	2(f) (Not included under Section 12(B)	
16	Manipur	52	5	57
17	Meghalaya	29	8	37
18	Mizoram	21	4	25
19	Nagaland	30	3	33
20	Orissa	410	40	450
21	Punjab	231	11	242
22	Rajasthan	226	56	282
23	Sikkim	6	6	12
24	Tamilnadu	332	105	437
25	Tripura	19	0	19
26	Uttar Pradesh	1194	443	1637
27	Uttaranchal	55	9	64
28	West Bengal	409	14	423
29	A & N Islands	2	2	4
30	Chandigarh	18	0	18
31	D & N Haveli	0	0	0
32	Daman Diu	1	0	1
33	Delhi	79	4	83
34	Lakshadweep	0	0	0
35	Pondicherry	13	9	22
	Total	7448	1481	8929

During 2012-2013, there were **605** universities and university level institutions - **281** State, **151** State Private, **44** Central, **129** Deemed universities and **four** institutions established under State Legislature Act. **(Appendices:I)**. During the reporting year 2012-2013, **40** State Private Universities were included in the UGC list of universities and **9** universities were declared fit to receive central assistance under section 12B of the UGC Act, 1956. The UGC had stopped according recognition of universities under Section 2(f) of UGC Act with effect from 13th August, 2007.

The State and State Private Universities included in the UGC list during 2012-13 are as given below:

#### S.N. Name of Private University

#### ARUNACHAL PRADESH

- 1. Arunachal University of Studies, NH-52, Namsai, District Lohit, Arunachal Pradesh.
- 2. The Indira Gandhi Technological & Medical Sciences University, Ziro, Arunachal Pradesh.
- 3. Venkateshwara Open University, Itanagar, Arunachal Pradesh.
- 4. Dr. Y.S.R. Horticultural University, PO Box No. 7, Venkataramannagudem, West Godavari District-536101, Andhra Pradesh.

#### **ASSAM**

- 5. The Assam Kaziranga University, Jorhat, Assam.
- 6. Assam Science & Technology University, Kahilipara, Guwahati 19, Assam.
- 7. Bodoland University, Debragaon, PO Rangalikhata, kokrajhar 783 370, BTC, Assam.
- 8. National Law University and Judicial Academy, NEJOTI Building, B.K. Kakati Road, Bholanath Mandir Path, Ulubari, Guwahati 781 007, Assam.

#### CHHATTISGARH

- 9. ITM University, PH No. 137, Uparwara, Naya Raipur, Dt. Raipur 493661, Chhattisgarh.
- 10. Kalinga University, Raipur, Chhattisgarh.
- 11. Bilaspur Vishwavidyalaya, Bilaspur, Chhattisgarh.

#### **GUJARAT**

- 12. AURO University of Hospitality and Management, Surat, Gujarat.
- 13. Indus University, Indus Campus, Rancharda, Via-Thaltej, Ahmedabad 382115, Gujarat.
- 14. Rai University, Ahmedabad, Gujarat.
- 15. Children's University, Subhash Chandra Bose Shikshan Sankul, Sector-20, Gandhinagar, Gujarat.
- 16. Indian Institute of Teacher Education, Government College Campus, Near Mahatma Mandir, G-4, Sector-15, Gandhinagar 382 016, Gujarat.
- 17. Raksha Shakti University, New Mental Corner, Meghaninagar, Ahmedabad 380 016, Gujarat.
- 18. Swarnim Gujarat Sports University, Sector-19, Punit Van Road, Near Suvidha Kendra, PTC Building Campus, Gandhinagar 382 019, Gujarat.

#### HARYANA

- 19. Ansal University, Gurgaon, Haryana.
- 20. Baba Mast Nath University, Rohtak, Haryana.
- 21. M.V.N. University, Palwal, Haryana.

#### HIMACHAL PRADESH

- 22. A.P.G. (Alakh Prakash Goyal) University, Shimla, Himachal Pradesh.
- 23. Career Point University, Hamirpur, Himachal Pradesh.

#### S.N. Name of Private University

- 24. I.E.C. (India Education Centre) University, Baddi, Solan, Himachal Pradesh.
- 25. Maharaja Agrasen University, Atal Shiksha Kunj, Distt Solan 174 103, Himachal Pradesh.

#### **JHARKHAND**

- 26. Jharkhand Rai University, Jharkhand.
- 27. Sai Nath University, Ranchi, Jharkhand.

#### **MADHYA PRADESH**

- 28. A.K.S. University, Satna, Madhya Pradesh.
- 29. Swami Vivekananda University, Sagar, Madhya Pradesh.
- 30. Atal Bihari Vajpai Hindi Vishwavidyalaya, M.P. Bhoj (Open) University Campus, Kolar Marg, Bhopal 462016, Madhya Pradesh.
- 31. Raja Mansingh Tomar Music & Arts University, Mahadaji Chok, Achaleshwar Marg, Gwalior 474 009, Madhya Pradesh.
- 32. Rajmata Vijayaraje Scindia Krishi Vishwavidyalaya, Opp. Mela Ground, Race Cource Road, Gwalior 474 002, Madhya Pradesh.

#### **ODISHA**

33. Sri Sri University, Bhubaneswar, Orissa.

#### **PUNJAB**

- 34. Adesh University, NH-7, Barnala road, Bathinda, Punjab.
- 35. Chandigarh University, Gharuan, Mohali 140413, Punjab.
- 36. D.A.V. University, Jalandhar-Pathankot National Highway-44, Village-Sarmastpur, Jalandhar, Punjab.
- 37. Guru Kashi University, Talwandi Sabo, Dt. Bhatinda, Punjab.
- 38. Guru Ravidas Ayurved University, Jodhmal, Hoshiarpur, Punjab.

#### **RAJASTHAN**

- 39. Career Point University, Kota, Rajasthan.
- 40. Geetanjali University, Udaipur, Rajasthan.
- 41. J.E.C.R.C. University, Jaipur, Rajasthan.
- 42. Maharaj Vinayak Global University, Jaipur, Rajasthan.
- 43. NIIT University, Neemrana, Rajasthan.
- 44. Poornima University, Ramchandrapura, Sitapura Extension, Jaipur, Rajasthan.
- 45. Sangam University, Bhilwara, Rajasthan.
- 46. University of Engineering & Management, Jaipur, Rajasthan.
- 47. Vivekananda Global University, Sector-36, NRI Road, Sisyawas, Jagatpura, Jaipur 303012, Rajasthan.
- 48. Rajasthan University of Veterinary & Animal Sciences, Bikaner, Rajasthan.

#### S.N. Name of Private University **UTTAR PRADESH** 49. Monad University, Kasmabad, PO-Pilkhua, Dt. Hapur, Uttar Pradesh. 50. Shri Ramswaroop Memorial University, Hadauri, Deva-Lucknow Road, Dt. Barabanki, Uttar Pradesh. The Glocal University, Ali Akbarpur, Mizapur Pole, Tehsil – Behat, Saharanpur – 247001, Uttar Pradesh. 51. **UTTRAKHAND** 52. DIT University, Mussoorie Diversion Road, Dehradun – 248 009, Uttarakhand. 53. IMS Unison University, Makkawala Greens, Mussoorie Diversion Road, Dehradun-248009, Uttarakhand. Uttarakhand Ayurved University, 7-A, Pleasant Valley, Rajpur Road, Dehradun – 248 009, Uttarakhand. 54. WEST BENGAL Techno India University, EM - 4, Sector-V, Salt Lake, Kolkata - 700 091, West Bengal. 55. **BIHAR** 56. Bihar Agricultural University, Sabour, Bhagalpur - 813210, Bihar. **KARNATAKA** Karnataka Folklore University, 2/106, KASSIA Building, 3rd Floor, 17th Cross, Magadi Chord Road, 57. Vijayanagar, Bangalore - 460 040, Karnataka. MAHARASHTRA Gondwana University, MIDC Road Complex, Gadchiroli - 422 605, Maharashtra. 58. **TAMILNADU** 59. Tamilnadu National Law School, Navalur Kuttapattu, Srirangam Taluk, Tiruchirapalli - 620 009, Tamilnadu.

The following **9** universities had been declared to receive central assistance under Section 12 B of the UGC Act, 1956 during 2012-13:

- 1. Mahatma Gandhi University, Panagal, Nalgonda 500 803, Andhra Pradesh(Former name of the University was Nalgonda University)
- 2. YMCA University of Science & Technology, Faridabad 121 006, Haryana.
- 3. Kavi Kulguru Kalidas Sanskrit Vishwavidyalaya, Ramtek, Maharashtra.
- 4. National law University, P.O. Box-28, Cuttack 753 001, Orissa.
- Veer Surendra Sai University of Technology, P.O. Burla Engineering College, Distt. Sambalpur Orissa. (State University)
- 6. University of Kota, Kota (Rajasthan)
- 7. Delhi Technological University, Shahbad Daultapur, Bawana Road, Delhi (State University)
- 8. Indraprastha Institute of Information Technology, Near Govindpuri Metro Station, Okhla Industrial Estate, Phase-III, New Delhi 110020

9. Bharat Ratna Dr. B.R. Ambedkar University, IIT Campus, Plot No. 13, Sector – 9, Dwarka, New Delhi – 110 075

The names of the following five universities have been changed during 2012-13:

S.N.	Existing name of the University	New name of the University
1.	Manyawar Shri Kanshi Ram Ji Urdu, Arabi-Farsi University	Khwaja Moinuddin Chishti Urdu, Arabi-Farsi University Lucknow
2.	VIT University, Jaipur, Rajasthan	Vivekananda Global University, VIT Campus, Sector-36, NRI Road, Sisyawas, Jagatpura, Jaipur-303012, Rajasthan

The type-wise number of universities and colleges as on 31.03.2013 is indicated in the Table 2.1.

Table 2.1: Type-wise number of Universities/University Level Institutions and colleges as on 31.03.2013

S.N.	Type of Institutions	Number of Institutions (As on 31.03.2013)	
1.	Central Universities	44	
2.	State Universities	300	
3.	State Private Universities 15		
4.	Institutions established through State Legislation 4		
5.	Institutions Deemed to be Universities 129		
	Total 628		
7.	Colleges	37,204*	

Note:

- 1) Includes Agricultural, Veterinary, Medical, Engineering/Technical and Open Universities.
- 2) Sri Venkateswara Institute of Medical Sciences, Tirupati which was established under State Legislature Act. Of Andhra Pradesh is included under State Universities.

The State-wise number of recognized universities included under Section 2(f) of UGC Act, 1956 (as on 31.03.2012) is indicated in **Table 2.2**.

Table 2.2: State-wise Number of Universities listed by UGC: 2012-2013 (As on 31st March, 2013)

S.N.	State	No. of Universities					
		Total	Central	State Govt.	State Private	Deemed	Others*
1.	Andhra Pradesh	44	3	33	-	7	1
2.	Arunachal Pradesh	5	1	-	3	1	-
3.	Assam	13	2	8	3	-	-
4.	Bihar	20	2	15	-	2	1

S.N.	State	No. of Universities					
		Total	Central	State Govt.	State Private	Deemed	Others*
5.	Chhattisgarh	18	1	15	6	-	-
6.	Goa	1	-	1	-	-	-
7.	Gujarat	39	1	22	14	2	-
8.	Haryana	26	1	10	9	6	-
9.	H.P.	21	1	4	16	-	-
10.	J&K	9	2	6	-	-	1
11.	Jharkhand	13	1	7	3	2	-
12.	Karnataka	41	1	23	2	15	-
13.	Kerala	14	1	11	-	2	-
14.	M.P.	32	2	18	9	3	-
15.	Maharashtra	42	1	20	-	21	-
16.	Manipur	2	2	-	-	-	-
17.	Meghalaya	9	1	-	8	-	-
18.	Mizoram	2	1	-	1	-	-
19.	Nagaland	3	1	-	2	-	-
20.	Odisha	17	1	12	2	2	-
21.	Punjab	18	1	8	7	2	-
22.	Rajasthan	57	1	15	33	8	-
23.	Sikkim	5	1	-	4	-	-
24.	Tamilnadu	50	2	20	-	28	-
25.	Tripura	2	1	-	1	-	-
26.	U.P.	57	4	23	19	10	1
27.	Uttarakhand	20	1	7	8	4	-
28.	West Bengal	23	1	20	1	1	-
29.	NCT of Delhi	21	5	5	-	11	-
30.	Chandigarh	2	-	1	-	1	-
31.	Puducherry	2	1	-	-	1	-
	Total	628	44	300	151	129	4

<sup>\*</sup> Others – Institutions established under State Legislature Act.

### 2.2 Students Enrolment

During the academic year 2012-13, there had been 215.01 lakhs (provisional) students enrolled in various courses at all levels in universities/colleges and other institutions of higher education as compared to the revised figure 203.27 lakhs in the previous year, registering an increase of 5.77 per cent. The trend of students enrolment at the macro level in the last two decades is given in **Appendix-III**. Out of 215.01 lakhs, 93.06 lakhs had been women students, constituting 43.28 percent. The comparative trend of total students enrolment and enrolment of women students, among states, during 2012-13 has been indicated in **Appendix-IV**. The enrolment of students, in terms of absolute numbers, has been the highest in the state of Uttar Pradesh (33.65 lakhs), followed by Maharashtra (24.57 lakhs), Tamil Nadu (20.38 lakhs), Andhra Pradesh (20.14 lakhs), etc.

#### **Stage-wise Enrolment**

The enrolment position in the academic year 2011-12 reveals that majority of students in the higher education system had been enrolled for a variety of courses at the under-graduate level. The students at this level constitute provisionally 85.90% of the total number of students in colleges and universities put together. The percentage of students enrolled for Master's level courses (PG) had been 12.15% while a very small proportion i.e. 0.84% of the total number of students had been enrolled for research. Similarly, only 1.11% of the total number of students had been enrolled in diploma/certificate courses.

As regards the distribution of students enrolment between universities and affiliated colleges, the largest number of students in the higher education system had been enrolled in affiliated colleges. About 89.50% of all the under-graduate students and 72.35% of all the post-graduate students had been enrolled in the affiliated colleges, while the remaining had been in the universities and their constituent colleges. In contrast, 77.02% of the total research students had been in the universities. In diploma/certificate courses too, university departments/university colleges together had an edge over the affiliated colleges. However, the fact that majority of the total number of students enrolled in the affiliated colleges where the foundations of higher education are being laid, demands focus and greater financing to this college sector particularly with reference to promotion of relevance, access and equity, quality and excellence, etc. (Appendix-V).

# **Faculty-wise Enrolment**

The distribution of students, across various faculties, during the academic year 2012-13 was as under:

Out of the total enrolment of students (215.01 lakhs), 37.94% students had been in the faculty of Arts, followed by 18.56% in Science and 17.50% in Commerce/ Management. Thus, 74% of the total enrolment had been in the three faculties of Arts, Sciences and Commerce / Management while the remaining 26.70% had been in the professional faculties recording the highest percentage in Engineering./Technology (16.05%), followed by Medical courses (3.52%), etc. . In a country like India, where Agriculture and allied occupations are the main occupations, the enrolment in Agricultural Courses had been just 0.48 percent and in Veterinary Science, it is miniscule 0.14 percent. Thus, it is evident from the faculty-wise distribution of enrolment that the

ratio of professional to non-professional enrolment has been almost 1:3 and hence there is a need for an appropriate policy change which may rationalize and reduce the disparity and need to focus on vocationalisation of education. (Appendix-VI).

# 2.3 Faculty Strength

In the academic year 2012-2013, the total number of teachers in universities and colleges was 9.51 lakhs as compared to 9.34 lakhs teachers in the previous year. Out of 9.51 lakhs teachers, 82.54% teachers were in Colleges and the remaining 17.46% in University Departments / University Colleges (Appendices-VIII & IX).

The category-wise position of teachers, in terms of percentages, in affiliated colleges and university departments/university colleges during 2012-2013 is as under:

Table 2.3: Category-wise Number of Teachers: 2012-2013

S.N.	Category	Number of Teachers				
		AC	UTD/UC	AC + UTD/ UC (Total)	Percentage to Total	
1.	Assistant Professors/Lectures	441070	72348	513418	55.48	
2.	Lecturers (Senior Scale)	91386	18348	109734	11.85	
3.	Readers/Associate Professors/ Lecturers (selection grade)	177733	39251	216984	23.45	
4.	Professors & their equivalent	56667	28587	85254	9.22	
	Total	766856	158534	925390	100.00	

AC = Affiliated colleges

UTD/UC = University Teaching Departments/University Colleges

# 2.4. Research Degrees

The number of research degrees (Ph.Ds) awarded by various universities increased from 16,093 in 2010-2011 to 17631 in 2011-2012 thus registering an increase of 3.34%. Out of the total number of Ph.Ds awarded in 2011-2012, the Faculty of Science had the highest number with 5607 degrees, followed by the faculty of Arts with 5642 Ph.D. degrees. These two faculties together accounted for 63.89 per cent of the total number of Ph.D. degrees awarded. In the professional faculties, the faculty of Engineering & Technology had topped with as many as 2098 Ph.D. degrees, followed by Education faculty with 617 degrees, Medicine faculty with 617 degrees, Agriculture faculty with 564 degrees, etc. It is observed that there is a slight increasing trend in academic research in terms of number of research degrees awarded by the Universities during 2011-2012 (Appendix-X) as compared to the figures for the year 2010-2011. As compared to the total enrolment for the year 2011-2012, the number of Ph.Ds. produced had been to the extent of slightly higher than 0.1% only. Therefore, promotion of research needs to be addressed more vigorously by providing funds to the institutions.

# 2.5 Growth in Enrolment of Women in Higher Education

There had been a phenomenal growth in the number of women students enrolled in higher education, since independence. The women enrolment which was less than 10 per cent of the total enrolment on the eve of Independence had risen to 43.28 per cent in the academic year 2012-2013.

The pace of growth has been particularly faster in the last two decades. As the data in **Table 2.4** show that the number of women enrolled per hundred men registered more than five times in 2012-2013 as compared to 1950-1951.

 Year
 Total Women Enrolment (000s)
 Women Enrolment Per Hundred Men

 1950-51
 40
 14

 2012-13
 9306
 76.31

Table 2.4: Women Students Per Hundred Men Students

# 2.6 Distribution of Women Enrolment by State and Faculty

#### (a) State-wise Distribution of Women Enrolment

During 2012-13, distribution of women enrolment by state shows that the percentage increase has been almost minimal in the enrolment of women as compared to the total enrolment in all the states over the preceding year. Among the states, Goa with 60.31% topped in terms of women enrolment as a percentage of total enrolment of the state followed by Daman and diu (59.11%), Andaman and Nicobar islands, Kerala (58.24%), Meghalaya (53.82%), Himachal Pradesh (51.16%) etc. There are 17 states which had higher enrolment of women than the national percentage of 43.86%. In the rest of the states, the percentage of women enrolled had been less than the national average, with Arunachal Pradesh recording the lowest women enrolment of 37.08% only. In absolute numbers, Uttar Pradesh State had been on the top in enrolling women students (14.28 lakhs), followed by Maharashtra (10.76 lakhs) and Tamil Nadu (10.02 lakhs) etc. (Appendix-IV).

# (b) Distribution of Women Enrolment by Faculty

The faculty-wise distribution of women enrolment in higher education during 2012-2013 had been as under Table 2.5.

Table 2.5 : Women Enrolment Faculty-wise: 2012-2013

S.N.	Faculty	Women Enrolment	Percentage of Total Women Enrolment
1	Arts	3969715	42.66
2	Science	1775319	19.07

S.N.	Faculty	Women Enrolment	% of Total Women Enrolment
3	Commerce/Management	1504335	16.16
4	Education	442656	4.76
5	Engineering/Technology	982277	10.55
6	Medicine	391057	4.20
7	Agriculture	27812	0.30
8	Veterinary Science	8073	0.09
9	Law	115296	1.24
10	Others	89863	0.97
	Total	9306403	100.00

<sup>\*</sup> Provisional

Table 2.5 shows that the women enrolment in the faculty of Arts had been 42.66% of total women enrolment, followed by the faculty of Science (19.07%), the faculty of Commerce/Management (16.16%), etc., constituting 77.39% in these three non-professional faculties. There is a slight change in the percentage of women enrolled in all faculties as compared to the percentages in 2010-11. The faculty of Education where the percentage is 4.94 % in 2011-2012 as compared to 2010-2011 (4.60%), Engineering Technology in 2011-12 is 11.06% as compared to 11.36% in 2010-11 etc. Also, double digit percentage of women enrolment is recorded only in non-professional faculties of Arts, Science, Commerce/Management and professional faculty of Engineering & Technology and single digit in other professional faculties. The women enrolment in the faculties of Agriculture, Veterinary Science and Law has been a miniscule presence.

# 2.7. Women Colleges

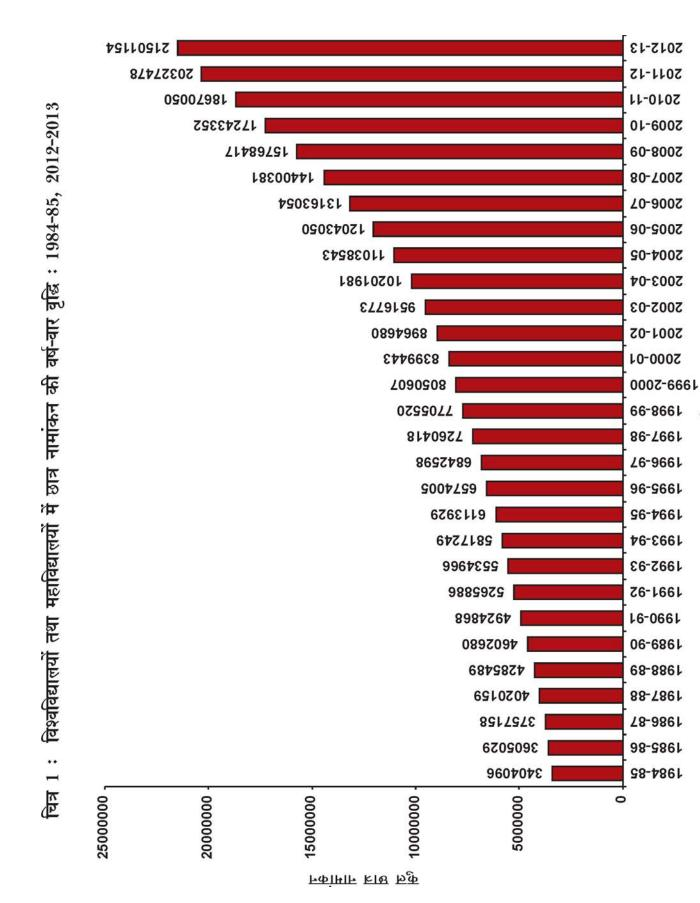
From the following Table 2.6, one can find as many as 2058 women colleges have so far been established during the XI Plan as compared to the figure at the end of X Plan (2208), thus resulting in 93% increase in the number of women colleges established. As on 31.03.2013, there had been 4386 colleges exclusively for women.

Table 2.6: Number of Women Colleges during the period 1997-1998 - 2012-2013

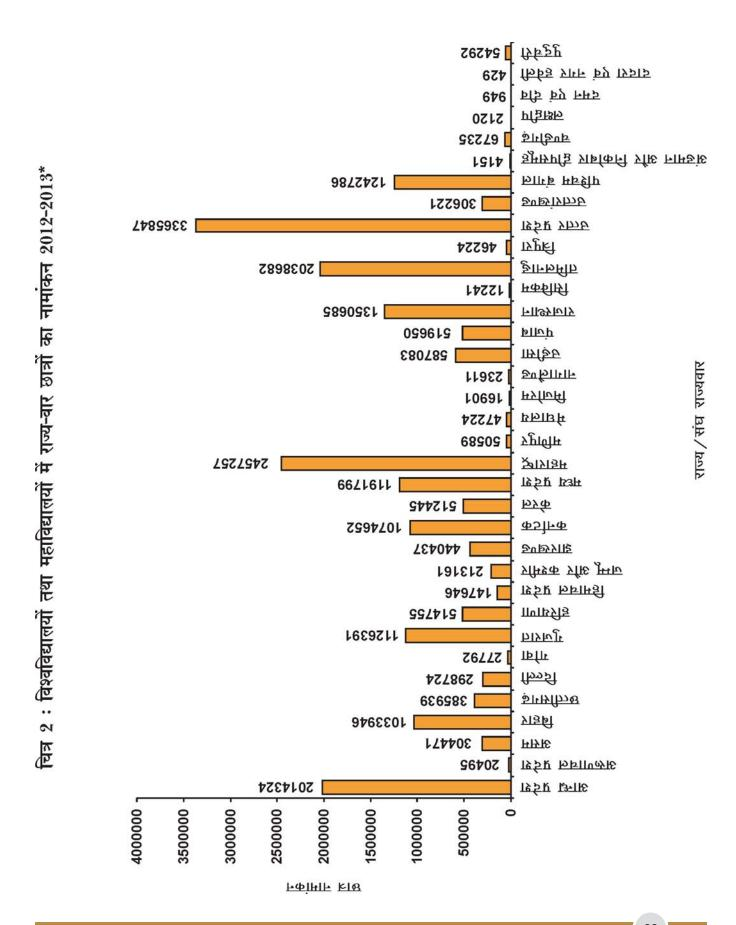
Year	Number of Women Colleges
1997-1998	1260
1998-1999	1359
1999-2000	1503
2000-2001	1578
2001-2002	1756

Year	Number of Women Colleges
2002-2003	1824
2003-2004	1871
2004-2005	1977
2005-2006	2071
2006-2007	2208
2007-2008	2360
2008-2009	2565
2009-2010	3612
2010-2011	3982
2011-2012	4266
2012-2013	4386*

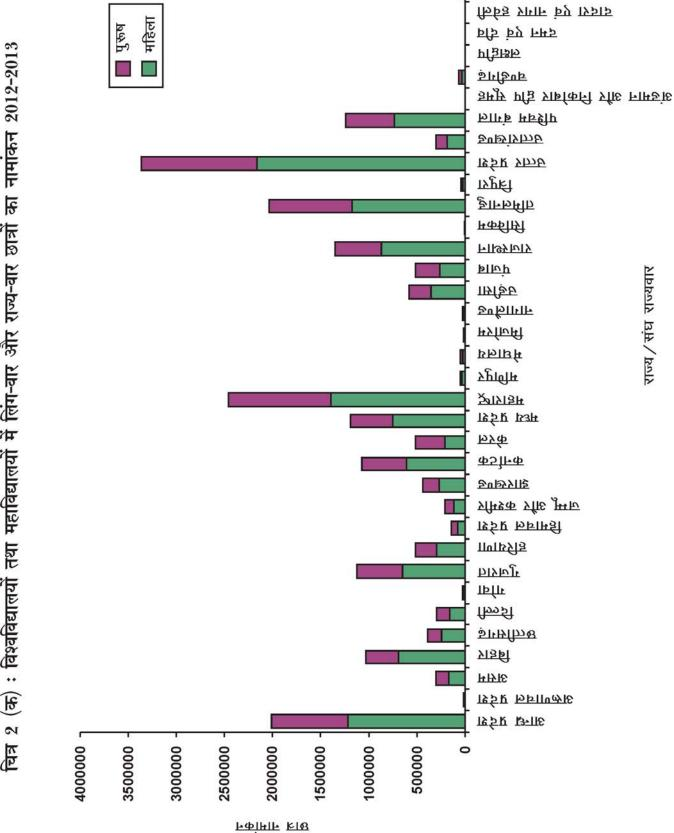
## GRAPHICS REPRESENTATION



विष्

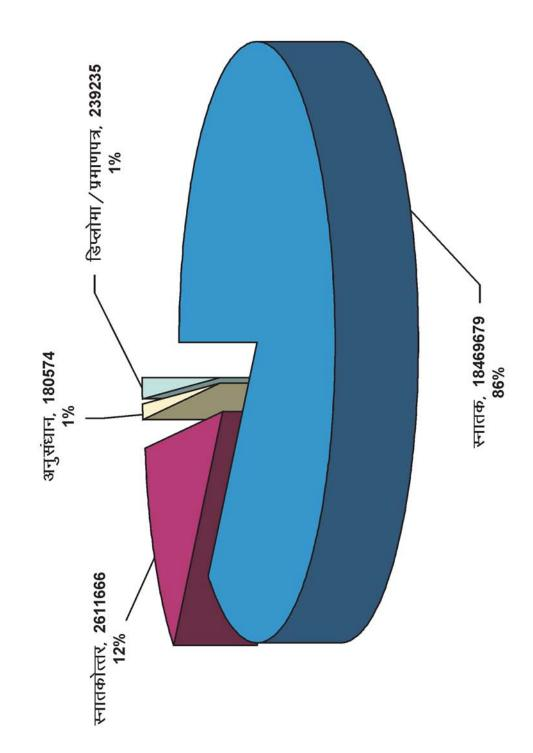




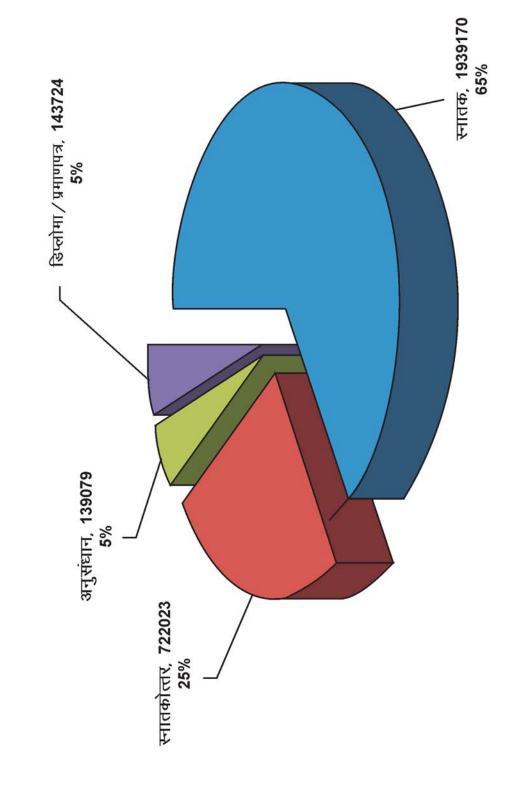


ि रिव्हिम

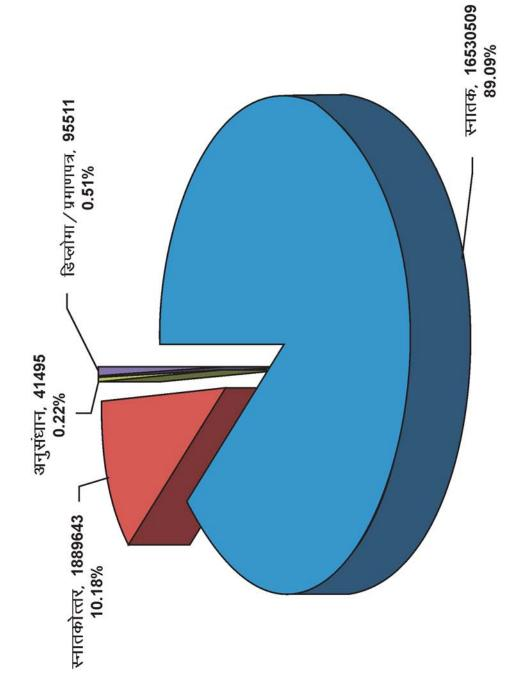
चित्र 3 : वर्ष 2012-13 के दौरान विश्वविद्यालय शिक्षण विभागों/विश्वविद्यालय के तहत महाविद्यालयों एवं सम्बद्ध महाविद्यालयों में स्तरवार छात्र नामांकन



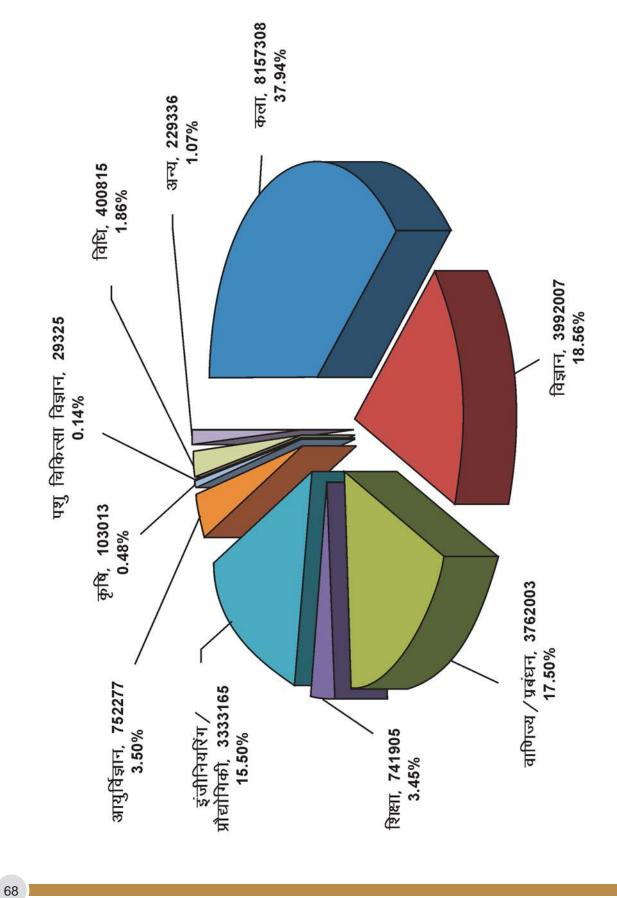
चित्र s(ab): वर्ष 2012-13 ab दौरान विश्वविद्यालय शिक्षण विभागों विश्वविद्यालयों/विश्वविद्यालयों के तहत महाविद्यालयों में स्तरवार छात्र नामांकन

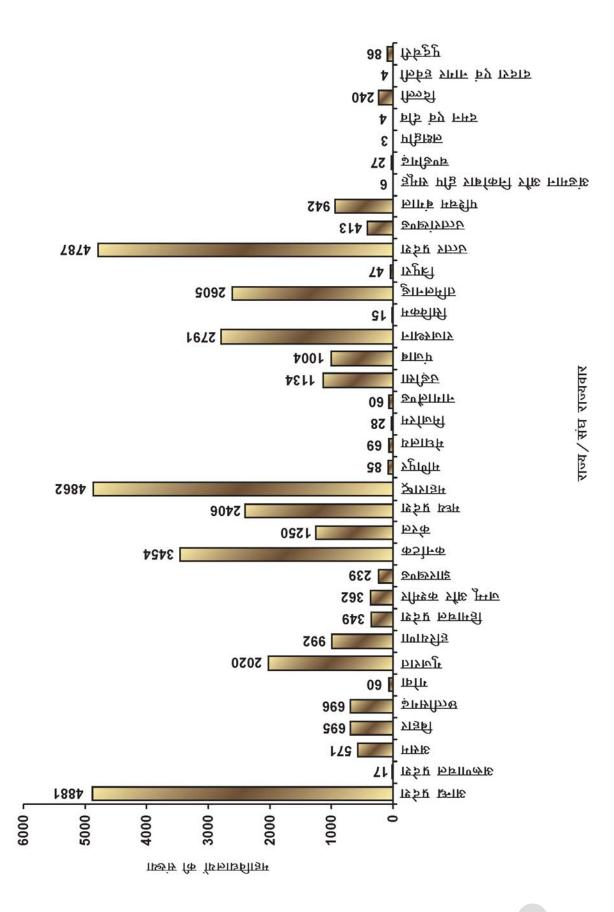


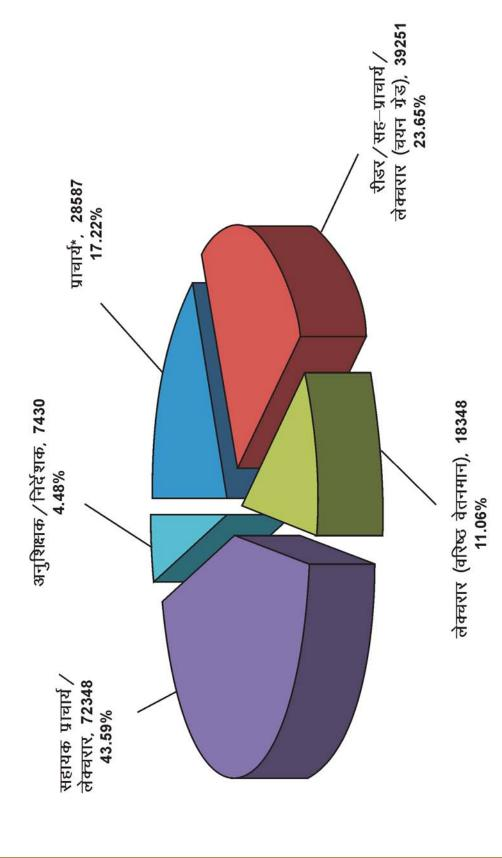
चित्र ३ (ख) : वर्ष 2012-13 के दौरान सम्बद्ध महाविद्यालयों में स्तरवार छात्र नामांकन

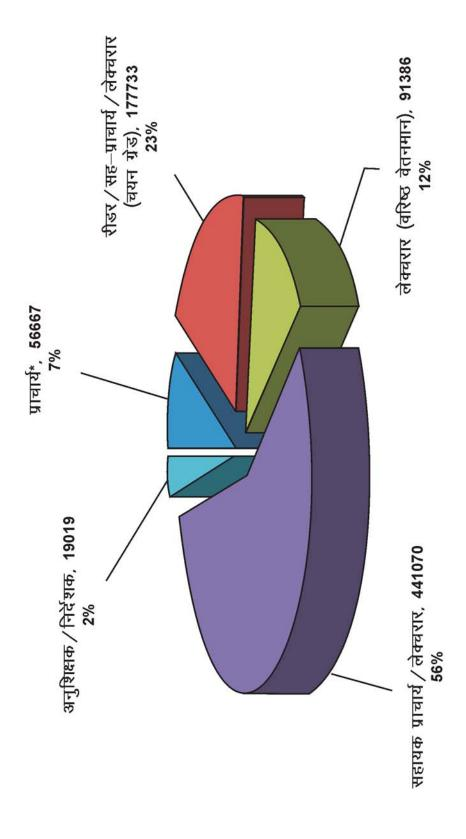


चित्र 4 : वर्ष 2012-13 के दौरान विश्वविद्यालयों एवं महाविद्यालयों में संकायवार छात्र नामांकन

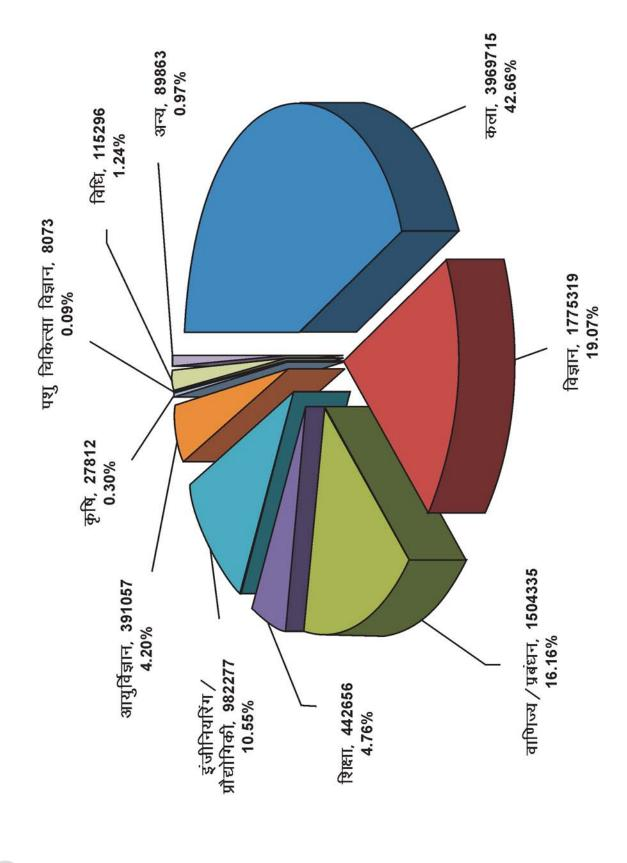








चित्र 7 : वर्ष 2012-13 के दौरान विश्वविद्यालयों एवं महाविद्यालयों में संकायवार महिला छात्रों का नामांकन



# 5

## **Development (Plan) and Maintenance (Non-Plan) Assistance to Universities**

#### 3.1 Assistance to Universities

The University Grants Commission has been providing grants to Central and Deemed to be Universities, both under Plan (Development) and Non-Plan (Maintenance) schemes/ Programmes while assistance to State Universities is being made available only under Plan (Development) Schemes/Programmes. General Plan Development Grant to Universities is being made available during XII Plan on the basis of the outlays determined and communicated to the Universities. The outlays shall be in operation for the period from 1<sup>st</sup> April, 2012 to 31<sup>st</sup> March, 2017.

Under General Plan Development Assistance, the UGC assists each eligible University for the overall development covering the aspects namely, enhancing access, ensuring equity, imparting relevant education, improving quality and excellence, making their University administration more effective, providing more Faculty Improvement Programmes, enhancing facilities for students, augmenting research facilities and any other plans of the University.

In order to fulfill these objectives, the financial assistance to meet the requirements of the University in terms of infrastructure, staff, equipment, books & journals, library etc. can be provided by the UGC under the General Plan Development Grant during XII Plan period.

#### A. Central Universities

University Grants Commission (UGC) provides both Development (Plan) and Maintenance (Non-Plan) assistance to Central Universities under various schemes/programmes.

At present, there are 44 Central Universities out of which 5 Universities namely (i) Central Agricultural University, Imphal, Manipur (ii) Indian Gandhi National Open University, New Delhi (iii) Indian Maritime University, Chennai (iv) South Asian University, New Delhi and (v) Nalanda University, Bihar are not funded by the UGC. Therefore, 39 Central Universities are being provided Plan (Development Grant) and other specific schemes of UGC. 24 Old Central Universities including 3 newly converted Central Universities & One Medical College are receiving Maintenance Grant from the UGC. The name of the Central Universities is given below:

S.N.	Name of Central University
	ARUNACHAL PRADESH
1.	Rajiv Gandhi University, Rono Hills, P.O. Doimukh, Itanagar, Arunachal Pradesh – 791 112
	ASSAM
2.	Assam University, PO: Assam University, Silchar - 788 011

#### S.N. Name of Central University 3. Tezpur University, Distt. Sonitpur, P.B.No.72, Napaam, Tezpur, Assam - 784 001 ANDHRA PRADESH University of Hyderabad, Hyderabad, Andhra Pradesh - 500 046 4. Maulana Azad National Urdu University, Gachibowli, Hyderabad, Andhra Pradesh - 500 032 5 English and Foreign Languages University, O.U. Campus, Hyderabad, Andhra Pradesh - 500 007 6. **DELHI** 7. Jamia Millia Islamia, Jamia Nagar, New Delhi - 110 025 8. University of Delhi, Delhi - 110 007 9. Jawahar Lal Nehru University, New Mehrauli Road, New Delhi – 110 067 Indira Gandhi National Open University, New Delhi 10. 11. South Asian University, New Delhi MADHYA PRADESH 12. The Indira Gandhi National Tribal University, Amarkantak, Madhya Pradesh **MAHARASHTRA** Mahatma Gandhi Antarrashtriya Hindi Vishwavidyalaya, Post Box No. 16, Panchtila, Umri Village, 13. Arvi Road, Wardha, Mumbai – 442 001 **MIZORAM** 14. Mizoram University, Post Box No. 190, Aizwal, Mizoram - 796 009 **MEGHALAYA** 15. North Eastern Hill University, NEHU Campus, Shillong, Meghalaya - 793 022 **MANIPUR** Manipur University, Imphal, Manipur - 795 003 16. 17. Central Agricultural University, Imphal, Manipur **NAGALAND** 18. Nagaland University, Campus Kohima, Headquarter Lumani, Nagaland - 797 001 **PONDICHERRY** Pondicherry University, R. Venkataraman Nagar, Kalapet, Puducherry, Pondicherry - 605 014 19. **SIKKIM** 20. Sikkim University, 6th Mile, Samdur, P.O. Tadong, Gangtok, Sikkim-737 102 **TRIPURA** 21. Tripura University, Suryamaninagar, Agartala, Tripura – 799 130

22.

**TAMIL NADU** 

Indian Maritime University, Chennai

#### S.N. Name of Central University **UTTAR PRADESH** 23. Aligarh Muslim University, Aligarh, U.P.-202 002 24. Babasaheb Bhimrao Ambedkar University, Vidya Vihar, Rae Bareily Road, Lucknow, U.P. - 226 025 25. Banaras Hindu University, Varanasi, U.P. 221 005 26. University of Allahabad, Allahabad, U.P.-211 002 **WEST BENGAL** 27. Visva Bharati, Shantiniketan, West Bengal - 731 235 **NEW CENTRAL UNIVERSITIES UTTARAKHAND** 28. Hemwati Nandan Bahuguna Garhwal University, Srinagar, Garhwal - 246 174 TAMIL NADU 29. Central University of Tamil Nadu, C/O. Collectorate Annexe, Tiruvarur - TN-610 001 **RAJASTHAN** Central University of Rajasthan, 8, Bandar Sindri, Distt. - Ajmer - 305 801, Rajasthan. 30. **PUNJAB** 31. Central University of Punjab, D-13, Civil Station, Bathinda-151 001 ORISSA 32. Central University of Orissa, Central Silk Board Building, Landigude, Koraput, Orissa. **MADHYA PRADESH** 33. Dr. Harisingh Gour Vishwavidyalaya, Sagar, Madhya Pradesh-470 003 **KERALA** 34. Central University of Kerala, BKM Towers, Nayanmar Moola. Vidyanagar P.O., Kasaragod-671123 KARNATAKA Central University of Karnataka, 2nd Floor, Karya Saudha, Gulbarga University, Gulbarga-585 106 35. **JHARKHAND** Central University of Jharkhand, Brambe, Ranchi, 601, Maru Tower, Kanke Road, Ranchi, 36. Jharkhand - 834 008 JAMMU & KASHMIR 37. Central University of Kashmir, Qureshi Manzil, 50-Naseemabad, Saderbal, Srinagar - 190 006 38. Central University of Jammu, 8/8, Trikuta Nagar, Jammu – 180 012. HIMACHAL PRADESH Central University of Himachal Pradesh, PO Box No.21, Dharamashala, Dist-Kangra, Himachal 39. Pradesh-176215

S.N.	Name of Central University
	HARYANA
40.	Central University of Haryana, Villages Jant – Pali, Distt. – Mahendergarh – 123 029, Haryana
	CHHATISGARH
41.	Guru Ghasidas Vishwavidyalaya, Bilaspur, Chhatisgarh, - 495 009
	BIHAR
42.	Central University of Bihar, BIT Campus, P.O. – B.V. College, Patna – 800 014.
43.	Nalanda University, Rajgir, Distt – Nalanda – 803 116, Bihar.
	GUJARAT
44.	Central University of Gujarat, Plot No. 95/1, Sector-2A, Gandhinagar – 382 007

#### **Plan Grant**

#### I. General Development Grant

Plan grant is given for the development of 39 Central Universities including Medical Colleges and the Hospitals attached to them. The objective of development assistance is not only to improve and consolidate the existing infrastructure in the university but also to develop excellence in certain indentified areas. During the XII Plan, General Development Assistance to universities will be provided in the form of Plan Block Grant. For universities, it will include construction/renovation of building (including renovation of heritage buildings), campus development, staff, books & journals, laboratory, equipment and infrastructure, annual maintenance contract, innovative research activities, university industry linkages, extension activities, cultural activities, development of ICT, health care, student amenities including hostels, Non-NET Fellowships to students, Travel Grant, Conferences/Seminars/Symposia/Workshops, Publication Grant, Appointment of Visiting Professor/Visiting Fellow and Establishment of Career & Counselling Cell, Day Care Centres, basic facilities for women and Faculty Development Programme, etc.

The concept of Merged Schemes introduced during the XI Plan has been done away with and no separate grant under the Merged Schemes will be provided during the XII Plan.

The following schemes which were earlier part of Merged Scheme now will be implemented independently by a dedicated cell of the UGC and separate grant will be provided by UGC under these schemes.

- (i) Equal Opportunity Cell
- (ii) Remedial Coaching for SC/ST/OBC (non-creamy layer) and minority community students
- (iii) Coaching for NET for SC/ST/OBC (non-creamy layer) and minority community students
- (iv) Coaching Classes for entry into services for SC/ST/OBC (non-creamy layer) and minority students.
- (v) Scheme for persons with disabilities.

An independent scheme for Internal Quality Assurance Cell (IQAC) and construction of Women Hostels will be implemented in all Central Universities and now will not be a part of merged scheme.

The scheme called ENCORE which was initiated during XI Plan now will be a part of XII Plan General Development Assistance. No separate funding will be provided for this scheme.

The UGC has also provided funds for the following purposes:

#### Implementation of Sachar Committee

Justice Sachar Committee Report has made several recommendations regarding the Education Sector. To formulate a Plan of Action on the findings of the Report, a High Level Committee was constituted by MHRD under the Chairmanship of Shri Mohd. A.A.Fatmi, Minister of State, School Education and Literacy. The Fatmi Committee Report has been accepted by the Hon'ble HRM for implementation of the recommendations contained therein.

The Fatmi Committee has made certain specific recommendations with regards to Central Universities, namely, Aligarh Muslim University and Maulana Azad National Urdu University, Hyderabad.

During the year 2012-2013, the UGC released an amount of ₹10.00 crores for the implementation of the recommendations of the Sachar Committee.

The Govt. of India also established two Centres of Aligarh Muslim University at Mallapuram (Kerala) and Murshidabad (West Bengal). The UGC has released an amount of ₹50.00 crores during 2012-2013 for these two Centres (₹25.00 crores each of two Centres).

#### Coaching Scheme for Residential Academies for Minorities / SC / ST and Women

As the schemes of UGC for remedial coaching and entry into services have not created the desired impact, 'Residential Coaching Academies' for Minorities/SCs/STs and Women was set up at Aligarh Muslim University, Maulana Azad National Urdu University, Jamia Hamdard, Babasaheb Bhimrao Ambedkar University, Lucknow and Jamia Millia Islamia.

The objective of the Residential Academy for Minorities/ SC/ST and Women is to provide equal opportunities to all section of society for equitable growth which entails affirmative action for Minorities, SC/STs and women by providing Coaching programmes to students, with Hostel facilities with free of cost/nominal fee, without tuition fee for the above category for entry into Central/State Government, private sector jobs and entry into IITs/ Medical colleges.

The financial assistance provided for setting up Residential Coaching Academies under this scheme during XI Plan are given as under:

S.N.	Name of the University	Total Allocation	Grant released during XI Plan
1.	Aligarh Muslim University	1328.78	664.39
2.	Jamia Millia Islamia	1500.00	750.00
3.	Maulana Azad National Urdu University	828.78	414.39
4.	Dr. B.R. Ambedkar University	1078.78	539.39
5.	Jamia Hamdard	1395.38	1385.38
	Total	6131.72	4209.44

#### **Chairs**

#### Status of Establishment of Chairs in Central Universities

(₹ in lakhs)

S.N.	Name of the Chair	Name of the University	Year of Establishment	Grant Released
1.	Rajiv Gandhi Chair	NEHU	2005-2006	40,00
		University of Delhi		20,00
		University of Allahabad		40,00
2.	Motilal Nehru Chair	Allahabad University	2012-2013	-
3.	Baba Satguru Ram Singh Chair	Central University of Punjab	2012-2013	-
4.	Barrister M.K. Nambiar Chair	Central University of Kerala	2012-2013	-
5.	Pt. Madan Mohan Malaviya Chair	BHU	2012-2013	150.00
6.	Chair for Tribal Studies	JNU,	2012-13	-
		University of Hyderabad		
		North Eastern Hill University		
		Central University of Orissa		
		CU of Himachal Pradesh		
7.	Babu Jagjivan Ram Chair	Central University of Jharkhand	-	-
8.		BHU	2006-07	
9.	Chair in Peace studies and conflict Management in honor of Dr. Rajendra Prasad	University of Hyderabad	-	-
10.	Sankardeva Chair	Tezpur University	2012-13	-

S.N.	Name of the Chair	Name of the University	Year of Establishment	Grant Released
11.	Maulana Abul Kalam Azad Chair	MANUU	2011-12	20,00
		JMI	2011-12	20,00
12.	Shri Lal Bahadur Shastri Chair	BHU	2008-2009	750.00
		Delhi University	2005-06	
13.	Assamese Chair	JNU	2007-2008	-

### Special Honorarium of ₹ 15000/- p.m. to the Teachers who are fellows of at least two of the four specified Science Academies during XI Plan Period

The UGC has initiated the scheme for special honorarium of ₹15,000/- p.m. to the teachers who have been awarded Shanti Swarup Bhatnagar award or who are fellows of at least two of the following four Academies identified by the UGC:

- 1. National Academy of Science, Allahabad
- 2. Indian Science Academy, Bangalore
- 3. Indian National Science Academy, New Delhi
- 4. Indian National Science Academy of Engg., New Delhi

A teacher can avail herself of only one of the honorariums i.e. either from CSIR as Bhatnagar Awardee or UGC Scheme.

An amount of ₹57.87 lakh was released to Jamia Millia Islamia, Banaras Hindu University and University of Allahabad during 2012-2013 under the Scheme.

#### Establishment of Centres for Professional Development of Urdu Medium Teachers

The UGC is providing funds to same central universities, namely, Aligarh Muslim University, Maulana Azad National Urdu University, Jamia Millia Islamia for establishment of centre for professional development of urdu medium teachers. The status of grant released to these universities is given as under:

(₹ In Lakhs)

Name of the University	Allocation	Grant released during 2011-12	Grant released during XI Plan so far
Maulana Azad National Urdu University	400.00	Nil	376.00
Aligarh Muslim University	400.00	170.00	370.00
Jamia Millia Islamia	400.00	Nil	200.00

### Coverage of the Target Group including number of Beneficiaries (Universities, Colleges Teachers, Students, Women, SC / ST etc.)

#### Number of Central Universities = 39

	Total	Existing	sc	ST	OBC	PWD
Teaching staff Strength						
(as on 31.03.2013)	16080	9928	777	351	592	90
Non-Teaching staff Strength						
(as on31.03.2013)	33242	24933	2614	1565	1928	183
Students enrolment	Total	Women	SC	ST	OBC	PWD
(as on 31.03.2013)	196050	77370	23237	18012	43306	1607

#### Grant paid during XI Plan Period (2007-2012)

The detail of grants released to different central universities under General Development Grant during XI Plan is as under:

#### Grant Released during XI Plan (2007-12) (Central Universities)

(₹ in lakhs)

S.N.	Name of the University	Grant Released under XI Plan (01.04.2007 to 31.03.2012)								
		Gen. Dev. Grant	Merged Scheme	Fellowship to Non-NET Ph.D. & M.Phil.	Total (3 + 4 + 5)	OBC Grant	Grant Release under other Scheme	Grand Total (6 + 7 + 8)		
1	2	3	4	5	6	7	8	9		
	NON-NER CENTRAL UNIVERSITIES									
	ANDHRA PRADESH									
1	M.A.N. Urdu University	11249.50	617.50	313.47	12180.47	867.00	5332.28	18379.75		
2	University of Hyderabad	13837.50	599.16	1750.00	16186.66	15380.00	6698.36	38265.02		
3	The English & Foreign Language University	14300.00	342.29	500.00	15142.29	1325.00	30.00	16497.29		
	CHHATTISGARH									
4	Guru Ghasidas Vish.	11656.48	0.00	0.00	11656.48	0.00	1500.00	13156.48		
	DELHI									
5a	University of Delhi	16000.00	520.50	1700.00	18220.50	96964.00	10950.00	126134.50		
5b	UCMS	2286.75	32.94	0.00	2319.69	2324.00	225.53	4869.22		

S.N.	Name of the University	Grant Released under XI Plan (01.04.2007 to 31.03.2012)							
		Gen. Dev. Grant	Merged Scheme	Fellowship to Non-NET Ph.D. & M.Phil.	Total (3 + 4 + 5)	OBC Grant	Grant Release under other Scheme	Grand Total (6+7+8)	
1	2	3	4	5	6	7	8	9	
6	Jamia Millia Islamia	17650.00	597.35	1350.00	19597.35	0.00	11176.06	30773.41	
7	Jawaharlal Nehru University	14581.25	565.30	4000.00	19146.55	15753.00	1900.00	36799.55	
	MADHYA PRADESH								
8	Dr. Harisingh Gour Vish.	10183.08	0.00	0.00	10183.08	0.00	500.00	10683.08	
9	Indira Gandhi National Tribal University	13300.00	50.00	4.00	13354.00	0.00	0.00	13354.00	
	MAHARASHTRA								
10	M.G.A. Hindi Vish.	6605.00	249.50	350.00	7204.50	505.00	3000.00	10709.50	
	PUDUCHERRY								
11	Pondicherry University	12350.00	1223.25	1050.00	14623.25	9642.00	5338.12	29603.37	
	UTTARAKHAND								
12	H.N.B. Garhwal University	15842.00	0.00	0.00	15842.00	0.00	1500.00	17342.00	
	UTTAR PRADESH								
13	Aligarh Muslim University	14000.00	452.00	3250.00	17702.00	0.00	3900.00	21602.00	
14	Banaras Hindu University	22720.31	382.60	4000.00	27102.91	42092.75	3800.60	72996.26	
15	B.B.A.U.	12591.00	300.00	250.00	13141.00	0.00	434.00	13575.00	
16	University of Allahabad	7820.09	250.60	2350.00	10420.69	9060.00	1399.14	20879.83	
	WEST BENGAL								
17	Visva Bharati	14857.00	300.00	600.00	15757.00	6309.00	2034.00	24100.00	
	TOTAL (I) (NON-NER								
	CENTRAL UNIVS)	231829.96	6482.99	21467.47	259780.42	200221.75	59718.09	519720.26	
	NEW CENTRAL UN	IIVERSITIE	S						
4.0	BIHAR	0005.00			0005.00	0.00	0.00	0005.00	
18	C.U. of Bihar	2025.00			2025.00	0.00	0.00	2025.00	
4.0	GUJARAT	0005.00			2025.00	0.00	0.00	2005.00	
19	C.U. of Gujarat	6225.00			6225.00	0.00	0.00	6225.00	
00	HARYANA	0050.00			0050 00	0.00	0.00	0050.00	
20	C.U. of Haryana	8950.00			8950.00	0.00	0.00	8950.00	
	HIMACHAL PRADESH	2000			0000	0.00	0.00	0000	
21	C.U. of Himachal Pradesh	2800.00			2800.00	0.00	0.00	2800.00	

S.N.	Name of the University	Grant Released under XI Plan (01.04.2007 to 31.03.2012)							
		Gen. Dev. Grant	Merged Scheme	Fellowship to Non-NET Ph.D. & M.Phil.	Total (3 + 4 + 5)	OBC Grant	Grant Release under other Scheme	Grand Total (6 + 7 + 8)	
1	2	3	4	5	6	7	8	9	
	JAMMU & KASHMIR								
22	C.U. of Jammu	1150.00			1150.00	0.00	0.00	1150.00	
23	C.U. of Kashmir	1525.00			1525.00	0.00	0.00	1525.00	
	JHARKHAND								
24	C.U. of Jharkhand	10150.00			10150.00	0.00	0.00	10150.00	
	KARNATAKA								
25	C.U. of Karnataka	21775.00			21775.00	0.00	75.00	21850.00	
	KERALA								
26	C.U. of Kerala	4275.00			4275.00	0.00	0.00	4275.00	
	ORISSA								
27	C.U. of Orissa	8100.00			8100.00	0.00	0.00	8100.00	
	PUNJAB								
28	C.U. of Punjab	6650.00			6650.00	0.00	0.00	6650.00	
	RAJASTHAN								
29	C.U. of Rajasthan	19225.00			19225.00	0.00	0.00	19225.00	
	TAMIL NADU								
30	C.U. of Tamil Nadu	19950.00			19950.00	0.00	0.00	19950.00	
	TOTAL-II (NEW CUs)	112800.00	0.00	0.00	112800.00	0.00	75.00	112875.00	
	TOTAL (I + II)	344629.96	6482.99	21467.47	372580.42	200221.75	59793.09	632595.26	
	NER CENTRAL U	NIVERSIT	IES						
	ASSAM								
31	Assam University	7000.00	200.00	950.00	8150.00	7011.00	5105.60	20266.60	
32	Tezpur University	10225.00	550.00	290.00	11065.00	6457.00	10465.00	27987.00	
	ARUNACHAL PRADESH								
33	Rajiv Gandhi Univ.	4000.00	300.00	125.00	4425.00	0.00	1225.00	5650.00	
	MANIPUR								
34	Manipur University	9478.50	462.50	760.00	10701.00	1500.00	6344.93	18545.93	
	MEGHALAYA								
35	North Eastern Hill Univ.	11902.00	517.50	474.36	12893.86	0.00	11228.00	24121.86	

S.N.	Name of the University	Grant Released under XI Plan (01.04.2007 to 31.03.2012)						
		Gen. Dev. Grant	Merged Scheme	Fellowship to Non-NET Ph.D. & M.Phil.	Total (3 + 4 + 5)	OBC Grant	Grant Release under other Scheme	Grand Total (6 + 7 + 8)
1	2	3	4	5	6	7	8	9
	MIZORAM							
36	Mizoram University	16032.50	467.50	150.00	16650.00	0.00	6402.18	23052.18
	NAGALAND							
37	Nagaland University	7000.00	275.00	50.00	7325.00	0.00	1000.00	8325.00
	SIKKIM							
38	Sikkim University	7775.00	183.00	0.00	7958.00	0.00	1500.00	9458.00
	TRIPURA							
39	Tripura University	8500.00	300.00	150.00	8950.00	0.00	4000.00	12950.00
	TOTAL (III) (NER)	81913.00	3255.50	2949.36	88117.86	14968.00	47270.71	150356.57
	GRANT TOTAL (I+II+III)	426542.96	9738.49	24416.83	460698.28	215189.75	107063.80	782951.83

#### Non-Plan

#### II. Maintenance (Non-Plan) Grants

The UGC provides maintenance (Non-Plan) assistance to Central Universities for meeting the recurring expenditure on salaries of teaching and non-teaching staff and for maintenance of laboratories, libraries, buildings as also for obligatory payments such as taxes, telephones, postages, electricity / water bills etc.

During the XI Plan, Non-Plan Grant amounting to ₹1135747.00 lakh was released to meet the maintenance expenditure of 24 Central Universities and University College of Medical Science. Others being newly established Central Universities are presently meeting out their recurring and non-recurring expenditure from the Plan Grant as under:

#### Statement of Non-Plan Grant paid by UGC to Central Universities during XI Plan

(₹ In Lakhs)

S.N.	Name of the University		Year-wise release of grants							
		2007-08	2008-09	2009-10	2010-11	2011-12	released (3+4+5+6+7)			
1	2	3	4	5	6	7	8			
	NON NER UNIVERSIT	IES								
	ANDHRA PRADESH									
1	M.A.N. Urdu University	773.48	1090.08	1611.56	1783.02	2012.92	7271.06			
2	University of Hyderabad	5180.18	8015.89	11824.65	9846.61	13946.40	48813.73			

2007-08 2008-09 2009-10  1 2 3 4 5  3 The E & F Languages Univ. 1216.06 2709.66 3167.84	2010-11 6 3316.31 3491.20	7 3931.65 3105.70	released (3+4+5+6+7) 8 14341.52
3 The E & F Languages	3316.31 3491.20	3931.65	14341.52
5 5	3491.20		
		3105.70	
CHHATISGARH		3105.70	
4 Guru Ghasidas Vish. 0.00 427.67 2365.55			9390.12
DELHI			
5 University of Delhi 15468.34 21651.42 29435.15	31086.85	32946.18	130587.94
6 Jamia Millia Islamia 11609.95 9587.49 14551.35	13735.04	16562.24	66046.07
7 Jawaharlal Nehru Univ. 10925.34 11736.31 19482.92	16361.44	20114.14	78620.15
MADHYA PRADESH			
8 Dr. Harisingh Gour Vish. 0.00 1007.40 5501.99	6521.88	7366.84	20398.11
MAHARASHTRA			
9 M.G.A. Hindi Vish. 470.00 503.75 680.28	835.87	882.95	3372.85
PUDUCHERRY			
10 Pondicherry University 2486.33 3690.90 5802.71	4273.63	5797.48	22051.05
UTTARAKHAND			
11 H.N.B.Garhwal Univ. 0.00 1116.00 4735.37	4022.66	5886.59	15760.62
UTTAR PRADESH			
12 Aligarh Muslim University 23192.33 32746.60 46759.82	46941.70	54521.79	204162.24
13 Banaras Hindu University 24221.36 35843.73 52596.98	51256.63	55917.03	219835.73
14 B.R. Ambedkar University 462.54 583.33 948.74	1119.51	1315.02	4429.14
15 Allahabad University 10418.32 12824.91 16321.76	18206.29	16509.02	74280.30
WEST BENGAL			
16 Visva Bharati 6207.82 8759.82 13484.36	13025.00	13233.63	54710.63
TOTAL Mainland 112632.05 152294.96 229271.03	225823.64	254049.58	974071.26
NER UNIVERSITIES			
ASSAM			
17 Assam University 1221.77 2214.82 2382.01	3089.61	3874.14	12782.35
18 Tezpur University 794.22 1426.66 2359.83	2065.25	2699.32	9345.28
ARUNACHAL PRADESH			
19 Rajiv Gandhi University 1066.08 1259.48 2010.31	1990.08	2177.89	8503.84

S.N.	Name of the University		Year-v	vise release of	grants		Total grant
		2007-08	2008-09	2009-10	2010-11	2011-12	released (3 + 4 + 5 + 6 + 7)
1	2	3	4	5	6	7	8
	MANIPUR						
20	Manipur University	1135.01	2993.17	4617.22	4044.16	5237.90	18027.46
	MEGHALAYA						
21	North Eastern Hill Univ.	5719.80	7445.38	10639.43	10166.25	12137.51	46108.37
	MIZORAM						
22	Mizoram University	2354.82	3239.72	4424.50	3459.61	4413.08	17891.73
	NAGALAND						
23	Nagaland University	2162.25	2784.79	3472.17	3185.27	4459.95	16064.43
	TRIPURA						
24	Tripura University	717.00	1138.72	1469.61	1984.21	2249.76	7559.30
	TOTAL NER	15170.95	22502.74	31375.08	29984.44	37249.55	136282.76
25	UCMS	2750.00	4783.30	6325.89	5396.92	6136.87	25392.98
	GRAND TOTAL	130553.00	179581.00	266972.00	261205.00	297436.00	1135747.00

#### Grants Paid during XII Plan Period (2012-2017)

The detail of grants released to various Central Universities under General Development Assistance during the year 2012-2013 is as under:

#### Grant Released during XII Plan (2012-13) (Central Universities)

(₹ in lakhs)

S.N.	Name of the University	XII Plan Allocation	Grant Released during 2012-13
	NON-NER CENTRAL UNIVERSITIES		
	ANDHRA PRADESH		
1	M.A.N. Urdu University	13400.00	5112.50
2	University of Hyderabad	16600.00	8175.00
3	The English & Foreign Languages University	16100.00	4700.00
	CHHATTISGARH		
4	Guru Ghasidas Vishwavidyalaya	12900.00	7100.00
	DELHI		
5a	University of Delhi	30000.00	8927.40

S.N.	Name of the University	XII Plan Allocation	Grant Released during 2012-13
5b	UCMS	12400.00	1500.00
6	JAMIA MILLIA ISLAMIA	20600.00	8355.00
7	JAWAHARLAL NEHRU UNIV.	20400.00	2100.00
	MADHYA PRADESH		
8	DR. HARISINGH GOUR VISH.	12700.00	1575.00
9	INDIRA GANDHI NATIONAL TRIBAL UNIVERSITY	28000.00	11075.00
	MAHARASHTRA		
10	M.G.A. HINDI VISHWAVIDYALAYA	7400.00	4250.00
	PUDUCHERRY		
11	PONDICHERRY UNIVERSITY	14600.00	7275.00
	UTTARAKHAND		
12	H.N.B. GARHWAL UNIVERSITY	17600.00	6350.00
	UTTAR PRADESH		
13	ALIGARH MUSLIM UNIVERSITY	16200.00	13559.66
14	BANARAS HINDU UNIVERSITY	24900.00	14166.73
15	B.B.A.U.	5800.00	4843.72
16	UNIVERSITY OF ALLAHABAD	13800.00	2020.00
	WEST BENGAL		
17	VISVA BHARATI	6800.00	525.00
	TOTAL (I) (NON-NER CENTRAL UNIVERSITY)	290200.00	111610.01
	NEW CENTRAL UNIVERSITIES		
	BIHAR		
18	Central University of Bihar	27975.00	2030.00
	GUJARAT		
19	Central University of Gujarat	23775.00	3175.00
	HARYANA		
20	Central University of Haryana	31050.00	2565.00
	HIMACHAL PRADESH		
21	Central University of Himachal Pradesh	27200.00	2575.00
	JAMMU & KASHMIR		
22	Central University of Jammu	38850.00	3037.50
23	Central University of Kashmir	38475.00	781.25

S.N.	Name of the University	XII Plan Allocation	Grant Released during 2012-13
	JHARKHAND		
24	Central University of Jharkhand	29850.00	5075.00
	KARNATAKA		
25	Central University of Karnataka	28225.00	2575.00
	KERALA		
26	Central University of Kerala	35725.00	5375.00
	ORISSA		
27	Central University of Orissa	31900.00	2531.25
	PUNJAB		
28	Central University of Punjab	33350.00	3075.00
	RAJASTHAN		
29	Central University of Rajasthan	30775.00	11031.25
	TAMIL NADU		
30	Central University of Tamil Nadu	30050.00	10031.25
	TOTAL-II (NEW CUs)	407200.00	53857.50
	TOTAL (I + II)	697400.00	165467.51
	NER CENTRAL UNIVERSITIES		
	ASSAM		
31	Assam University	8400.00	4372.50
32	Tezpur University	11100.00	7718.39
	ARUNACHAL PRADESH		
33	Rajiv Gandhi University	5700.00	4006.25
	MANIPUR		
34	Manipur University	10700.00	5272.50
	MEGHALAYA		
35	North Eastern Hill University	13400.00	1132.00
	MIZORAM		
36	Mizoram University	18000.00	6758.75
	NAGALAND		
37	Nagaland University	8800.00	678.75
	SIKKIM		
38	Sikkim University	30000.00	5672.50

S.N.	Name of the University	XII Plan Allocation	Grant Released during 2012-13
	TRIPURA		
39	Tripura University	10600.00	1840.00
	TOTAL (III) (NER)	116700.00	37451.64
	GRANT TOTAL (I + II + III)	814100.00	202919.15

During the year 2012-2013, Non-Plan Grant amounting to ₹ 313722.50 lakh was released to meet the maintenance expenditure of 24 Central Universities and University College of Medical Science. Others being newly established Central Universities are presently meeting out their recurring and non-recurring expenditure from the Plan Grant. The detail of the grant released to Central Universities under Non-plan during the year 2012-2013 is as under:

#### Statement of Non-Plan Grant paid by UGC to Central Universities during 2012-2013 (XII Plan)

(₹in Lakhs)

S.N.	Name of the University	Amount Released
	NON NER UNIVERSITIES	
	ANDHRA PRADESH	
1	M.A.N. Urdu University	1995.85
2	University of Hyderabad	14783.76
3	The E & F Languages University	3725.47
	CHHATISGARH	
4	Guru Ghasidas Vish.	1219.62
	DELHI	
5	University of Delhi	33633.29
6	UCMS	5547.46
7	Jamia Millia Islamia	18994.49
8	Jawaharlal Nehru University	20680.63
	MADHYA PRADESH	
9	Dr. Harisingh Gour Vish.	3968.00
	MAHARASHTRA	
10	M.G.A. Hindi Vish.	1315.12
	PONDICHERRY	
11	Pondicherry University	6737.02
	UTTARAKHAND	
12	H.N.B.Garhwal University	2830.31

S.N.	Name of the University	Amount Released
	UTTAR PRADESH	
13	Aligarh Muslim University	62696.84
14	Banaras Hindu University	63753.06
15	B.R. Ambedkar University	1524.10
16	Allahabad University	17926.68
	WEST BENGAL	
17	Visva Bharati University	15001.24
	TOTAL MAINLAND	276332.94
	NER UNIVERSITIES	
	ASSAM	
18	Assam University	2394.03
19	Tezpur University	2741.47
	ARUNACHAL PRADESH	
20	Rajiv Gandhi University	2424.86
	MANIPUR	
21	Manipur University	3933.61
	MEGHALAYA	
22	North Eastern Hill University	13604.85
	MIZORAM	
23	Mizoram University	4952.55
	NAGALAND	
24	Nagaland University	4893.01
	TRIPURA	
25	Tripura University	2445.18
	TOTAL NER	37389.56
	GRAND TOTAL	313722.50

#### Deletion of Old and Addition of New Scheme / Programmes during the Reporting Year, if any

#### **Meta University Concept**

During the year 2012-2013, the UGC initiated a concept of Meta University: The main purpose of the Meta University is to share learning resources by different Universities by using latest technologies available in order to enable students to benefit from learning resources available in different institutions. Meta Universities

represent 2<sup>nd</sup> Generation Universities, free from physical boundary conditions and are able to operate in virtual space, taking advantage of the innovation and flexibility possible in such domains.

The University of Delhi and Jamia Millia Islamia have started a course on "Master's of Mathematics Education" 2012-2013 under the Meta University concept.

#### **Establishment of Faculty Induction Development Cell**

During the year 2012-2013, UGC has decided to establish Faculty Induction Development Cell (FIDC) in select Universities. The FIDC would prepare a Calendar of recruitment / promotions of faculty and will also prepare a service Training Module for the newly inducted young teachers.

#### **Establishment of Centres for Indigenous Languages**

During the XII Plan, UGC has decided to initiate to establish the Centres for Indigenous Languages in Central Universities for preservance and promotion of endangered Languages. The Centres will be designated as Centres for Endangered Languages.

## > 12<sup>TH</sup> Plan Target, Future Plan of Action indicating Development Strategies to be followed

During the 12<sup>th</sup> Plan target is to fully operationalise the newly established Central Universities created during XI Plan. Further, the main initiative of the XII Plan would be to ensure the filling up the all vacant teaching position in all Central Universities which is at present around 6100.

#### B. State Universities

As per Section 12-B of the UGC Act, 1956, new State Universities established after 17<sup>th</sup> June, 1972, shall not be eligible to receive any grant from the Central Government, unless the Commission satisfies itself as per the prescribed norms and procedures, that such a university is fit to receive grants. As on 31<sup>st</sup> March, 2013, there were 151 State Universities set up under laws enacted by the legislatures of various States.

At present 151 State Universities (excluding Agriculture/Medical Universities) are eligible to receive General Development grants from the UGC, General Development grants and additional grants over and above the general development grants under the scheme viz. Jubilee Grants, Resource Mobilization, Support for Technical Education, Establishment of Rajiv Gandhi Chair in Contemporary Studies, additional assistance to State Universities covered under 12-B etc. are provided to these eligible universities in order to facilitate the procurement of such infrastructural facilities as are not normally available to them from the State Government. Assistance is also given for building, staff, books & journals, equipment etc.

Besides the above, additional grants over and above the General Plan Development Assistance have also been provided to State Universities under the Merged schemes during the year 2012-13 as well.

During the last financial year 2012-13 of XII Plan, Development (Plan) Grants amounting to ₹ 29076.68 to 142 State Universities under General Development Assistance scheme Table 3.4.

#### General Development Assistance to State Universities during (2012-13)

(₹ in lakh)

		(* 12)
S.N.	Name of the University	Grant released
	ANDHRA PRADESH	
1	A. Nagarjuna University, Nagarjuna Nagar	231.56
2	Andhra University, Vishakhapatnam	357.19
3	Dravidian University, Kuppam	125.00
4	Jawaharlal Nehru Technological University, Hyderabad	214.50
5	JNT University, Kakinada	125.00
6	Kakatiya University, Warangal	240.63
7	Osmania University, Hyderabad	349.17
8	P.S. Telugu University, Hyderabad	152.35
9	Sri Krishnadevarya University, Anantapur	218.75
10	Sri Padmavathi Mahila Vishvavidyalayam, Tirupati	210.94
11	Sri Venkateswara University, Tirupati	284.33
12	NALSAR University, Hyderabad (AP)	125.00
13	JNT University, Anantapur	125.00
	ASSAM	
14	Gauhati University, Guwahati	253.12
15	Dibrugarh University, Dibrugarh	253.12
	BIHAR	
16	B.B.A. Ambedkar Bihar University, Muzaffarpur	183.17
17	B.N. Mandal University, Madhepura	147.50
18	Jai Prakash University, Chhapra	125.00
19	K.S.D. Sanskrit University, Darbhangar	127.47
20	L.N. Mithila University, Darbhanga	198.75
21	Magadh University, Badh-Gaya	193.16
22	Patna University, Patna	189.06
23	T.M. Bhagalpur University, Bhagalpur	205.00
24	Veer Kunwar Singh University, Arrah	125.00
25	Chanakya National Law University, Patna (Bihar)	300.00

S.N.	Name of the University	Grant released
	CHHATISGARH	
26	Indira Kala Sangeet Vishwavidyalaya, Khairagarh	140.62
27	Pt. Ravi Shankar Shukla Vishwavidyalaya, Raipur	198.75
28	H.N. Law University, Raipur (Chattisgarh)	125.00
	DELHI	
29	GGS Indraprastha University, Delhi	140.63
30	National Law University, Dwarka (New Delhi)	105.00
	GOA	
31	Goa University, Goa	253.12
	GUJARAT	
32	Maharaja Krishnakumarsinhji Bhavnagar University, Bhavangar	210.94
33	Gujarat University, Ahmedabad	268.13
34	M.S. University of Baroda, Vadodara	470.03
35	North Gujarat University, Patan	128.44
36	Sardar Patel University, Vallabha Vidyanagar	207.19
37	Saurashtra University, Rajkot	243.75
38	South Gujarat University, Surat	268.13
39	Gujarat National Law University, Ahmedabad (Gujarat)	125.00
	HARYANA	
40	Bhagat Phool Singh Mahila Vishwavidyalya, Sonepat	125.00
41	Chaudhari Devi Lal University, Sirsa	125.00
42	Deenbandhu Chhotu Ram University of Science & Technology, Murthal	125.00
43	Guru Jambheshwar University, Hissar	128.13
44	Kurukshetra University, Kurukshetra	237.50
45	M.D. University, Rohtak	268.13
	HIMACHAL PRADESH	
46	Himachal Pradesh University, Shimla	253.13
	JAMMU & KASHMIR	
47	Jammu University, Jammu	250.00
48	Kashmir University, Hazratbal	253.13
49	Sh. Mata Vaishno Devi University, Katra	125.00
50	Baba Gulam Shah Badshah University, Rajouri (J&K)	125.00

S.N.	Name of the University	Grant released
	JHARKHAND	
51	Ranchi University, Ranchi	195.18
52	The Sido Kanhu Murmu University, Dumka	125.00
53	Vinoba Bhave University, Hazaribag	165.16
	KARNATAKA	
54	Bangalore University, Bangalore	359.00
55	Davangere University	125.00
56	Gulbarga University, Gulbarga	194.06
57	Kannada University, Hampi	125.00
58	Karnatak University, Dharwad	253.13
59	Karnataka State Women's University, Bijapur	125.00
60	Kuvempu University, Shankarghatta	175.78
61	Mangalore University, Manglorgangothri	190.63
62	Mysore University, Mysore	238.13
63	National Law School of India University, Bangalore (Karnataka)	125.00
	KERALA	
64	Calicut University, Calicut	231.63
65	Cochin University of Science & Technology, Kochi	361.25
66	Kannur University, Mangattuparamba	288.25
67	Kerala University, Thiravantapuram	250.22
68	Mahatma Gandhi University, Kottayam	217.06
69	Sree Sankaracharya University of Sanskrit, Kalady	125.00
	MADHYA PRADESH	
70	A.P.S. University, Rewa	198.75
71	Barkatullah University, Bhopal	244.06
72	Devi Ahilya Vishwavidyalay, Indore	198.75
73	Jiwaji University, Gwalior	195.63
74	M.G. Gramodhya Vishwavidyalaya, Chitrakoot	131.25
75	Rajiv Gandhi Proudyogiki Vishwavidyalya, Bhopal	125.00
76	Rani Durgawati Vishwavidyalaya, Jabalpur	255.94
77	Vikram University, Ujjain	256.25
78	National Law Institute University, Bhopal (MP)	125.00

S.N.	Name of the University	Grant released
	MAHARASHTRA	
79	Dr. B.A. Marathwada University, Aurangabad	218.75
80	Dr. Babasaheb Ambedkar Technological University, Raigad	125.00
81	North Maharashtra University, Jalgaon	161.87
82	R.T.M. Nagpur University, Nagpur	287.43
83	S.N.D.T. Women's University, Mumbai	339.34
84	Sant Gadge Baba Amravati University, Amravati	196.09
85	Shivaji University, Kolhapur	224.53
86	Swami Ramanand Teerth Marathwada University, Nanded	140.63
87	University of Mumbai, Mumbai	427.19
88	University of Pune, Pune	257.81
	ORISSA	
89	Berhampur University, Bhanja Bihar	243.75
90	Fakir Mohan University, Balasore	125.00
91	North Orissa University, Baripada	125.00
92	Ravenshaw University, Cuttack	125.00
93	Sambalpur University, Jyoti Vihar	284.19
94	Shri Jagannath Sanskrit University, Puri	146.88
95	Utkal University, Bhubaneshwar	230.00
	PUNJAB	
96	Guru Nanak Dev University, Amritsar	268.13
97	Panjab University, Chandigarh	306.06
98	Punjabi University, Patiala	231.56
99	Rajiv Gandhi National Law University, Patiala (Punjab)	102.88
	RAJASTHAN	
100	J.N. Vyas University, Jodhpur	262.38
101	M.D.S. University, Ajmer	175.00
102	M.L. Sukhadia University, Udaipur	160.63
103	Rajasthan University, Jaipur	262.50
104	National Law University, Jodhpur (Rajasthan)	125.00
	TAMIL NADU	
105	Alagappa University, Karaikudi	198.75

S.N.	Name of the University	Grant released
106	Anna University, Chennai	475.62
107	Annamalai University, Annamalainagar	332.96
108	Bharathiar University, Coimbatore	206.25
109	Bharathidasan University, Tiruchirappalli	207.19
110	Madras University, Chennai	281.25
111	Madurai Kamaraj University, Madurai	243.75
112	Manomaniam Sundaranar University, Tirunelveli	175.00
113	Mother Teresa Women's University, Kodaikanal	152.35
114	Periyar University, Salem	125.00
115	Tamil University, Thanjavur	140.62
116	The Tamil Nadu Dr. Ambedkar law University, Chennai (TN)	125.00
	UTTAR PRADESH	
117	Bundelkhand University, Jhansi	140.63
118	Ch. Charan Singh University, Meerut	223.75
119	CSJM University, Kanpur	125.94
120	DDU Gorakhpur University, Gorakhpur	168.54
121	Dr. Bhim Rao Ambedkar University, Agra	187.50
122	Dr. RML Avadh University, Faizabad	146.72
123	J.R.H. University, Chitrakoot	112.75
124	Lucknow University, Lucknow	269.38
125	M.G. Kashi Vidyapith, Varanasi	133.13
126	MJP Rohilkhand University, Bareilly	175.31
127	Sampurnanand Sanskrit University, Varanasi	125.00
128	VBS Purvanchal University, Jaunpur	140.63
129	Dr. RML National Law University, Lucknow (UP)	300.00
	UTTARAKHAND	
130	Kumaun University, Nainital	231.56
131	Doon University, Dehradun (Uttarakhand)	125.00
	WEST BENGAL	
132	Bengal Engineering & Science University, Shibpur	234.38
133	Burdwan University, Burdwan	216.88
134	Calcutta University, Calcutta	360.63

S.N.	Name of the University	Grant released
135	Jadavpur University, Kolkata	464.22
136	Kalyani University, Kalyani	197.50
137	North Bengal University, Darjeeling	232.50
138	Rabindra Bharati University, Kolkata	253.13
139	Vidyasagar University, Midnapore	185.63
140	West Bengal University of Technology, Kolkata	125.00
141	Presidency University, Kolkata (WB)	300.00
142	West Bengal National Jurdicial University, Kolkatta (WB)	125.00
	GRAND TOTAL	29076.68

#### Jubilee Grants (for Completing 25, 50, 60, 75, 100 and 150 Years)

There is a provision of providing Jubilee Grants under the X Plan guidelines for Development Assistance to State Universities which are completing of 25, 50, 75, 100 and 150 years, as per ceiling given below:

S.N.	Nature of Celebration	(₹in lakhs)
1	Centenary year (100 years)	100.00
2	Platinum Jubilee year (75 years)	75.00
3	Diamond Jubilee (60 years)	60.00
4	Golden Jubilee (50 years)	50.00
5	Silver Jubilee (25 years)	25.00

An amount of ₹ 92.25,000/- was sanctioned to following four state universities for Golden/Diamond Jubilee grant during 2012-2013.

S.N.	Name of University	Grant sanctioned
1.	Dr. B.A Marathwada University, Auragabad	25,00,000/-
2.	M.L Sukhadia University, Udaipur	25,00,000/-
3.	Amrawati University, Amrawati	12,25,000/-
4.	Panjab University, Chandigarh	30,00,000/-
	Total	92,25,000/-

#### Establishment of the Rajiv Gandhi Chair in Contemporary Studies

Under Rajiv Gandhi Chair the Universities are given funds to appoint one Professor through Search Committee or by invitation to work on Specific Areas of Studies and conduct Research in them.

An amount of ₹20.00 lakhs has been sanctioned to Barkatullah University Bhopal (M.P), an amount of ₹28.93 has been sanction to Sher-e Kashmir University of Agricultural Science & Technology under the scheme for setting up Rajiv Gandhi Chair during 2012-2013 over and above the XI plan allocation.

#### Babu Jagjivanram Chair

Proposal for establishment "Babu JagjivanRam Chair" have also been approved in respect of following 5 State Universities as per guidelines of the scheme "Establishment of Rajiv Gandhi Chair":

S.No.	Name of the University
1	Patna University, Patna
2	L.N. Mithila University, Darbhangha
3	Veer Kumar Singh, Arrah
4	Calcutta University, Kolkota
5	University of Mysore, Mysore

An amount of ₹18.00 lakh has also been sanctioned to Patna University and Calcutta University for establishment of the said chair during the year 2012-2013.

## Additional Assistance to Universities and 5500 Colleges already covered under Section 12(B) of the UGC Act, 1956

Now, UGC has decided to strengthen this Sector further and has evolved a scheme to provide additional assistance to State Universities and Colleges already covered under Section 12(B) of the UGC Act, 1956.

The objective of the Scheme is to strengthen teaching and learning process in universities and colleges so that the quality to teaching and learning could be improved. Equipment like generator, inverter, laboratory equipment, smart board, and refrigerator, audio-visual equipment including digital camera, LCD/TV and other teaching aids, computer and accessories, software and accessories, software and reprographic faculties.

#### **Nature of Assistance**

Ceiling of grant for universities was ₹2.00 crore under the said Scheme.

So far an amount of ₹ 22.98 crore has been sanctioned to 20 State Universities during the year 2012-2013 under the said scheme.

## Model Degree Colleges in 374 identified Educationally Backward Districts with low GER during XI plan period.

With the concurrence of the Ministry of Human Resource Development, Government of India, the UGC has introduced a new scheme during XI plan period for providing financial assistance to establish new Model

Degree College in each of 374 identified higher educationally backward districts (EBDs) of the country, where the Gross Enrolment Ratio (GER) is lower than the national average of 12.4%. The assistance from the Central Government/UGC shall be limited to 1/3 of the capital cost of ₹8.00 crore with a ceiling of the ₹2.67 crore per colleges and the balance with recurring expenditure has to be met by the State Government concerned. For special category states ratio of financial assistance will be 50(UGC):50 (State Government) in respect of capital expenditure. Now the capital cost has been reduced to ₹4.00 crore with 1/3 Central share.

The Scheme for setting up of Model Degree College in identified educationally Backward districts was specifically approval for the XI plan period (ic) upto 31.03.2012 thereafter. The decision with regards to the continuation of the scheme during XII plan period has not been read from the M/HRD.

The total grant of ₹30.70 crore has been released by the UGC during 2012-2013.

# One time Catch-Up grant to Uncovered (Non-12(B) State Universities founded by the State Governments during XI plan period.

The UGC has evolved a scheme during XI plan period to provide One-time catch- up grant to State Universities to improve the infrastructure and quality so as to make them eligible for regular financial assistance under Section 12(B) of the UGC Act. The total financial requirements to meet the 12(B) criteria in a University shall not exceed ₹10.00 crore out of which, the UGC provides upto 50% (upto ₹5.00 crore) and the remaining 50% is to be met by the State Government concerned. The decision regarding the continuation of the Scheme during XII plan period has not yet been received from the M/HRD Govt. of India.

The UGC has released the grant of ₹12.05 crore during the year 2012-2013 under the scheme.

## Special Scheme of Visiting Faculty positions for the displaced migrant teachers of Kashmir University and its affiliated colleges

In November, 1990, the Commission had created a few positions of Visiting Faculty in various Universities to provide teaching/research assignments to the displaced migrant teachers from the Kashmir University and its affiliated colleges. The Commission created positions of Visiting Faculty at three levels viz. A, B & C corresponding to the positions of Lecturers, Readers and Professors respectively. The Commission had decided to provide them monthly honorarium on enhanced basis @ ₹ 3,500/- p.m. (Lecturer), ₹ 4,000/- p.m. (Reader) and ₹ 5,500/- p.m. (Professor) at A, B & C levels w.e.f. 1st April, 1999. The scheme was extended several times by the Commission or by the orders of the Chairman, UGC. On the instructions of the Ministry of Human Resource Development, Govt. of India, New Delhi the Commission vide its letter dated 12.01.2005 issued by CPP-II section has decided that these teachers may be absorbed against the existing vacancy in the institutions where they are currently working. They have also been given further extension for a period of one year w.e.f. 01.04.2005 to 31.03.2006 pending their absorption in the respective Universities.

During the year 2012-2013 an amount of ₹ 1.40 lakh sanctioned to Jamia Milia Islamia University under the above scheme.

#### C. Deemed to be Universities

Section 3 of the UGC Act, 1956, provides that an Institution of Higher Education, other than a university, which is doing the work of very high standard in a specific area can be declared as an Institution Deemed to be University. Such Institution enjoy the academic status and privileges of Universities and are able to strengthen their activities in the field of their specialization, rather than becoming a multi faculty University of a general type.

#### **General Development (Plan) Grants**

Out of 129 Deemed Universities, the Commission has been providing General Development (Plan) Grant to 24 Deemed to be Universities only. The objective of general development assistance is to improve the infrastructure and basic facilities in the Universities so as to achieve at least the threshold level and promote enhancement of quality. Development assistance may be utilized for the consolidation of existing infrastructure and for modernizing teaching, research and administration as also for extension and field outreach activities to meet the changing needs of the Universities to respond appropriately to the demands of the society.

The UGC released an amount of ₹ 2792.63 lakhs to Deemed to be Universities during the year 2012-13 under the General Development Scheme.

The UGC is providing grant to 2 Deemed to be Universities i.e. (1) Thapar Institute of Technology, Patiala, (2) Birla Institute of Technology, Mesra, Ranchi for specific purposes i.e. PG Scholarship, Salary of PG Faculty and Maintenance of Laboratory. A grant of ₹ 313.11 lakh was released for the above purpose during the year 2012-13.

#### Non Plan Grant (Maintenance Grant)

The UGC is providing Non-Plan grants to **10** Deemed Universities. Out of **10** Deemed Universities, **8** Deemed Universities are receiving 100% Non-Plan grant towards salaries and allowances, retirement benefits and non-salary. The components under non-salary are: consumables, electricity charges, water charges, property tax, house tax, contingencies, maintenance/repairs of buildings and other expenses. Budget Estimates / Revised Budget Estimates of 8 Deemed to be Universities are decided on the basis of discussion with the Registrar and the Finance Officer of the university concerned.

The remaining 2 Deemed Universities viz. Jamia Hamdard, New Delhi, Sri Chandrasekhendra Saraswathi Vishwa Mahavidyalaya, Kanchipuram are receiving Fixed/Block grant @ ₹ 800.00 lakh per annum and ₹ 7.00 lakh per annum respectively.

An amount of ₹ 24689.17 lakh was released during the year 2012-13 under the Non-Plan Scheme.

### 24 Deemed Universities which are receiving Plan, Non-Plan and Fixed Maintenance Grant from the UGC

#### Plan and Non-Plan (100% Maintenance Grant)

- 1. Avinashilingam Institute for Home Science and Higher Education for Women, Coimbatore(T.N.)
- 2. Dayalbagh Educational Institute, Dayalbagh, Agra 282 005 (Uttar Pradesh)
- 3. Gandhigram Rural Institute, Gandhigram, Dindigul 624 302 (Tamil Nadu)
- 4. Gujarat Vidyapeeth, Ashram Road, Ahmedabad 380 014 (Gujarat)
- 5. \*Gurukul Kangri Vishwavidyalaya, Hardiwar 249 404 (Uttaranchal)\*\*
- 6. Rashtriya Sanskrit Vidyapeeth, Tirupati 517 507 (Andhra Pradesh)
- 7. Shri Lal Bahadur Shastri Rashtriya Sanskrit Vidyapeeth, Katwaria Sarai, New Mehrauli Road, Qutub Institutional Area, New Delhi 110 016
- 8. Tata Institute of Social Sciences, Sion Trombay Road, Deonar, Mumbai 400 088 (Maharashtra)

#### Plan and Fixed Maintenance Grant

- 9. Jamia Hamdard, Hamdard Nagar, New Delhi 110 062
- 10. \*Sri Chandrasekharendra Saraswathi Vishwa Mahavidyalaya, Enathur, Kanchipuram 631 552(T.N.)

#### Plan Grant only

- 11. Banasthali Vidyapeeth, P.O. Banasthali Vidyapith 304 022 (Rajasthan)
- 12. \*Birla Institute of Technology and Science, Pilani Vidya Vihar, 333 031 (Rajasthan)
- 13. \*Birla Institute of Technology, Mesra, Ranchi 835 215 (Jharkhand)
- 14. Central Institute of Higher Tibetan Studies, Sarnath, Varanasi 221 007 (Uttar Pradesh)
- 15. Deccan College Post Graduate and Research Institute, Pune 411 006 (Maharashtra)
- Gokhale Institute of Politics & Economics, Shivajinagar Deccan Gymkhana, BMCC Road,
   Pune 411 006 (Maharashtra)
- Institute of Chemical Technology, Nathalal Parekh Marg, Matunga, Mumbai 400 019 (Maharashtra).
- 18. Jain Vishva Bharati Institute, Ladnun 341 306 (Rajasthan)
- 19. Sri Sathya Sai Institute of Higher Learning, Prasanthi Nilyam 515134, Anantapur District(Andhra Pradesh)
- 20. \*Tilak Maharashtra Vidyapeeth, Vidyapeeth Bhavan, Gultekadi, Pune 411 037 (Maharashtra) \*\*

- \*Thapar Institute of Engineering & Technology, Thapar Technology Campus, P.B. No.32, Patiala147004 (Punjab)
- 22. Chennai Mathematical Institute, H1 SIPCOT IT Park, Padur Post, Siruseri 603 103 (Tamil Nadu) [Received One Time Special Grant during XI Plan period]
- 23. Indian Law Institute, Bhagwan Das Road, New Delhi 110 001 [Received One Time Special Grant during XI Plan period]
- 24. Rama Krishna Mission Vivekananda Educational & Research Institute, Belur Math, Howrah, West Bengal 711 202 [Received One Time Special Grant during XI Plan period]

### Statement of General Development Grant Released to Deemed to be Universities during the Year 2012-2013

(₹ in lakh)

S.N.	Name of the University/ State	Grant release
		2012-13
	ANDHRA PRADESH	
1.	Sri Sathya Sai Institute of Higher Learning, Prasanthiniliyam, Anantapur District	233.00
2.	Rashtriya Sanskrit Vidyapeeth, Tirupati	135.00
	DELHI	
3.	Jamia Hamdard, Hamdard Nagar, New Delhi	244.00
4.	Shri Lal Bahadur Shastri Rashtriya Sanskrit Vidyapeeth, New Delhi	160.00
5.	Indian Law Institute, New Delhi	_
	GUJARAT	
6.	Gujarat Vidyapeeth, Ashram Road, Ahmedabad	127.00
	JHARKHAND	
7.	*Birla Institute of Technology, Mesra, Ranchi	NA
	MAHARASHTRA	
8.	Deccan College for P.G. Research Institute, Pune	66.00
9.	Gokhale Institute of Politics and Economics, Pune	118.00
10.	*Tilak Maharashtra Vidyapeeth, Pune**	NA
11.	Tata institute of Social Science, Deonar, Mumbai	236.00
12.	Institute of Chemical Technology, Mumbai	145.00
	PUNJAB	
13.	*Thapar Institute of Engineering & Technology, Patiala	NA

S.N.	Name of the University/ State	Grant release 2012-13
	RAJASTHAN	
14.	Banasthali Vidyapeeth, Rajasthan	180.00
15.	*Birla institute of Technology and Science, Vidya Vihar, Pilani	NA
16.	Jain Vishva Bharati Institute, Ladnun	157.83
	TAMIL NADU	
17.	Avinashilingam Institute for Home Science and Higher Education for Women, Coimbatore	176.00
18.	Gandhigram Rural Institute, Gandhigram, Dindigul	199.00
19.	*Shri Chandrasekharendra Saraswathi Vishwavidyalaya, Enathur, Kanchipuram	NA
20.	Chennai Mathematical Institute, Siruseri, Tamil Nadu	95.80
	UTTAR PRADESH	
21.	Central Institute of Higher Tibetan Studies, Sarnath, Varanasi	78.00
22.	Dayalbagh Educational Institute, Agra	152.00
	UTTRANCHAL	
23.	*Gurukul Kangri Vishwavidyalaya, Hardiwar **	NA
	WEST BENGAL	
24.	Rama Krishna Mission Vivekananda Educational & Research Institute,	
	Belur Math, Howrah,	290.00
	TOTAL	2792.63

<sup>\*</sup>The UGC has not decided XI Plan Allocation to above six Deemed to be Universities as Moderation Committee has noted that some of the DUs are getting Plan Grant from the UGC and are offering self-financing courses. However some ad-hoc grant was sanctioned to them during XI Plan period. The Commission has constituted a Committee to develop a clear policy for funding of Deemed to be Universities. XII Plan Allocation has also not been made to these six DUs.

# Statement showing Non-Plan Grant (Maintenance Grant) Released to Deemed to be Universities during the Year 2012-2013

(₹ in lakh)

S.N.	Name of University	Total grant sanction during the year 2012-13
	ANDHRA PRADESH	
1	Rashtriya Sanskrit, Vidyapeeth, Tirupati	1685.34

<sup>\*\*</sup>The Commission in its meeting held on 22.12.2011 and 13.02.2012 has decided not to sanction General Development Grant to DUs coming under category "c" of Tandon Committee.

S.N.	Name of University	Total grant sanction during the year 2012-13
	DELHI	
2.	Shri Lal Bahadur Shastri Rashtriya Sanskrit Vidyapeeth, New Mehrauli Road, New Delhi	1739.73
3	*Jamia Hamdard, New Delhi	800.00
	GUJARAT	
4.	Gujarat Vidyapeeth, Ashram Road, Ahmedabad	2838.57
	MAHARASHTRA	
5.	Tata Institute of Social Science, Mumbai	5602.24
	TAMILNADU	
6.	Avinashilingam Institute for Home Science and Higher Education for Women, Coimbatore	3703.25
7.	Gandhigram Rural Institute, Gandhigram Dindigul	3661.83
8.	*Sri Chandrasekharendra Saraswathi Vishwamahavidyalaya, Enathur, Kanchipuram	7.00
	UTTAR PRADESH	
9.	Dayalbagh Educational Institute, Dayalbagh, Agra	1864.82 - 44.02 1820.80
	UTTARANCHAL	
10.	Gurukula Kangri Vishwavidyalaya, Haridwar.	2830.41
	TOTAL	24689.17

<sup>\*</sup> Receiving Fixed Maintenance Grant

# **Development (Plan) and Maintenance (Non-Plan) Assistance to Colleges**

# 4.1 Thrust of Eleventh and Twelfth Plan for the Development of Colleges

Development of Colleges, which are responsible in a major way for undergraduate education and to a great extent even for postgraduate education, is an important sector in Indian higher education from the point of view of maintenance of proper standards, ensuring optimum utilization of facilities, promoting innovation and change, linking education to emerging career patterns, access, equalization of educational opportunities for the weaker sections of society, particularly the Scheduled Castes/Scheduled Tribes and those belonging to the educationally backward areas. The focus of development assistance to the colleges is on supporting the teaching-learning process by upgrading basic infrastructure like library, laboratory, connectivity, etc. However, the emphasis is on the expansion and consolidation of facilities in the existing institutions, improvement of standards through modernization, rationalization and diversification of under-graduate courses especially to relate them to career opportunities. The State Governments are expected to bring non-viable colleges with low enrolment and inadequate facilities into one conglomeration so that developmental needs can be addressed by the Commission. Setting up new colleges in educationally backward areas where adequate facilities do not exist, is also one of the important areas to be addressed by the Commission during XI Plan.

In addition to the basic developmental assistance, several schemes of X Plan were merged with the General Development Grants Scheme of XI Plan. The allocation for these merged schemes was made in addition to the General Development Grants, while deciding the Development Grant for the XI Plan. These schemes were:

- a. Rejuvenation of Infrastructure in Old Colleges.
- b. 'Catch-up' grant for Young Colleges.
- c. Colleges located in Rural/Remote/Border/Hill/Tribal Areas.
- d. Colleges with relatively higher proportion of SC/ST/OBC(Non-creamy layer) and Minorities.
- e. Special grant for Enhancement of Intake Capacity in Colleges.
- f. Establishment of Day Care Centres in Colleges.
- g. Colleges in Backward Areas.
- h. Establishment of UGC-Network Resource Centre (UGC-NRC).
- i. Equal Opportunity Centres in Colleges.
- i. Remedial Coaching for SC/ST/OBC (Non-creamy layer) & Minorities.
- k. Coaching for NET for SC/ST/OBC (non-creamy layer) & Minorities.

- I. Coaching class for entry in services for SC/ST/OBC (non-creamy layer) & Minorities.
- m. Schemes for Persons with Disabilities.
- n. Career and Counseling Cell in colleges.

During XI Plan, the General Development Grants scheme to colleges were implemented with the following objectives:

- To provide grants to the colleges for strengthening basic infrastructure and meet their basic needs like books & journals including book banks, scientific equipment, campus development, teaching aids and sports facilities.
- To provide assistance for extension/renovation of existing Buildings and construction of new buildings.
- To provide assistance to the colleges catering to the needs of the students belonging to the Scheduled Castes/Scheduled Tribes/Other Backward Classes (non-creamy layer)/Minority Communities as well as Physically Challenged and economically deprived students coming from families Below Poverty Line (BPL) as per definition adopted by the State Government/UT/Central Government concerned.
- To provide special remedial coaching to academically poor performance so that they graduate
  as confident men and women.
- Development of colleges situated in educationally backward areas / rural / border/ hill /remote / tribal areas to remove regional imbalances and disparities.
- To provide facilities for women, like common room and toilet facilities.
- To provide grant for the rejuvenation of Old Colleges and 'Catch-up' grant to Young Colleges.
- To encourage outreach activities, adult and continuing education in the neighbouring areas so that the society as a whole, where the college is located, is benefited.
- Capacity building initiatives (starting of new courses and increasing the intake capacity of existing courses).
- To support competence building initiatives in colleges, especially for teachers.
- To encourage introduction of various alternatives in the internal examination system and to accommodate innovative ideas to influence teaching, research, academic excellence and societal growth.

The assistance will be provided to only those colleges which have been included under Section 2(f) and 12(B) of the UGC Act and fulfill the eligibility conditions as per the guidelines for XI Plan period.XII Plan lays special emphasis, among others, on increasing the gross enrolment ratio (GER) from 15 % to 30%. For this, colleges have to play a very crucial role by expanding enrolment significantly, not losing sight of quality control and consolidation.

#### 4.2 Colleges Recognized by UGC for Financial Assistance

As on 31<sup>st</sup> March, 2013, there are nearly 37,204 Colleges in the country. Out of which, only 8929 Colleges are recognized by the UGC under Section 2(f) of the UGC Act, 1956 constituting 23%. Out of 8929 recognized colleges, 7448 Colleges are eligible to receive central assistance under Section 12 B of the UGC Act, 1956. The position of colleges as on 31.03.2013 is as follows:

Period	Number of Colleges under Section 2 (f) & 12 (B)	Number of Colleges under Section 2 (f) (Not included under 12-B)	Total
31.03.2011	6417	1385	7802
31.03.2012	6787	1501	8288
31.03.2013	7448	1481	8929

#### 4.3 Grants to Colleges by the UGC Regional Offices

The UGC decentralized its functioning by opening seven Regional Offices in the country since 1994, in a phased manner for easy access and speedy release of grants and implementation of various schemes/programmes relating to colleges. Later on, one of the UGC Regional Offices viz. Northern Regional Office (NRO), Ghaziabad was converted into "Northern Region Colleges Bureau " and shifted from Ghaziabad to Delhi at 35 Ferozeshah Road, New Delhi w.e.f. 25.09.2001. The list of UGC Regional Offices/Bureau with details like name, location, date of establishment and coverage of States is given below:

S.N.	Regional Offices	Location	Date of Establishment	State/Union Territories covered
1.	South Eastern Regional Office (SERO)	Hyderabad	28.09.1994	Andhara Pradesh, Tamil Nadu, Andman & Nicobar, Pondicherry
2.	Western Regional Office (WRO)	Pune	11.11.1994	Maharashtra, Gujarat, Goa, Dadar & Nagar Haveli, Daman & Diu
3.	Central Regional Office (CRO)	Bhopal	01.12.1994	Madhya Pradesh, Rajasthan, Chattisgarh
4.	North-Eastern Regional Office (NERO)	Guwahati	01.04.1995	Assam, Meghlaya, Mizoram, Manipur, Tripura, Arunachal Pradesh, Nagaland, Sikkim.
5.	Eastern Regional Office (ERO)	Kolkatta	03.09.1996	West Bengal, Bihar, Orissa, Jharkhand
6.	South-Western Regional Office (SWRO)	Bangalore	25.04.1999	Karnataka, Kerala, Lakshadweep
7.	Northern Regional College Bureau (NRCB)	Delhi	25.09.2001	J&K, H.P., Punjab, Chandigarh, Haryana, U.P., Uttrakhand

The UGC in its 484<sup>th</sup> meeting held on 27.04.2012 considered the issue of extending all the XI Plan Schemes which are in operation now and decided to continue the same during the XII Plan till such time the new guidelines are finalized.

Grants to the eligible Colleges all over the country are disbursed by these Regional Offices/Bureau under the following seven schemes/programmes.

- 1. Development Assistance to Colleges (UG/PG)
- 2. Construction of Women's Hostels.
- 3. Faculty Improvement Programme (Award of Teacher Fellowships to college teachers for doing M.Phil/Ph.D).
- 4. Research Funding for Supporting Research Schemes (Minor Research Projects for College Teachers Humanities, Social Sciences and Sciences).
- 5. Research Workshops/Symposia and Conferences in Colleges.
- 6. Autonomous Colleges (Release of Grants Only).
- 7. Additional Assistance to Covered Colleges.
- 8. Jubilee / Centenary Grant to Colleges.
- 9. Development of Sports Infrastructure & Equipment.
- 10. One time Catch up grant to Uncovered Colleges.
- 11. Committed liabilities for previous Plan period.

Grants for 14 schemes merged under Development Grants as mentioned below:

- (i) Rejuvenation of Infrastructure in old colleges.
- (ii) Catch up Grants to Young Colleges.
- (iii) Colleges with Relatively Higher Proportion of SC/ST/Minorities.
- (iv) Colleges in Backward Areas.
- (v) Colleges located in Rural/Remote/Borders/Hill/Tribal Areas.
- (vi) Special Grant for Capacity Building Initiative in Colleges.
- (vii) Establishment of UGC Network Resource Centre.
- (viii) Establishment of Day Care Centre.
- (ix) Remedial Coaching of SC/ST and Minorities.
- (x) Coaching for Net for SC/ST and Minorities.
- (xi) Coaching Classes for Entry in Services for SC/ST and Minorities.

- (xii) Schemes for Persons with Disabilities.
- (xiii) Career & Counseling Cell in Colleges.
- (xiv) Equal Opportunity Centre in Colleges.

# 4.4 Scheme-wise Position of Release of Grants by the UGC Regional Offices/Bureaus

#### 1. Twelfth Plan College Development Scheme

The UGC provides assistance to colleges which are recognized under section 2(f) and 12(B) of the UGC Act, 1956 for the development of Undergraduate/Postgraduate Colleges which fulfill the eligibility conditions as prescribed in the XI Plan guidelines. Under the scheme, financial assistance is provided to the colleges for strengthening basic infrastructure and meet their basic needs like books and journals (including Book Banks), scientific equipment, campus development, teaching aids which are needed for proper instruction, extension/renovation of existing building and construction of new buildings, extension activities, remedial coaching to academically poor performers etc.

The details of grants released to the colleges during 2012-13 and eleventh plan development grants allocated and released to the colleges under College Development Scheme are as given below:

(Development grants allocated and paid to the Colleges during 2012-13)

S.N.	State/U.T.	Number of colleges under Section 2(f) & 12(B)	colleges assisted from 1.4.2012 to for colleges under during 31.3.2013 11th Plan College Section 2012-13 (fresh and ongoing) Development Scheme		from 1.4.2012 to 31.3.2013		es under College
		as on 31.3.2013	ongoing)	Grant-in aid Capital General-31 Asset-35		Grant-in aid General-31	Capital Asset-35
1.	UGC-SWRO, Bangalore	659	525	13.15	1754.96	1808.02	5742.02
2.	UGC-CRO, Bhopal	30	30	93.64	0.00	0.00	10662.32
3.	UGC-NERO, Guwahati	404	355	5.63	883.39	2454.09	1610.55
4.	UGC-WRO, Pune	1348	211	73.00	549.90	10306.94	920.69
5.	UGC-SERO, Hyderabad	843	628	114.71	2569.66	5989.80	266.71
6.	UGC-ERO, Kolkata	1237	1002	2.18	3122.62	289.75	9027.02
7.	NRCB	925	652	176.00	2213.00	9683.00	1670.00
	Total	5446	3403	478.31	10990.65	30531.6	29899.31

#### 2. Construction of Women's Hostel

With a view to provide hostels and other infrastructural facilities in the colleges to achieve the goal of enhancing the enrolment of women, the Commission had introduced a special scheme for the Construction of Women's Hostel during the year 1995-96. The Colleges which come within the purview of the UGC and are fit to receive central assistance under Section 12(B) of the UGC Act, are eligible to receive financial assistance under this scheme. The financial assistance from the UGC under the scheme is on 100% basis subject to the ceiling given below:

Women Enrolment	Amount (in lakhs) in respect of Non-Metropolitan cities	Amount (₹ In Lakhs) in respect of Metropolitan cities
(a) Upto 250	40	80.00
(b) 251-500	60	100.00
(c) more than 500	80	120.00

Expenditure over and above the UGC allocation/ceiling is to be met by the institutions from their own resources, for which clear indication and assurance is to be provided by the concerned institution. UGC does not provide any escalation cost over and above the allocation/ceiling under XI Plan guidelines.

The position of grants paid under the scheme of Construction of Women's Hostel by the Regional Offices/ Bureau during 2012-13 is as given below:

S.N.	State/U.T.	Colleges assisted during 2012-13 (fresh and ongoing)	ing 2012-13 to 31.3.2013 11 <sup>th</sup> plan period fron		eriod from	
					Grant-in-aid General -31	Capital Asset-35
1.	UGC-SWRO, Bangalore	166	0.00	3173.09	0.00	12633.08
2.	UGC-CRO, Bhopal	58	0.00	1168.67	0.00	8802.85
3.	UGC-NERO, Guwahati	206	0.00	4138.52	0.00	10218.51
4.	UGC-WRO, Pune	231	0.00	3604.11	0.00	8578.79
5.	UGC-SERO, Hyderabad	104	0.00	1910.67	0.00	13136.35
6.	UGC-ERO, Kolkata	165	0.00	3554.34	0.00	16703.75
7.	NRCB	80	0.00	2279.00	0.00	7524.00
	Total	1010	0.00	18498.4	0.00	77597.33

#### 3. Faculty Development Programme

The Programme aims at enhancing the academic and intellectual environment in the Institutions by providing faculty members with enough opportunities to pursue research and also to participate in seminars/conferences/workshops. Participation in such programmes would enable faculty members to update their research and pedagogical skills.

It is in this background that the Commission has decided to continue the programme during the XI Plan.

The objective of the scheme of Faculty Improvement Programme are:

- 1. To provide an opportunity to the teachers of the Universities and Colleges to pursue their academic/research activities leading to the award of M.Phil/Ph.D. Degree.
- 2. To provide an opportunity to the teachers to present papers in academic conferences/seminars or participate in workshops and exchange knowledge and ideas.
- To provide opportunity to Young Faculty Members to spend a short period (not less than two
  weeks and not more than two months) at institutions of their choice for a better academic
  exposure.

The amount of grants paid by the UGC Regional Offices including NRCB under this Programme during 2012-13 is as follows:

S.N.	State/U.T.	Colleges assisted during 2012-13 to 31.3.2013 The plan period from 1.4.2012 Grant paid during 11th plan period from 1.4.2012 12th plan period from 1.4.2012 Grant paid during 2012-13 to 31.3.2013 12th plan period from 1.4.2012			eriod from	
			Grant-in-aid Capital General-31 Asset-35		Grant-in-aid General -31	Capital Asset-35
1.	UGC-SWRO, Bangalore	1083	1223.57	0.00	2422.33	0.00
2.	UGC-CEO, Bhopal	61	8.92	127.36	561.52	0.00
3.	UGC-NERO, Guwahati	72	245.66	0.00	781.66	0.00
4.	UGC-WRO, Pune	462	0.00	757.00	1171.45	0.00
5.	UGC-SERO, Hyderabad	116	520.43	0.00	1605.61	0.00
6.	UGC-ERO, Kolkata	95	205.36	0.00	692.19	0.00
7.	NRCB	110	96.00	0.00	226.00	0.00
	Total	1999	2299.94	884.36	7460.76	0.00

# 4. Research Funding Council for Supporting Research Scheme (Minor Research Projects)

The objective of the Scheme is to promote excellence in research in higher education by supporting research programmes of university and college teachers in various disciplines. Teachers of eligible universities and colleges can apply under the scheme of Minor Research Projects and get a financial assistance upto ₹1.00 lakh.

The position of Minor Research Projects (Humanities, Social Sciences and Sciences) approved and grants paid by the UGC Regional Offices including NRCB during 2012-13 is as given below:

(₹ in Lakhs)

S.N.	State/U.T.	No. of proposals received during 2012-13		No. of proposals approved		Grant paid from 1.4.2012 to 31.3.2013 (fresh and ongoing)		Grant Paid during 11 <sup>th</sup> Plan period from 01.04.2007 to 31.03.2012	
		Science	Social Science	Science	Social Science	Grant-in- aid General- 31	Grant-in- aid Capital- 35	Grant-in- aid General- 31	Grant-in- aid Capital-35 35
1.	UGC-SWRO, Bangalore	575	891	354	659	327.31	424.49	1137.22	623.28
2.	UGC-CEO, Bhopal	160	280	124	270	131.34	228.36	1032.89	1034.35
3.	UGC-NERO, Guwahati	249	386	179	313	262.10	127.89	1104.86	738.86
4.	UGC-WRO, Pune	683	970	556	701	1192.28	0.00	3597.11	0.00
5.	UGC-SERO, Hyderabad	329	247	161	154	461.58	0.00	1153.87	0.00
6.	UGC-ERO, Kolkata	227	353	180	293	263.19	292.67	1686.56	768.33
7.	NRCB	0	0	0	0	71.00	0.00	504.00	0.00
	Total	2223	3127	1554	2390	2708.8	1073.41	10216.51	3164.82

#### 5. Research Workshops/Symposia and Conferences in Colleges

Under the scheme financial assistance is provided to institutions for organizing Workshops/Seminars/Symposia and Conferences at National and International Level in various fields. Further, the Scheme intends to promote high standards in colleges by way of extending facilities to teachers and researchers by providing a forum for sharing their knowledge, experiences and research. All eligible colleges can apply under the scheme. An amount ranging from ₹70,000/- to ₹1,50,000/- is provided under the Scheme.

The details of proposals approved and the grants paid by UGC Regional Offices/Bureau to the colleges under the scheme of Research Workshops/Symposia and Conferences during the period 2012-13 are as given below:

S.N.	State/U.T.	No. of proposals received	No. of proposals approved	Grant paid during 2012-13 (fresh and ongoing)		Grant paid during 11 <sup>th</sup> plan period from2007-20012	
		during 2012-13		Grant-in-aid General-31	Capital Asset-35	Grant-in-aid General-31	Capital Asset-35
1.	UGC-SWRO, Bangalore	933	681	314.89	0.00	1004.51	0.00
2.	UGC-CRO, Bhopal	231	218	270.13	0.00	854.22	0.00
3.	UGC-NERO, Guwahati	284	232	268.17	0.00	610.10	0.00
4.	UGC-WRO, Pune	844	628	690.01	0.00	1260.10	0.00
5.	UGC-SERO, Hyderabad	370	291	205.22	0.00	529.56	0.00
6.	UGC-ERO, Kolkata	722	643	448.90	0.00	1802.25	0.00
7.	NRCB	0	0	47.00 0.00		533.00	0.00
	Total	3384	2693	2244.32	0.00	6593.74	0.00

#### 6. Autonomous Colleges

The objective of the Scheme of Autonomous Colleges is to improve the quality of undergraduate education by de-linking colleges from the affiliating structure. An amount ranging from ₹9.00 lakh to ₹20.00 lakh is provided to the colleges under the scheme depending upon the number of faculty. The position of grants sanctioned by the UGC Regional Offices/Bureau to the Autonomous Colleges during 2012-13 is as given below:

(₹ in Lakhs)

S.N.	State/U.T.	No. of Autonomous College Assisted (1.4.2012 to	Grant paid from 1.4.2012 to 31.3.2013 (fresh and ongoing)		Grant paid during 11 <sup>th</sup> plan period from 2007-20012	
		31.3.2013) (fresh and ongoing)	Grant-in-aid General-31	Capital Asset-35	Grant-in-aid General -31	Capital Asset-35
1.	UGC-SWRO, Bangalore	25	199.08	199.96	573.27	1011.22
2.	UGC-CRO, Bhopal	13	250.92	0.00	854.22	0.00
3.	UGC-NERO, Guwahati	01	0.00	15.00	0.00	56.00
4.	UGC-WRO, Pune	07	74.66	0.00	276.47	0.00
5.	UGC-SERO, Hyderabad	144	3548.98	1189.14	8600.67	0.00
6.	UGC-ERO, Kolkata	21	220.25	40.00	1495.41	0.00
7.	NRCB	0	79.00	0.00	146.00	0.00
	Total	211	4372.89	1444.1	11946.04	1067.22

#### 7. Additional Assistance to Colleges Covered under (12B)

UGC provides financial assistance to 131 State Universities and about 6000 Colleges affiliated to various State Universities which are declared fit to receive central assistance under Section 12 (B) of the UGC Act, 1956. These universities and colleges are getting the Plan Grants for both developments as well as under the Merged Schemes. Now, UGC has decided to strengthen this Sector further and has evolved a scheme to provide additional assistance to State Universities and Colleges already covered under Section 12(B) of the UGC Act, 1956.

The objective of the Scheme is to strengthen teaching and learning process in universities and colleges so that the quality in teaching and learning could be improved. Equipment like generator, inverter, laboratory equipment, smart board, refrigerator, audio-visual equipment including digital camera, LCD/TV and other teaching aids, computer and accessories, software and reprographic facilities can be processed under this scheme.

Following financial assistance shall be provided under the Scheme.

- 1. Ceiling of grant for universities ₹ 2.0 crore
- 2. Ceiling of grant for colleges ₹ 25.0 lakhs

(₹ in Lakhs)

S.N.	State/U.T.	No. of College Assisted (1.4.2012 to 31.3.2013)	Grant paid from 1.4.2012 to 31.3.2013 (fresh and ongoing)		Grant paid during 11 <sup>th</sup> plan period from 2007-20012	
		(fresh and ongoing)	Grant-in-aid General-31	Capital Asset-35	Grant-in-aid General -31	Capital Asset-35
1.	UGC-SWRO, Bangalore	298	0.00	2387.37	0.00	10668.76
2.	UGC-CRO, Bhopal	221	0.00	3689.64	0.00	7958.54
3.	UGC-NERO, Guwahati	387	0.00	4901.76	0.00	6787.39
4.	UGC-WRO, Pune	899	0.00	7250.77	0.00	13166.21
5.	UGC-SERO, Hyderabad	388	0.00	4113.96	0.00	5262.44
6.	UGC-ERO, Kolkata	794	0.00	10556.67	0.00	12537.26
7.	NRCB	418	0.00	9997.00	0.00	8252.00
	Total	3405	0.00	42897.17	0.00	64632.6

#### 8. Jubilee/Centenary Grant to Colleges

Colleges which have completed 50, 100 years of their existence are assisted for undertaking any activity requiring capital expenditure, such as renovation of old buildings and construction of new building which may be monumental and worth the occasion. The amount of grant is given below:

#### Quantum of Assistance:

S.N.	Nature of Celebration	₹ in Lakh
1.	Centenary Year (100 Years)	50.00
2.	Golden Jubilee (50 Years)	25.00

The grants paid by the UGC Regional Offices under this scheme during 2012-13 are as follows:

(₹ in Lakhs)

S.N.	State/U.T.	No. of College Assisted (1.4.2012 to 31.3.2013)	Grant paid from 1.4.2012 to 31.3.2013 (fresh and ongoing)		Grant paid during 11 <sup>th</sup> plan period from 2007-20012	
		(fresh and ongoing)	Grant-in-aid General-31	Capital Asset-35	Grant-in-aid General -31	Capital Asset-35
1.	UGC-SWRO, Bangalore	12	0.00	104.60	0.00	276.37
2.	UGC-CRO, Bhopal	17	0.00	21.50	0.00	1058.13
3.	UGC-NERO, Guwahati	12	0.00	101.25	0.00	215.91
4.	UGC-WRO, Pune	22	0.00	266.73	0.00	596.61
5.	UGC-SERO, Hyderabad	10	0.00	110.21	0.00	175.00
6.	UGC-ERO, Kolkata	18	0.00	164.97	0.00	1349.55
7.	NRCB	48	0.00	609.00	0.00	507.00
	Total	139	0.00	1378.26	0.00	4178.57

#### 9. Development of Sports Infrastructure & Equipment

The objective of the Scheme is to create and foster amongst the students of Universities / Colleges a spirit of healthy participation and cooperative sharing of achievements in games with a capacity to face and effectively deal with challenging situations with courage and determination.

Keeping the above objective in view, the scheme is designed to offer

- (a) Financial support for the development of new or existing outdoor/indoor infrastructure for ensuring greater participation of students in games. While the students would get an opportunity to avail themselves of such sports facilities, this scheme specially aims to serve the first generation students both in urban and rural areas.
- (b) Students, depending upon their level of 'attainment' in a particular sport, may be offered opportunities to participate in more advanced level of sport in the same or related area through the availability of better equipment and infrastructure.

(c) Infrastructure, where already available is intended to be improved/strengthened. Universities and Colleges will be assisted in creation of such standard infrastructural and nonexpandable equipment facilities so as to facilitate the conduct of such activities for their students.

The amount of grants paid by the UGC Regional Offices including NRCB under this scheme during 2012-13 is as follows:

(₹ in Lakhs)

S.N.	State/U.T.	No. of College Assisted (1.4.2012 to 31.3.2013)	Grant paid from 1.4.2012 to 31.3.2013 (fresh and ongoing)		Grant paid during 11 <sup>th</sup> plan period from 2007-20012	
		(fresh and ongoing)	Grant-in-aid General-31	Capital Asset-35	Grant-in-aid General -31	Capital Asset-35
1.	UGC-SWRO, Bangalore	339	0.00	2837.02	0.00	385.71
2.	UGC-CRO, Bhopal	86	0.00	2170.31	0.00	8356.32
3.	UGC-NERO, Guwahati	202	0.00	5453.29	0.00	9224.19
4.	UGC-WRO, Pune	175	559.20	3322.11	673.96	7797.12
5.	UGC-SERO, Hyderabad	131	186.59	1995.28	1875.17	3007.75
6.	UGC-ERO, Kolkata	20	0.00	201.60	0.00	6084.37
7.	NRCB	38	0.00	967.00	0.00	2239.00
	Total	991	745.79	16946.61	2549.13	37094.46

#### 10. One Time Catch-up grant to Uncovered (Non-12 B) Colleges

There are nearly 8800 colleges, mainly undergraduate ones, affiliated to state universities which are technically under the purview of the UGC, but do not get development grants from the UGC as these colleges do not meet the minimum eligibility norms in terms of physical facilities and infrastructure. Therefore, these colleges are not included under Section 12B of the UGC Act. Under the Eleventh Five Year Plan, the UGC has evolved a scheme to provide one-time catch-up grant to a large number of such colleges, especially in under-served areas, which have been thus far precluded from the UGC development grants on account of gaps in their infrastructure and quality.

The amount of grants paid by the UGC Regional Offices including NRCB under this scheme during 2012-13 is as follows:

S.N.	State/U.T.	No. of College Assisted (1.4.2012 to 31.3.2013)	Grant paid from 1.4.2012 to 31.3.2013 (fresh and ongoing)		Grant paid during 11 <sup>th</sup> plan period from 2007-20012	
		(fresh and ongoing)	Grant-in-aid General-31	Capital Asset-35	Grant-in-aid General -31	Capital Asset-35
1.	UGC-SWRO, Bangalore	3	0.00	90.44	0.00	454.19
2.	UGC-CRO, Bhopal	1	0.00	0.35	0.00	350.00
3.	UGC-NERO, Guwahati	24	0.00	905.36	0.00	1362.45
4.	UGC-WRO, Pune	3	0.00	108.00	0.00	185.00
5.	UGC-SERO, Hyderabad	0.00	0.00	0.00	0.00	0.00
6.	UGC-ERO, Kolkata	0	0.00	0.00	0.00	170.00
7.	NRCB	0	0.00	0.00	0.00	0.00
	Total	31	0.00	1104.15	0.00	2521.64

#### 11. Merged Schemes

#### (a) Rejuvenation of Infrastructure in Old Colleges

The UGC provides grant for the construction/ extension/ renovation of building to colleges established before 15th August, 1947, where there is need to rejuvenate the existing infrastructure. The objective of the scheme is to assist old colleges, established before 15th August, 1947, towards the renovation of building or construction/ extension of classroom/laboratory or other infrastructure, based on immediate needs.

Under the scheme, the UGC will provide up to ₹15.00 lakhs towards the renovation of buildings, including class rooms, laboratories, staffroom, common room, hostels, etc. or for the construction/extension of classroom/laboratory or other infrastructure, based on the most essential and critical requirements.

The position of grant paid by the Regional Offices / Bureau during 2012-13 is as given below:

S.N.	State/U.T.	College Assisted during 2012-13 (fresh and ongoing)	Grant paid from 1.4.2012 to 31.3.2013 (fresh and ongoing)		Grant paid during 11 <sup>th</sup> plan period from 2007-20012	
			Grant-in-aid General-31	Capital Asset-35	Grant-in-aid General -31	Capital Asset-35
1.	UGC-SWRO, Bangalore	13	0.00	71.01	0.00	218.29
2.	UGC-CRO, Bhopal	03	0.00	0.18	0.00	268.25
3.	UGC-NERO, Guwahati	30	0.00	56.13	0.00	71.52

S.N.	State/U.T.	College Assisted during 2012-13 (fresh and ongoing)	Grant paid from 1.4.2012 to 31.3.2013 (fresh and ongoing)		Grant paid during 11 <sup>th</sup> plan period from 2007-20012	
			Grant-in-aid General-31	Capital Asset-35	Grant-in-aid General -31	Capital Asset-35
4.	UGC-WRO, Pune	10	0.00	74.99	0.00	39.69
5.	UGC-SERO, Hyderabad	11	0.00	79.1	0.00	85.00
6.	UGC-ERO, Kolkata	6	0.00	34.50	0.00	181.87
	Total	73	0.00	315.91	0.00	864.62

#### (b) Catch up grants to Young Colleges

A special grant to colleges is given which came under Sections 2(f) and 12 B in the recent past and till then were not eligible to receive Central Assistance. Therefore, in addition to General Development grant, these colleges may apply for this 'Catch-up' grant to quickly build up/strengthen basic infrastructure in the form of building, books and journals, equipment. The special grant is meant (i) to provide assistance for the construction of building and for the purchase of furniture and fixtures for classrooms and laboratories **constructed not earlier than the year preceding submission of the proposal**. (ii) to provide grant for purchasing books and subscribing journals (including e-journals), procuring scientific and teaching equipment, sports kit.

The maximum financial assistance a college may get under this scheme is ₹12.00 lakhs to fulfill the objectives of the scheme. The amount allocated for building should not exceed ₹9.00 lakhs.

The position of grant paid by the Regional Offices / Bureau during 2012-13 is as given below:

S.N.	State/U.T.	College Assisted during 2012-13 (fresh and ongoing)	Grant paid from 1.4.2012 to 31.3.2013 (fresh and ongoing)		Grant paid during 11 <sup>th</sup> plan period from 2007-20012	
			Grant-in-aid General-31	Capital Asset-35	Grant-in-aid General -31	Capital Asset-35
1.	UGC-SWRO, Bangalore	9	0.00	34.33	0.00	687.90
2.	UGC-CRO, Bhopal	01	0.00	3.60	0.00	366.00
3.	UGC-NERO, Guwahati	165	0.00	171.21	0.00	881.96
4.	UGC-WRO, Pune	72	3.00	244.89	1131.80	432.63
	·					
5.	UGC-SERO, Hyderabad	4	0.00	24.49	39.41	19.50
6.	UGC-ERO, Kolkata	13	0.00 44.72		0.00	893.37
	Total	264	03	523.24	1171.21	3281.36

#### (c) Colleges with relatively higher proportion of SC/ST & Minorities

Scheduled Castes (SC) and Scheduled Tribes (ST) have been identified as the two most backward groups of Indian society. They include all such castes, races or tribes, which have been declared as SC and ST under the provisions of Article 341 and Article 342 of the Constitution of India. The scheme aims to encourage access of students belonging to SC/ST/Minority communities, OBC(non-creamy layer) students, students facing financial constraints and physically challenged (differently abled) students.

A college would be eligible for up to ₹6.00 lakhs for the following:

Providing a stipend of ₹500/- per month to 100 students belonging to the categories mentioned above, on merit-cum-means basis, to be selected by the college, for purchasing books, stationery and for incurring contingent expenditure.

The position of grant paid by the Regional Offices / Bureau during 2012-13 is as given below:

(₹ in Lakhs)

S.N.	State/U.T.	College Assisted during 2012-13 (fresh and ongoing)	Grant paid from 1.4.2012 to 31.3.2013 (fresh and ongoing)		Grant paid during 11 <sup>th</sup> plan period from 2007-20012	
			Grant-in-aid General-31	Capital Asset-35	Grant-in-aid General -31	Capital Asset-35
1.	UGC-SWRO, Bangalore	0.00	0.00	0.00	1175.59	0.00
2.	UGC-CRO, Bhopal	0	0.00	0.00	1435.50	0.00
3.	UGC-NERO, Guwahati	28	0.00	56.00	879.32	0.00
4.	UGC-WRO, Pune	13	12.54	0.00	555.85	0.00
5.	UGC-SERO, Hyderabad	0.00	0.00	0.00	508.56	0.00
6.	UGC-ERO, Kolkata	0	0.00	0.00	1966.99	0.00
	Total	41	12.54	56	6521.81	0.00

#### (d) Colleges in Educationally Backward Areas

Districts having overall literacy rates below the national average were identified as educationally backward. However, it has been found that the single indicator of literacy does not capture the complexities of educational backwardness in general and higher education in particular. A new parameter has now been used in order to identify educationally backward districts in the country, which will be more sensitive from the point of higher education. This is: Gross Enrolment Rate (GER) in higher education = All enrolled in post higher secondary classes to total population in 18-23 age group.

A college located in the district where the GER is less than the national average is to be treated as a backward area college. The objective of the scheme is to provide assistance for development of infrastructure and

teaching learning resources to colleges located in educationally backward districts, thereby giving the eligible population access to better opportunities in higher education.

The ceiling of assistance under this scheme will be ₹12.00 lakhs.

The position of grant paid by the Regional Offices / Bureau during 2012-13 is as given below:

(₹ in Lakhs)

S.N.	State/U.T.	College Assisted during 2012-13 (fresh and ongoing)	Grant paid from 1.4.2012 to 31.3.2013 (fresh and ongoing)		Grant paid during 11 <sup>th</sup> plan period from 2007-20012	
			Grant-in-aid General-31	Capital Asset-35	Grant-in-aid General -31	Capital Asset-35
1.	UGC-SWRO, Bangalore	57	0.00	224.16	0.00	1388.26
2.	UGC-CRO, Bhopal	21	0.00	68.16	0.00	2295.21
3.	UGC-NERO, Guwahati	111	136.53	65.00	-	831.72
4.	UGC-WRO, Pune	40	0.00	141.24	686.65	282.11
5.	UGC-SERO, Hyderabad	58	0.00	224.1	556.33	256.40
6.	UGC-ERO, Kolkata	39	0.00	136.85	0.00	2623.84
	Total	326	136.53	859.51	1242.98	7677.54

#### (e) Colleges located in Rural/Remote/Border/ Hill/Tribal Areas

The access of students from rural areas as well as those identified as remote/border/hill/tribal area need to be improved at a fast rate - that is the demand of 'Inclusiveness'. The absence of proper transport facilities - a difficulty generally not faced in urban areas - is a primary deterrent. Teachers and students alike face difficulty and often have to spend a considerable time in commuting. Therefore, the primary requirement would be adequate teachers' quarters and students' hostel. Since it may not be possible to provide residential accommodation to all the students, a conveyance allowance (maximum of ₹500/- p.m.) may be given to students coming from a distance of 10 kilometers and above from the College. The scheme aims to reduce locational disparities and increase access to higher education by providing residential accommodation for students and teachers on rental basis, development and implementation of location specific curricula and conveyance allowance to deserving students of colleges located in Rural/ Remote/ Border/ Hill/Tribal Areas.

The college would be eligible for up to ₹10.00 lakhs for the following:

- 1. Accommodation for teachers/students on rental basis.
- Providing conveyance allowance (maximum ₹500/- per month for those covering the maximum distance) to students (no conveyance allowance will be provided during vacation/leave/recess which exceeds one week).

3. Developing and implementing location-specific curricula.

The position of grant paid by the Regional Offices / Bureau during 2012-13 is as given below:

(₹ in Lakhs)

S.N.	State/U.T.	College Assisted during 2012-13 (fresh and ongoing)	Grant paid from 1.4.2012 to 31.3.2013 (fresh and ongoing)		Grant paid during 11 <sup>th</sup> plan period from 2007-20012	
			Grant-in-aid General-31	Capital Asset-35	Grant-in-aid General -31	Capital Asset-35
1.	UGC-SWRO, Bangalore	0	0.00	0.00	313.07	0.00
2.	UGC-CRO, Bhopal	0	0.00	0.00	735.74	0.00
3.	UGC-NERO, Guwahati	14	18.23	0.00	1271.39	0.00
4.	UGC-WRO, Pune	08	3.30	0.00	414.81	0.00
5.	UGC-SERO, Hyderabad	04	11.10	0.00	303.58	0.00
6.	UGC-ERO, Kolkata	0	0.00	0.00	1041.93	0.00
	Total	26	32.63	0.00	4080.52	0.00

#### (f) Special grant for Enhancement of Intake Capacity in Colleges (initiative for capacity building)

In order to assist in expansion, both from the enhancement of intake capacity of existing courses as well as by starting new courses, the UGC will provide special grant for purchasing books and equipment, subscribing journals ,constructing new laboratory and/ or classroom and purchasing / furniture and fixtures for the newly constructed laboratory / classroom. The scheme aims to provide infrastructural facilities to colleges for increasing the intake capacity of existing courses as well as for starting new teaching programmes.

A college would be eligible for a grant of ₹7.00 lakhs for courses where the intake capacity is to be increased or for introducing new courses, as under:

- 1) Books & Journals
- 2) Equipment
- 3) Construction/extension of classroom and laboratory.
- 4) Furniture and fixtures for the newly constructed classroom / laboratory.

The position of grant paid by the Regional Offices / Bureau during 2012-13 is as given below:

S.N.	State/U.T.	College Assisted during 2012-13 (fresh and ongoing)	Grant paid from 1.4.2012 to 31.3.2013 (fresh and ongoing)		Grant paid during 11 <sup>th</sup> plan period from 2007-20012	
			Grant-in-aid General-31	Capital Asset-35	Grant-in-aid General -31	Capital Asset-35
1.	UGC-SWRO, Bangalore	45	0.00	86.81	0.00	1414.08
2.	UGC-CRO, Bhopal	18	0.00	26.85	0.00	1967.19
3.	UGC-NERO, Guwahati	109	0.00	168.94	0.00	856.43
4.	UGC-WRO, Pune	87	0.00433	108.53	1601.45	210.48
5.	UGC-SERO, Hyderabad	43	0.00	83.75	842.04	89.25
6.	UGC-ERO, Kolkata	43	0.00	64.24	0.00	1197.44
	Total	345	0.00433	539.12	2443.49	5734.87

#### g) Establishment of UGC Network Resource Center (UGC-NRC) in the Colleges

The objective of the scheme is to create awareness among staff and students about the use of computers in various activities like administration, finance, examination and research. In addition to information and communication network, this would help colleges to have an access to multimedia material in teaching and learning at places of eminence in India & abroad.

The position of grant paid by the Regional Offices / Bureau during 2012-13 is as given below:

S.N.	State/U.T.	College Assisted during 2012-13 (fresh and ongoing)	Grant paid from 1.4.2012 to 31.3.2013 (fresh and ongoing)		Grant paid during 11 <sup>th</sup> plan period from 2007-20012	
			Grant-in-aid General-31	Capital Asset-35	Grant-in-aid General -31	Capital Asset-35
1.	UGC-SWRO, Bangalore	10	2.12	0.00	112.23	414.57
2.	UGC-CRO, Bhopal	02	0.00	0.36	0.00	1026.96
3.	UGC-NERO, Guwahati	7	15.10	-	616.37	66.01
4.	UGC-WRO, Pune	25	3.36	0.00	1864.58	0.00
5.	UGC-SERO, Hyderabad	0.00	0.00	0.00	0.00	0.00
6.	UGC-ERO, Kolkata	01	0.00	0.25	87.00	1474.61
	Total	45	20.58	0.61	2680.18	2982.15

#### (h) Establishment of Day Care Centres in Colleges

The UGC has introduced a scheme to provide Day Care facilities on payment basis in colleges, for children of around three months to six years of age, when their parents (staff/students) are away from home during the day. It includes male employees/ scholars/students also, whose wives are working elsewhere. To help the women and working parents (college employees) to pursue their career without having to worry about their children during working hours. The objective of the scheme is to provide a secure place and environment during working hours for children of male/female college employees/scholars/students.

To introduce the scheme, a one-time lump-sum grant of ₹2.00 lakh will be provided by the UGC to the college which is listed under Sections 2(f) and 12(B) of the UGC Act. The grant should be utilized for acquiring essential facilities. The Day Care Centre is not run for profit to any individual or organization.

The position of grant paid by the Regional Offices / Bureau during 2012-13 is as given below:

(₹ in Lakhs)

S.N.	State/U.T.	College Assisted during 2012-13	Grant paid from 1.4.2012 to 31.3.2013		Grant paid during	
		(fresh and ongoing)	(fresh and Grant-in-aid	Capital	2007-20012 Grant-in-aid Capital	
			General-31	Asset-35	General -31	Asset-35
1.	UGC-SWRO, Bangalore	0	0.00	0.00	218.25	0.00
2.	UGC-CRO, Bhopal	0	0.00	0.00	102.50	0.00
3.	UGC-NERO, Guwahati	0	0.00	0.00	0.00	310.51
4.	UGC-WRO, Pune	0	0.00	0.00	329.84	0.00
5.	UGC-SERO, Hyderabad	0	0.00	0.00	414.31	0.00
6.	UGC-ERO, Kolkata	0	0.00	0.00	0.00	284.00
	Total	0.00	0.00	0.00	1064.9	594.51

#### (i) Remedial Coaching for SC/ST/ OBC (non-creamy layer) & Minorities

In order to enable students belonging to SC / ST / OBC (non-creamy layer) / Minority communities, who need remedial coaching to come up to the Level necessary for pursuing higher studies efficiently and to reduce their failure and drop-out rate, the UGC will provide financial assistance for conducting special classes outside the regular timetable during the Eleventh Plan. Students belonging to Other Backward Classes and General candidates may also be allowed the benefit of such coaching classes. A nominal fee (not exceeding the monthly tuition fee) may be charged from the general candidates. However, physically challenged students and students who are General candidates coming from families with income below the poverty line (as guided by the State/ UT/

Central Government) will be exempted from paying the fee. Remedial Coaching is to be organized at Undergraduate/ Postgraduate level with a view to

- (i) improving academic skills and linguistic proficiency of the students in various subjects.
- (ii) raising their level of comprehension of basic subjects to provide a stronger foundation for further academic work.
- (iii) strengthening their knowledge, skills and attitudes in such subjects, where quantitative and qualitative techniques and laboratory activities are involved so that proper guidance and training provided under the programme may enable the students to come up to the level necessary for pursuing higher studies efficiently.

The position of grant paid by the Regional Offices / Bureau during 2012-13 is as given below:

(₹ in Lakhs)

S.N.	State/U.T.	College Assisted during 2012-13 (fresh and ongoing)	Grant paid from 1.4.2012 to 31.3.2013 (fresh and ongoing)		Grant paid during 11 <sup>th</sup> plan period from 2007-20012	
			Grant-in-aid General-31	Capital Asset-35	Grant-in-aid General -31	Capital Asset-35
1.	UGC-SWRO, Bangalore	430	518.89	334.45	1100.05	1444.35
2.	UGC-CRO, Bhopal	124	189.52	106.4	1895.53	1480.50
3.	UGC-NERO, Guwahati	299	783.77	253.25	1544.85	1094.95
4.	UGC-WRO, Pune	1664	1108.76	858.18	4457.53	0.00
5.	UGC-SERO, Hyderabad	960	674.04	528.92	2094.89	0.00
6.	UGC-ERO, Kolkata	777	1168.13	799.92	1737.23	3295.10
	Total	4254	4443.11	2881.12	12830.08	7314.9

#### (i) Coaching for NET/SET for SC/ST/OBC (non-creamy layer) & Minorities

In order to ensure that more and more SC / ST/ OBC (non-creamy layer) candidates as well as candidates from Minority communities become eligible to apply for teaching posts, the UGC will continue the scheme for coaching SC/ ST and Minorities to prepare for National Eligibility Test (NET) or State Eligibility Test (SET) for Lecturers, during the Eleventh Plan. Students belonging to Other Backward Classes, economically weaker sections and physically challenged students may also avail of this coaching facility. The main objective of the scheme is to prepare SC /ST candidates and candidates from Minority communities for appearing in NET or SET, so that sufficient number of candidates become available for selection of Lecturers in the University system from these groups.

The position of grant paid by the Regional Offices / Bureau during 2012-13 is as given below:

(₹ in Lakhs)

S.N.	State/U.T.	College Assisted during 2012-13 (fresh and ongoing)	Grant paid from 1.4.2012 to 31.3.2013 (fresh and ongoing)		Grant paid during 11 <sup>th</sup> plan period from 2007-20012	
			Grant-in-aid General-31	Capital Asset-35	Grant-in-aid General -31	Capital Asset-35
		0.0				
1.	UGC-SWRO, Bangalore	82	95.92	55.44	171.25	221.05
2.	UGC-CRO, Bhopal	26	32.50	16.80	160.78	384.85
3.	UGC-NERO, Guwahati	18	36.32	0.00	87.06	5.60
4.	UGC-WRO, Pune	335	183.63	126.86	746.38	0.00
5.	UGC-SERO, Hyderabad	328	214.66	133.48	644.78	0.00
6.	UGC-ERO, Kolkata	58	68.61	40.03	128.81	171.35
	Total	847	631.64	372.61	1939.06	782.85

#### (k) Coaching Classes for entry in services for SC/ST/OBC (non-creamy layer) & Minorities

The basic objective of the coaching scheme is to prepare students belonging to SC / ST/ OBC (non-creamy layer) and Minority communities to get gainful employment in Group 'A', 'B' or 'C' Central services, State services or equivalent positions in the private sector. The coaching under the scheme should be oriented for particular examinations conducted for selection to services, such as the IAS, State Public Services, Bank recruitment, etc. The coaching may be focused, taking into consideration the specific requirements of a particular competitive examination. The College may develop an Employment Information Cell for providing information about various competitive examinations in the area of its operation.

The position of grant paid by the Regional Offices / Bureau during 2012-13 is as given below:

S.N.	State/U.T.	College Assisted during 2012-13 (fresh and ongoing)	Grant paid from 1.4.2012 to 31.3.2013 (fresh and ongoing)		Grant paid during 11 <sup>th</sup> plan period from 2007-20012	
			Grant-in-aid General-31	Capital Asset-35	Grant-in-aid General -31	Capital Asset-35
1.	UGC-SWRO, Bangalore	268	328.37	213.66	972.35	515.54
2.	UGC-CRO, Bhopal	50	70.7	42.90	521.49	792.20
3.	UGC-NERO, Guwahati	231	476.73	352.94	1822.32	173.30
4.	UGC-WRO, Pune	1174	798.47	594.81	3139.24	0.00

S.N.	State/U.T.	College Assisted during 2012-13 (fresh and ongoing)	Grant paid from 1.4.2012 to 31.3.2013 (fresh and ongoing)		Grant paid during 11 <sup>th</sup> plan period from 2007-20012	
			Grant-in-aid General-31	Capital Asset-35	Grant-in-aid General -31	Capital Asset-35
5.	UGC-SERO, Hyderabad	637	457.54	362.07	1259.68	0.00
6.	UGC-ERO, Kolkata	545	813.39	527.38	1156.71	2160.20
	Total	2905	2945.2	2093.76	8871.79	3641.24

#### (I) SCHEMES FOR PERSONS WITH DISABILITIES

#### (i) Higher Education for Persons with Special Needs (HEPSN)

The HEPSN scheme is basically meant for creating an environment at the higher education institutions to enrich higher education learning experiences for differently-abled persons. Creating awareness about the capabilities of differently-abled persons, construction aimed at improving accessibility, purchase of equipment to enrich learning, etc., are the broad categories of assistance under this scheme.

The UGC will make a one time grant of up to ₹5.00 lakhs per college during the Plan period.

(₹ in Lakhs)

S.N.	State/U.T.	College Assisted during 2012-13 (fresh and ongoing)	Grant paid from 1.4.2012 to 31.3.2013 (fresh and ongoing)		Grant paid during 11 <sup>th</sup> plan period from 2007-20012	
			Grant-in-aid General-31	Capital Asset-35	Grant-in-aid General -31	Capital Asset-35
1.	UGC-SWRO, Bangalore	07	0.70	13.60	44.83	56.54
2.	UGC-CRO, Bhopal	11	3.91	0.50	321.36	0.00
3.	UGC-NERO, Guwahati	4	0.00	20.80	134.18	0.00
4.	UGC-WRO, Pune	10	1.83	22.00	234.28	46.82
5.	UGC-SERO, Hyderabad	24	0.00	56.50	169.66	31.50
6.	UGC-ERO, Kolkata	04	0.00	5.40	57.97	173.93
	Total	60	6.44	118.8	962.28	308.79

#### (ii) Financial Assistance to Visually Challenged Teachers During XII Plan

The Scheme has been formulated to help visually challenged permanent teachers to pursue teaching and research with the help of a Reader and by using teaching and learning aids by way of providing Reader's Allowance and funds for purchase of Braille books, recorded materials etc. the objectives of the scheme is to provide facility to help visually challenged permanent teachers to achieve self- dependence by using various aids for teaching, learning and research.

Allowance to visually challenged permanent teachers will be ₹18000/- p.a.

The position of grant paid by the Regional Offices / Bureau during 2012-13 is as given below:

(₹ in Lakhs)

S.N.	State/U.T.	College Assisted during 2012-13 (fresh and ongoing)	Grant paid from 1.4.2012 to 31.3.2013 (fresh and ongoing)		Grant paid during 11 <sup>th</sup> plan period from 2007-20012	
			Grant-in-aid General-31	Capital Asset-35	Grant-in-aid General -31	Capital Asset-35
1.	UGC-SWRO, Bangalore	2	0.36	0.00	7.37	0.00
2.	UGC-CRO, Bhopal	02	0.54	0.00	0.00	0.00
۷.	OGC-CNO, Briopai	UZ	0.54	0.00	0.00	0.00
3.	UGC-NERO, Guwahati	0	0.00	0.00	0.00	0.00
4.	UGC-WRO, Pune	4	1.39	0.00	3.99	0.00
5.	UGC-SERO, Hyderabad	55	31.00	0.00	58.92	0.00
6.	UGC-ERO, Kolkata	3	0.90	0.00	15.67	0.00
	Total	66	34.19	0.00	85.95	0.00

#### (m) Career and Counseling Cell in Colleges

The scheme of establishing a Career and Counseling Cell in Colleges has been formulated to address the diverse socio-economic challenges and geographic backgrounds of the heterogeneous population of students coming to the Colleges vis-à-vis equity of access and placement opportunities through availability of appropriate institutional support information. Linguistic differences and cultural gaps among students also call for the setting up of placement cells. Availability of relevant and accessible information coupled with professional guidance to utilize the same can result in better career achievements outside the classrooms and help in the healthy progression of students. In each College, curricular inputs are important. Relevant information on courses and combinations on offer with freedom of choice is generally available and counseling is informally given as a support service. The conventional information system comprises a copy of prospectus that contains a list of courses and combinations, entry rules, fee structure, examination schedule etc. in a routine repetitive manner year after year. But now with the change in scenario, not only the academic content and its rules have become oriented towards the market needs but one has also to address social disparities and career opportunities that education has to offer. The conventional information system is now to be supplemented with active guidance and information technology that is fast replacing the print media with a system that can quickly retrieve information details for the benefit of all concerned.

During the XI Plan period the following financial assistance is provided under the scheme:

- 1. Non recurring ₹2.00 lakhs.
- 2. Recurring ₹1.00 lakh

The position of grant paid by the Regional Offices / Bureau during 2012-13 is as given below:

(₹ in Lakhs)

S.N.	State/U.T.	College Assisted during 2012-13 (fresh and ongoing)	Grant paid from 1.4.2012 to 31.3.2013 (fresh and ongoing)		Grant paid during 11 <sup>th</sup> plan period from 2007-20012	
			Grant-in-aid General-31	Capital Asset-35	Grant-in-aid General -31	Capital Asset-35
1.	UGC-SWRO, Bangalore	0	0.00	0.00	529.37	423.24
2.	UGC-CRO, Bhopal	17	0.00	21.50	0.00	1016.95
3.	UGC-NERO, Guwahati	12	14.75	0.00	1018.25	146.60
4.	UGC-WRO, Pune	38	33.06	0.00	1550.70	0.00
5.	UGC-SERO, Hyderabad	0	0.00	0.00	750.89	0.00
6.	UGC-ERO, Kolkata	0.00	0.00	0.00	552.01	1327.40
	Total	67	47.81	21.5	4401.22	2914.19

#### (n) Equal Opportunity Cells in Colleges

To make Colleges and Universities more responsive to the needs and constraints of the disadvantaged social groups, the UGC had planned to establish Equal Opportunity Cell (EOC) in Colleges and Universities to oversee the effective implementation of policies and programmes for these groups and to provide guidance and counseling in academic, financial, social and other matters. One time grant of ₹ 2.00 lakhs will be provided for establishing office of the EOC. The details of the grant paid during 2012-13 are as given below:

(₹ in Lakhs)

S.N.	State/U.T.	College Assisted during 2012-13 (fresh and ongoing)	Grant paid from 1.4.2012 to 31.3.2013 (fresh and ongoing)		Grant paid during 11 <sup>th</sup> plan period from 2007-20012	
			Grant-in-aid General-31	Capital Asset-35	Grant-in-aid General -31	Capital Asset-35
			General-3 i	Asset-35	General -31	Asset-35
1.	UGC-SWRO, Bangalore	212	120.40	0.00	187.25	0.00
2.	UGC-CRO, Bhopal	122	61.16	0.00	123.07	0.00
3.	UGC-NERO, Guwahati	109	146.68	0.00	163.32	0.00
4.	UGC-WRO, Pune	487	233.55	0.00	547.51	0.00
5.	UGC-SERO, Hyderabad	278	103.84	0.00	148.28	0.00
6.	UGC-ERO, Kolkata	419	170.93	0.00	159.35	0.00
	Total	1627	836.56	0.00	1328.78	0.00

The details of grants paid by Northern Regional Office Bureau of UGC under 14<sup>th</sup> Merged Scheme during 2012-13 and XIth Plan are as under:

(₹ in Lakhs)

S.N.	State/U.T.	College Assisted during 2012-13 (fresh and ongoing)	Grant paid from 1.4.2012 to 31.3.2013 (fresh and ongoing)		Grant paid during 11 <sup>th</sup> plan period from 2007-20012	
			Grant-in-aid General-31	Capital Asset-35	Grant-in-aid General -31	Capital Asset-35
1.	NRCB, New Delhi	139	334.00	396.00	1675.00	8750.00
	Total	139	334.00	396.00	1675.00	8750.00

# 4.5 Grants to Delhi Colleges and Constituent Colleges of Banaras Hindu University

The UGC has been providing financial assistance to 53 colleges affiliated to Delhi University and four Colleges of BHU under Non-Plan and 64 Colleges of Delhi University under Plan (53 Colleges + 11 Colleges of Delhi Administration). (Appendix-XIV).

#### **Non-Plan Grants**

Out of 53 Colleges, the UGC provides 95% maintenance grant to 37 colleges and 100% to 16 Colleges (10 Evening Colleges + 6 University Maintained Colleges). Out of these 37 Colleges, 16 Colleges get 5% management share of maintenance grant from Delhi Administration and 21 Colleges get from their respective Trusts/Society.

A college is designated as an "Extended College" if its enrolment exceeds 1500 and will be paid on 100% basis. However, up to 1000 enrolment, the college will be paid on 95% basis depending on the category to which it belongs. Beyond 1000 enrolment, 100% maintenance grant would be paid, irrespective of the category to which a college belongs to Trust/Delhi Administration.

These 53 Delhi Colleges meet both their salary and non-salary expenditure out of the Maintenance Grants received from UGC. To determine the budget of each college, annual meetings are held with the Principals of the colleges.

The UGC also provides maintenance grants to four colleges admitted to the privilege of Banaras Hindu University under Non-Plan as under:

- 95% grants funded by UGC
- 5% grants from the management of the college

The details of grants provided to Delhi and BHU Colleges during 2011-12 are as given below:

Particulars	Allocation	Grant released
Delhi Colleges	999.76 (Salary) 25.22 (Non-Salary)	956.86 25.22
BHU Colleges	25.85 (Salary) 0.65 (Non-Salary)	20.29 0.65

#### **Plan Grants**

The UGC has also been providing financial assistance to 64 Delhi Colleges towards General Development, Merged Schemes, Women Hostels and Sports Infrastructure.

During the year 2011-12, the UGC had released grant to the Colleges affiliated to University of Delhi under the following schemes:

(₹ in crores)

Subject	Allocation		Grant Released	
	Grant-in-aid General	Capital Assets	Grant-in-aid General	Capital Assets
General Development Assistance to Colleges	2.17	28.00	1.07	2.03
Merged Scheme	2.42	1.00	0.57	
Women's Hostel under special scheme		1.84		
Sports Infrastructure	0.25	2.75		_

# 4.6 Establishment of New Model Degree Colleges in Educationally Backward Districts (EBD) with Low GER

The main objectives of the scheme are to enhance the access to degree courses in EBDs of the country, so as to achieve expansion in higher education with inclusion, equity and quality and to provide financial assistance for establishing new Model Degree Colleges in each of 374 districts of the country identified as Educationally Backward Districts (EBD) with lower Gross Enrolment Ratio (GER) than the national average of 12.4%. The scheme is essentially a motivational mechanism for State Governments to uplift under-served districts educationally by providing appropriate financial assistance.

#### **Eligibility:**

The College has to be established under the new initiative of the Planning Commission pertaining to new degree colleges to be set up during the XI Plan period, on or after 1<sup>st</sup> January, 2008.

- The College shall preferably be a constituent unit of a University which is covered under Section 12 B of UGC Act or it shall have to be permanently or temporarily affiliated to a University covered under Section 12 B of UGC Act.
- The College shall be receiving Plan and/or Non-Plan grant from the State Government and/or Central Government or State/Central Government funded bodies on continuous basis.

#### Selection:

- The State Government concerned shall decide where the Model College is to be located with due consideration to the priorities.
- The State Government shall identify the affiliating State University having jurisdiction over the EBD of the Model College.
- The affiliating University shall prepare a detailed project report (DPR) and submit the same to UGC with the proposal in proforma, complete in all respects including justification for each item for which financial assistance is sought, along with its Undertaking and Undertaking from the State Government.

#### **Financial Assistance:**

The assistance from the Central Government/UGC is limited to one-third of the capital cost of ₹8.00 crores with a ceiling of ₹2.67 crore per college and the balance with recurring expenditure has to be met by the State Government concerned. For special category states, ratio of assistance is 50% (UGC): 50% (State Government) in respect of capital expenditure. The capital cost has now been reduced from ₹8.00 crores to ₹4.00 crores with Central share of ₹2.67 crores.

During the reporting year, 64 proposals had been received from colleges through universities. Out of which, 48 proposals had been approved. Grants for 23 colleges had been released by UGC and grant for 25 colleges will be paid by MHRD, Govt. of India. Two proposals had been rejected on grounds of ineligibility and 14 proposals had been referred back to the State Government for clarification/certain documents.

A total grant of ₹28.00 crores had been released during 2011-12 to the 23 approved colleges.

#### 4.7 Instrumentation Maintenance Facility in Colleges

The Commission has been providing financial assistance under the IMF scheme to support the efforts in improving Science education at all levels in autonomous colleges and post graduate colleges offering PG Science courses. The assistance is for purchase of essential tools/equipments, for repair and maintenance of electronic hardware, as well as qualified staff according to the assessed workload decided by the size of the pool of such instruments and electronic hardware in the institution.

The objectives of the scheme are as follows:

- To encourage colleges in Autonomous colleges, post-graduate colleges to establish an Instrument
  Maintenance Facility (IMF) as an essential support infrastructure to provide effective and efficient
  maintenance to their scientific instruments and electronic hardware.
- To provide adequate resources as developmental inputs to appoint staff and procure tools/ equipments for repairs and maintenance of scientific instruments and electronic hardware.
- To maximize efficiency through need-based training and documentation in the repair and maintenance of scientific instruments and electronic hardware.
- To connect the units so established in the country with each other using information technology so that they can improve their performance through an exchange of each others experience and ideas.
- To monitor the working of the scheme for its effectiveness and accountability to the users, such as students, teachers, etc.

The colleges, offering post-graduate Science courses under section 2(f) and 12 B of the UGC Act are eligible to receive financial support to establish IMF Centre in their institutions.

The colleges which have availed of assistance under the scheme during X Plan period are also eligible for assistance during XI Plan period.

The financial support is to the extent of ₹ 4.00 lakhs as Non-recurring (one-time) and ₹ 5.70 lakhs as Recurring grant and admissible grant for staff to be appointed (Technical Officer and Technicians).

The details of grant released and the number of beneficiary colleges during XI Plan period are as follows:

#### (₹ in crores)

Year	Grant released	No. of colleges benefitted
2010-2011	1.65	23
2011-2012	1.14	56

# **15**

### **Quality and Excellence**

#### 5.1 Universities with Potential for Excellence (UPE)

The UGC had introduced the scheme of Universities with Potential for Excellence (UPE) during IX Plan period, which is being continued during XII Plan Period as well.

To achieve excellence in teaching and research and for holistic development, the UGC has been assisting the Universities which are identified and granted the status of University with Potential for Excellence (UPE). The main objectives of the scheme are:

- To achieve excellence in education, training, research and governance to face the challenges of future;
- To strengthen the academic and physical infrastructure for achieving excellence in teaching, research and outreach programmes.
- To promote flexible and effective governance.
- To enhance the quality of the learning and teaching process at the undergraduate and postgraduate levels with the help of a flexible credit based modular system, and the whole range of innovations currently accepted across the world.
- To promote academic programmes relevant to the social and economic needs of the nation in general and the region in particular.
- > To improve undergraduate education in colleges by the interfacing of the PG programmes.
- > To promote networking with other Centres/departments and laboratories in the country.
- To introduce examination reform programmes like semester system, Continuous Internal Evaluation (CIE), credit system, etc;
- To promote autonomy and decentralization; and
- To undertake any activity that may lead to excellence in all the domains listed under (i) above.

#### **Eligibility Criteria:**

Universities with the following credentials were eligible during XI Plan.

Accreditation of the NAAC with five star in the 5-point grading system of the NAAC, OR "A" grade and above in 9-point grading system, OR "A" grade under the new grading system introduced in 2007:

- Well established and regularly functioning Internal Quality Assurance Cell as recommended by the NAAC
- Prepared the yearly reports of quality sustenance and enhancement since the last accreditation by the NAAC;
- At least one Centre for advance study (CAS) or 2 Department of Special Assistance (DSA) in any subject;

#### Tenure:

Initially for a period of five years, extendable for a maximum period of ten years subject to review at the end of each year and a summative evaluation at the end of five years.

#### **Financial Assistance**

Under the scheme, prior to XI Plan, each University was provided with ₹30 Crores for a plan period. Out of which, 30% of the amount (₹9 Crores) was to be spent on the Focused Area and 70% (₹21 Crores) on Holistic Development of the University. During the XI Plan Period, the above ceiling of assistance of ₹30.00 crore was raised to ₹50.00 crores. Out of this, ₹15.00 Crore (30%) had to be spent on the Focused Areas and ₹35.00 Crores (70%) had to be spent on Holistic Development of the University.

#### **Selection Process:**

During IX Plan, five universities namely, Jawaharlal Nehru University, University of Madras, University of Hyderabad, University of Pune & Jadavpur University were selected and approved on the basis of recommendations of the Standing Committee on UPE.

During X plan, against the target of five universities, only four universities namely, University of Mumbai, University of Kolkatta, Madurai Kamaraj University, & North Eastern Hill University were selected and approved based on the scores given by the Working Group and structured presentation by the concerned Vice-Chancellor of the University before the Standing Committee on UPE

During XI Plan, Six Universities namely, Banaras Hindu University, Guru Nanak Dev University, Karnataka University, Mysore University, University of Osmania and Rajasthan University were selected and approved on the basis of recommendation of the Standing Committee on UPE.

These Universities were identified initially during the year 2001 (IX Plan) i.e. Madras, Hyderabad, Pune & Jadavpur University. The progress made by each University was evaluated with the help of an Expert Committee and Phase-II was approved for the next five years (2011-16) with a fresh allocation ₹25.00 crores.

The Jawaharlal Nehru University was identified initially during the year 2001 (IX Plan). The University had not obtained NAAC Accreditation which is one of the essential eligibility criteria to consider the university's case for further extension of UPE Phase-II. Therefore, Phase-II of UPE was not approved in the case of JNU.

Now UGC has received the NAAC certificate from the Jawaharlal Nehru University, New Delhi that University has got the NAAC certificate with grade 'A' with CGPA 3.91 on July, 2012. In this regard, the further action is going on.

## Monitoring of UPE Scheme:

Under the scheme, a Monitoring Committee visits regularly each one of the UPE universities to monitor the progress of work done during the previous year(s). At the end of five year period, an Expert Committee evaluates the Progress of work done and followed by a visit of Monitoring Committee.

The details regarding focused area of fifteen UPE Universities and grant paid to them so far are as given below:

Plan	SI.No.	Name of the University	rsity Focused Area		approved Crore)	Amoui (₹ in (	
				Phase-I	Phase-II	Phase-I	Phase-II
IX	1.	Jadavpur University	Mobile Computing and Communication and Nano-Science	30.00	25.00	30.00	10.00
	2.	University of Pune	Bio-Chemistry and Bio-technology	30.00	25.00	30.00	10.00
	3.	University of Madras	Herbal Sciences	30.00	25.00	30.00	15.20
	4.	University of Hyderabad	Interface Studies and Research	30.00	25.00	30.00	10.00
	5.	Jawaharlal Nehru University	Genetics, Genomics and Bio-technology	30.00	Process is going on	30.00	Nil
X	6	Madurai Kamaraj University	Nanoscience in Biology	28.65	_	28.65	_
	7	North Eastern Hill University (NEHU)	Bio-Sciences and Area Studies	30.00	_	25.00	_
	8	Calcutta University	Modern Biology	30.00	_	25.00	_
	9	University of Mumbai	Green Technology	30.00	_	10.00	_
ΧI	10	Osmania University	Materials Research – Social Relevence	50.00	_	30.00	_
	11.	Banaras Hindu University,	<ol> <li>Advanced Functional Materials (Energy Materials, Multiferroics, Advanced Polymers)</li> <li>Genomics and Proteomics</li> </ol>	50.00	_	30.00	_
	12.	University of Rajasthan	Materials and Converging Sciences: nano-particles, nano- composites and multilayers	50.00	_	30.00	_

Plan	SI.No.	Name of the University	Focused Area		approved Crore)	Amount paid (₹ in Crore)	
				Phase-I	Phase-II	Phase-I	Phase-II
	13.	University of Mysore	<ol> <li>Processing         Characterization and         Application of         Advanced Functional         Materials.         Media and Social         Development – A Case         Study of Karnataka.     </li> </ol>	50.00	_	30.00	_
	14.	Karnatak University	Anti Tumor Activity: An Integrated Approach	50.00	_	30.00	_
	15.	Guru Nanak Dev University	Material Science	50.00	_	30.00	_

During 2012-13, an amount of ₹1,42,67,77,785/- under the "University with Potential for Excellence" (UPE) Scheme.

# 5.2 Colleges with Potential for Excellence (CPE)

The UGC introduced the CPE Scheme during the X Plan. Under this scheme, the colleges are financially supported to improve their academic infrastructure, adopt innovations in teaching, learning and evaluation and to introduce a flexible approach in the selection of courses at the degree level. A CPE college acts as a role of model for other colleges in their area of operation. The objective of the scheme is to help selected colleges to achieve excellence mainly in teaching activity and initiate a research culture in such Colleges.

The Ceiling of financial assistance during X and XI Plan was as under:

#### X Plan

Non-autonomous/NOT accredited by NAAC/NBA up to ₹35.00 lakhs.

Autonomous and NOT accredited colleges or vice-versa up to ₹60 lakhs

Autonomous AND accredited colleges up to ₹100.00 lakhs.

#### XI Plan

For Accredited, but NOT Autonomous College up to ₹100.00 lakhs. For Accredited and Autonomous college up to ₹150.00 lakhs.

# Eligibility/Pre-requisites

The college should be 10 years old or more

- 2. The college has to be an aided Government/constituent one.
- 3. The college has to be an accredited one by NAAC/with a minimum of three star/or 'B' Grade or 2.01 Grade Point Average or 2.01 and be within the validity period. In case the validity period is over, the college should have applied for re-accreditation.

The details of the number of colleges identified for CPE status during first, second, third & fourth rounds under the CPE scheme are given below:

During 2012-13, an amount of ₹46,73,25,824/- was released to 284 colleges under the scheme.

# 5.3 Centre with Potential for Excellence in a Particular Area (CPEPA)

In order to provide quality and excellence in selected Universities in India, the Commission had introduced a scheme entitled "University with Potential for Excellence" (UPE). During IX Plan period, five Universities viz Madras, JNU, Hyderabad, Jadavpur and Pune University were selected.

The Commission further decided to select some more Universities to award UPE status during IX Plan.

Accordingly, in phase-II of selection during IX Plan, 12 more Universities were identified by the Expert Committee under UPE scheme. While considering the recommendations of the Expert Committee the Commission at its meeting held on 25<sup>th</sup> July, 2002 decided that they may not be awarded UPE status. Instead, they may be called as "Centres with Potential for Excellence in a Particular Area" (CPEPA). Only 12 Universities were approved under the above scheme and the grants (as one time grant) were released during the beginning of X Plan.

The ceiling of the financial assistance was  $\ref{5.00}$  crore for Science/Technology Areas and  $\ref{3.00}$  crore for Social Science/Humanities Areas. During X / XI Plan periods, the progress of these centres were reviewed with the help of Expert Committees constituted for each of the centres.

The details of Area of specialization allotted to CPEPA Centres alongwith the details regarding the amount paid so far is given below:

S.N.	Name of the University	Area of specialization to be developed	Allocation during X Plan	Amount released
		to be developed	(₹ in Crore)	during X Plan (₹ in Crore)
1.	Guru Nanak Dev University	Sports Sciences	5.00	5.00
2.	Cochin University of Science	Laser & Opto-electronic	5.00	5.00
	& Technology	Science & Technology		
3.	Madurai Kamraj University	Genomic Sciences	5.00	5.00
4.	Punjab University	Biomedical Sciences	5.00	5.00
5.	Himachal Pradesh University	Himalayan Studies	5.00	5.00

S.N.	Name of the University	Area of specialization to be developed	Allocation during X Plan (₹ in Crore)	Amount released during X Plan (₹ in Crore)
6.	Karnataka University	Polymer Chemistry	5.00	5.00
7.	Anna University	Environnemental Sciences	5.00	5.00
8.	Sardar Patel University	Applied Polymers	5.00	5.00
9.	Arunachal University (Presently called as Rajiv Gandhi University)	Biodiversity	3.00	3.00
10.	Allahabad University	Behavioral Cognitive Sciences	5.00	5.00
11.	Rashtriya Sanskrit Vidyapeeth, Tirupati	Traditional Shastras	3.00	3.00
12.	Devi Ahilya University	e-Management Studies	3.00	3.00

#### **Nature of Assistance:**

The nature of financial assistance available to Universities under the CPEPA Scheme will be as follows:

- (i) The financial assistance to a University will be limited to a maximum of:
  - ₹7.00 Crores for Sciences/Technology areas; and,
  - ₹5.00 Crores for Social Sciences/Humanities areas:
- (ii) The funding to a University will be project oriented and a Detailed Project Report (DPR) proposal from the University will form the basis for sanctioning the grants;
- (iii) The tenure of a University under the Scheme will be initially for five years, extendable for a further period of five years, based on annual/summative reviews;.
- (iv) This grant will be usable only for the following activities at the University:
  - Conducting project-oriented collaborative academic/ research work in inter- and multidisciplinary areas;
  - Meeting the salary of additional academic/ research staff/ equipment/ library resources and working expenses;
  - Conducting faculty development, conferences and related events in inter- and/ multidisciplinary areas;
- (v) This grant will not be available for:
  - Building construction and/or developing physical infrastructure;
  - Supporting faculty member/s for uni-disciplinary academic / research/ extension work;

(vi) Once a proposal is approved, use of the grant will be as per the detailed budget and action plan finalized by the Expert Committee in each case;

### **Eligibility Criteria:**

#### **ESSENTIAL:**

- (i) Have experience in conducting P.G., M. Phil/ and Ph. D. degree programmes of a high standard at its Departments in chosen areas/disciplines;
- (ii) Made an action plan to associate three or more Departments, executed MOUs between them for joint work in inter- and/or multi-disciplinary areas and identified the Coordinators;
- (iii) Have at least one of the participating Departments with renewed selection by the UGC for DSA/CAS under the SAP Scheme,
- (iv) Obtained accreditation by an Agency (like NAAC, NBA) recognized by the UGC, covering the Departments and be in its validity period;
- (v) Have at least one faculty member from each of the Departments well recognized by national/international learned bodies/academies and/or by other distinctions;

#### **DESIRABLE:**

- (i) Demonstrated competence in inter- and multi-disciplinary course work, through students' project work, Master's / Doctor's Degrees awarded and publications record;
- (ii) Have experience of pursuing quality research at its Departments in chosen areas/disciplines, as evidenced from its publications/patents;

During 2012-13, an amount of ₹8,90,00,000/- was released under the CPEPA Scheme.

# 5.4 Establishment of New Centres/Institutes

Keeping in view the changing economic scenario in terms of liberalization, globalization and greater demand for quality products from Higher Education System to meet the newly emerging needs, the Commission, during the year 2001, had introduced a New Scheme viz., "Establishment of new Centres / Institutes of excellence" in studies and research on various inter-disciplinary areas in Sciences and Humanities within the University system.

At present only 3 centers are running i.e. Jawaharlal Nehru University, New Delhi, University of Pune, Pune and Guru Nanak Dev University, Amritsar.

# 5.5 Special Assistance Programme (SAP)

The SAP scheme was initiated in 1963 by University Grants Commission keeping in view the recommendations of the Education Commission to facilitate the selected number of university departments having some potential in research and teaching. The programme is intended to encourage the pursuit of excellence and team work in

advanced teaching and research to accelerate the realization of international standards in specific fields. The first such programme was initially started as the "Centre of Advanced Study (CAS)" in 1963. Some of these Centres also received recognition and financial support from UNDP/UNESCO. The "Department of Special Assistance (DSA)" and "Departmental Research Support (DRS)" programmes were started during 1972 and 1977 respectively to create feeder departments for CAS.

#### Special Assistance Programme (SAP) Levels

- 1. Departmental Research Support (DRS)
- 2. Department of Special Assistance (DSA)
- 3. Centre of Advanced Study (CAS)

#### **Objectives**

The major objectives of the Special Assistance Programme (SAP) are as follows:

- a. To identify and support university departments that having potential to undertake quality teaching and research in various educational disciplines including allied disciplines.
- b. Programme to be relevant to societal needs and have society and industry interaction.
- c. To make research a catalyst for good teaching and introduction of new courses relating to identified thrust areas.
- d. To have linkages with research organizations like DST, CSIR, DBT, etc and to use their expertise innovatively to support research in the universities.
- e. To enhance infrastructure facilities.
- f. To utilize the output of research for the development of the nation and society.
- g. To train and create quality human research in identified thrust areas.
- h. To search for newer/generic area(s), its promotion and nurturing.

To fulfill the above objectives, linkages with research organizations such as, DST, CSIR, DRDO, DBT etc. need to be used innovatively to support research in universities, Priority should be given to inter-disciplinary research in all fields.

# Eligibility

A University/Department which qualifies under Section 2 (f) & 12 (B) of the UGC Act, 1956 and has potential to undertake quality teaching and research can submit its proposal for induction under SAP. The department should have at least one Professor, two Associate Professors and three Assistant Professors to become eligible for induction under SAP.

# **Duration of the Programme**

The tenure of the Special Assistance Programme (SAP) will be for a period of FIVE YEARS for particular phase. The UGC will not provide financial assistance for more than three terms (5 years each) at the same level

of DRS and DSA. If the performance of the department improves significantly at the level of DRS/DSA, department shall be considered to be upgraded to the next level of DSA/CAS as the case may be. If the performance of the department does not improve significantly after receiving grant for three terms at the level of DRS/DSA. UGC shall discontinue the programme. The effective date of implementation of the approved phase/tenure will be 1stApril of the next ensuing year. The department has to accept terms & conditions and implement the programme within six months from the date of approval or 1st April of the next financial year whichever is earlier, otherwise UGC shall be at liberty to cancel the approval of the programme

#### **Nature of Assistance**

The maximum limit of financial assistance for a period of five years at different level of the programme will be as under:

Progamme/Level	Science, Engineering & Technology (₹ In lakh)	Maths, Statistics, Humanities & Social Sciences (₹ in lakh)
CAS	₹ 150	₹ 100
DSA	₹ 100	₹ 75
DRS	₹ 75	₹ 60

The financial Assistance includes

- 1. Salary of Project Fellows and Research Associates.
- 2. Non-Recurring as well as recurring items of expenditure.

#### International Collaboration

The University Grants Commission, on the basis of the recommendations of the University and the Advisory Committee, may consider a well defined collaborative research programme for sending up ttwo teachers in a year from SAP departments to the identified foreign University/ Research Institute for period of two to six months.

# **Procedure for Approval of induction**

The Shortlisted proposals are being considered by the Subject Induction Committee. The Committee identifies 2 or 3 thrust areas or group areas not too narrowly based on the excellence in the department. The Committee also identifies the Coordinator of the Programme and two Advisory Committee member from the related field.

#### **Release of Grant**

Based on the recommendations of the Induction Committee and accepted by the UGC, the financial approval/assistance is conveyed to the selected department of concerned university, subject to certain terms and conditions.

#### Monitoring/Evaluation of the departments

Monitoring/Evaluation and Review of the progress, performance, achievements made by the Departments supported under the SAP is done through the Advisory Committee, Mid-term Monitoring & Evaluation Committee and Final Review Committee.

#### **Present status of SAP-Departments**

#### 1. No. of department as on 31.03.2012

(CAS-8 and DSA-3)

Level/Section	SAP-I (Science)	SAP-II (Science, Engg. & Tech.)	SAP-III (Humanities and Social Science & Languages)	Total
CAS	48	45	47	140
DSA	26	24	41	91
DRS	182	202	259	643
Total	256	271	347	874

2. No. of departments reviewed during 2012-13 : 132

3. No. of department discontinued during 2012-13 : 11 (DRS-2, DSA-1 and CAS-1)

4. No. of departments review Same level : 101 (DRS-11, DSA-1 and CAS-19)

5. No. of department upgraded 2012-13 : 18

6. New Induction during the year 2012-13 : 69

7. No. of department as 31.03.2013 : 932 Departments

Level/Section	SAP-I (Science)	SAP-II (Science, Engg. & Tech.)	SAP-III (Humanities and Social Science & Languages)	Total
CAS	51	47	47	145
DSA	29	25	41	95
DRS	190	240	262	692
Total	270	312	350	932

8. Expenditure during the year 2012-2013 : ₹63,33,69,341/-

9. Allocation during the year 2012-2013 : ₹63,33,69,341/-

# 5.6 Innovative Programme - Teaching and Research in Emerging & Inter-disciplinary Areas

Keeping in view the need for training and promoting specialized courses at UG and PG levels including one year PG Diploma after Post-Graduation in Interdisciplinary and Emerging Areas and to accommodate brilliant ideas and innovative proposal to influence teaching, research, academic excellence societal growth and relevant activities in various disciplines which meet educational, national and global priorities and to promote group / departmental research work in Universities and Colleges, the UGC is implementing the scheme of Teaching and Research in Interdisciplinary and Emerging Areas.

The limit of the financial assistance is ₹ 60.00 lakhs. For Non – Recurring (limit is ₹ 40.00 lakhs) and Recurring (limit is ₹ 20.00 lakhs) items plus staff (if approved) on actual basis. Under Non – Recurring - the assistance is provided for Equipments, Books and Journals, Seminar, Minor Equipment and Minor Repair / Facilities. And in respect of Recurring – the assistance is provided for Working Expenses / Contingencies, Consumables / Glasswares, Travel / Field Trips, Hiring Services and Visiting / Guest Faculty. The duration of the innovative programme is five years.

The details of Departments approved, Allocation & Grant paid during XII<sup>th</sup> Plan 2012-2017 (2012-2013) is as under:

S.N.	Name of the Scheme	Year	Year Allocation (₹ in lacs)		al target acl	Year-wise	
			(V III lacs)	University Department	College	Total	Expenditure During XII Plan
1}*	Innovative Programme- Teaching & Research in Interdisciplinary and Emerging Areas	(2012-2013)	350.00 1150.00	27	41	68	467.15 (31) R 2695.34 (35) NR
	Total	XII Plan 2012-2017	1500.00	27	41	68	3162.49
2}**	ASIHSS / ASIST Programme	(2012-2013)	163.00 500.00	87	Nil	87#	Nil (31) R 5.86 (35) NR
	Total	XII Plan 2012-2017	663.00	87	Nil	87#	5.86

<sup>\*</sup> As per the Commission's decision dated 10.05.20013. The scheme of Innovative programme has been discontinued during XII plan with immediate effect.

# 5.7 Autonomous Colleges

The 1964-66 Education Commission pointed out that the exercise of academic freedom by teachers is a crucial requirement to the development of the intellectual climate of our country. Unless such a climate

<sup>\*\*</sup>As per the decision taken by the Commission in its 443<sup>rd</sup> meeting dated 11<sup>th</sup> &12<sup>th</sup> February, 2008 the ASIHSS programme merged with SAP Programme. Only ongoing departments have been assisted under XIth Plan.

prevails, it is difficult to achieve excellence in our higher education system. As students, teachers and management are co-partners in raising the quality of higher Education, it is imperative that they share a major responsibility and hence the Education Commission (1964-66) recommended Autonomy to the colleges. College autonomy, in essence, is the instrument for promoting academic Excellence.

#### **Objectives and salient features:**

An autonomous college will have freedom to:

- Prescribe rules for admission in consonance with the reservation policy of the State Government;
- Evolve methods of assessment of student work, the conduct of examinations, and notification of results;
- Use modern tools of educational technology to achieve higher standards and greater creativity.
- Promote healthy practices such as community service, extension activity, projects for the benefit of the society at large neighborhood programmes, etc.
- Determine and prescribe its own courses of study and syllabi; restructuring & redesigning of courses to suit local needs.

The scheme of autonomous colleges was formulated by the UGC during the Fourth Five year Plan (1969-73) in pursuance of the recommendations of Education Commission (1964-66).

All Colleges which are included in the list maintained under Section 2(f) & 12(B) of the UGC Act and with 10 years of existence are eligible for grant of autonomous status. The status of autonomy is granted initially for a period of six years as per the XI Plan Guidelines of the Scheme. The autonomy tenure shall be extended for a cycle of six years based on a review of the working of the autonomous colleges.

# Procedure for applying:

The UGC will invite proposals from eligible colleges seeking autonomous status are involved, once in an academic year in September/October. The individual university can also send circulars asking the colleges to apply

# **Eligibility for applying:**

All colleges under Section 2(f) & 12(B) of the UGC, Act and have minimum of 10 years of existence are eligible to apply under the scheme.

The Commission modified the guidelines in respect of accredited collegesw.e.f. 10<sup>th</sup> September, 2009 which reads as under:

Unaided/aided colleges: Minimum 10 years of existence and accreditation by NAAC/NBA. Henceforth non-accredited colleges would not be eligible for autonomy and the existing colleges be asked to undertake accreditation within one year.

Further the Commission revised the guidelines for NAAC/NBA to AutonomousCollegew.e.f. 04<sup>th</sup> May,2011 which reads as under:

The Commission has decided that a constituent college may be undergo a separate accreditation by NAAC for the purpose of granting autonomy to it unless the NAAC report specifically mentions the names of the constituent colleges that have been covered along with the accreditation of the parent university.

Further the Commission revised the guidelines for NAAC/NBA to AutonomousCollegew.e.f. 17.12.2012 which reads as under:

The Commission has decided that NAAC accredited colleges should have a minimum of B Grade accreditation. The Commission further decided that in respect of Engineering/Technical/Management colleges, NBA accreditation should be insisted for at least three courses while considering them for fresh/extension of autonomy tenure.

## Procedure for approval by the UGC:

The Commission revised the guidelines for granting of fresh autonomous status to AutonomousCollegew.e.f. 19<sup>th</sup> May 2009 which reads as under:

The Commission further reviewed the present procedure for fresh proposals and resolved that an Expert Committee may be constituted for all fresh cases with representation of University and State Government nominees. The existing procedure of Screening Committee may be scrapped and the Chairman may constitute an Expert Committee for on the spot inspection for consideration of each proposal.

Financial assistance to Autonomous Colleges:

1. Under the scheme, UGC provides financial support as under:

SI. No.	Type of Colleges	Autonomy grant eligible (₹)
1.	Offering only Under Graduate courses:  (a) Arts/Science/Commerce-single faculty only  (b) Arts/science/commerce More than one faculty	9,00,000/- 15,00,000/-
2.	Offering both Undergraduate and Postgraduate levels courses :  (a) Single faculty  (b) Multi-faculty	10,00,000/- 20,00,000/-

2. It was decided to provide incentive to those autonomous colleges which will introduce NCC as an elective subject with credit points.

The MHRD/Ministry of Defence/UGC conduced a workshop during March 2013 for introduction of NCC as an elective subject with credit points in selected educational institutions (Autonomous Colleges) from the academic year 2013-2014.

Self financing colleges may also be considered for autonomous status after they have completed 10 years of existence. However, they shall be given autonomous status without any autonomy grant They are to undergo the same procedure as applicable to other colleges.

As on 31-03-2013 there were 427 Autonomous Colleges spread over in 80 Universities and 19 States (Annexure-I).

#### Release of Grants:

Autonomy grant as admissible to the autonomous colleges is being released by the concerned Regional Offices of UGC which are located at Hyderabad, Poona, Bhopal, Calcutta, Guwahati, Bangalore and at Delhi.

In order to effectively implement and ensure smooth functioning of the scheme, the UGC reviews and revise the guidelines from time to time, based on the feedback received.

#### **Review of Autonomous Colleges:**

Previously, the review was done as per the following provision of Autonomous colleges scheme.

"A Joint Expert Committee consisting of two representatives each from the affiliating university and the concerned State Government and three representatives from the UGC out of which, one shall be the Convener of the Committee to examine the proposal of the colleges for extension of autonomous status after completion of first and subsequent tenures of autonomy."

The Commission revised the guidelines for granting extension of Autonomous Status to Autonomous College w.e.f. 19<sup>th</sup> May 2009 which reads as under:

"Instead of Joint Committee, only a Review Committee constituted by the Chairman, UGC with a few experts may visit the colleges to review the working of the autonomous colleges as under:

- (1) 3 Experts out of which one shall be the Chairman.
- (2) One Nominee of the Affiliating University
- (3) One Nominee from the State Government
- (4) UGC Officer (Member Secretary)

The UGC Review Committee may visit the college in between 5<sup>th</sup> and 6<sup>th</sup> year of autonomy. The University may send its own Review Committee consisting of its members, State Government nominee at least once during the tenure of the autonomy."

This was done with a view to enable the Commission to take a decision regarding extension of Autonomy tenure or otherwise well before expiry of the current tenure.

The Commission revised the guidelines for granting extension/fresh of Autonomous Status to Autonomous Collegew.e.f. 19<sup>th</sup> Nov. 2009 which reads as under:

The Commission considered the letter dated 17<sup>th</sup> December,2008 received from MHRD on the above issue and decided that the concerned State Government may be requested to nominate its nominee both at the time of fresh induction of a College as an autonomous college and at the time of reviewing the work of an autonomous College. In case the State Govt. do not provide its nominee within 90 days after the issue of the letter, the above committees may go ahead with the process of review and for the fresh induction.

The Commission revised the guidelines for granting extension of Autonomous Status to Autonomous College w.e.f. 04<sup>th</sup> May, 2011 which reads as under:

The Commission has decided that henceforth, any college, which has undergone three successive reviews with no adverse comments by expert committees after being granted autonomy, should be allowed to function independently and there should be no further reviews by the UGC visiting committees. However, having a UGC nominee on the Governing Board of such colleges should be made a mandatory requirement.

The UGC received 86 proposals from the Colleges / Universities throughout the country for the conferment of Fresh/Extension Autonomous Status, for the year 2012-2013. The Expert Committee's were constituted by the Chairman, UGC to visit these colleges for considering there proposals for providing fresh/extension of Autonomous Status.

During the year 2012-2013 fresh Autonomous Status was provided to 13 colleges whereas extension is autonomous status was provided to 71 colleges.

# 5.8 Academic Staff Colleges (ASC)

The National Policy on Education 1986 Stressed upon a comprehensive Programme of Professional Development of teachers through ASCs scheme. The Scheme was introduced in 1986-87. At present 66 ASCs spread all over the country. The ASCs are functioning almost in every State and conducting specially designed Orientation programme of four weeks duration for newly appointed lecturers and Refresher Courses of three week duration for in-service teachers.

The Orientation Programmes is intended to inculcate in young lecturers the quality of self-reliance through awareness of the social, intellectual and moral environment as well as to discover self-potential and confidence. The Orientation Programme contributes to the teacher awareness of the problems of the Indian society and the role of education, higher education leaders and education in the resolution of these problems to achieve desired goals in national development.

The Refresher Course provides opportunities for serving teachers to exchange experience with their peers and mutually learns from each other .lt will be a forum to keep abreast of the latest advances in the subjects, technological spin off etc. Apart from OPs/RCs for faculty, the ASCs also conduct short term courses of about 2 to 6 days duration in various fields for the Professional Development of senior faculty viz. Professors & Readers.

The Commission has been providing cent percent financial assistance to the host Universities / Institutions to run the courses mainly towards the cost of Resource Persons, Participants, Books, Equipments, Working Expenses and Salaries of the allotted Academic Staff College staff.

The position of grant released against the budget allocation, the number of courses approved and approximate courses conducted and the number of beneficiaries during 2012-2013 is detailed as below:

Budget Allocation (₹)	Grant Released (₹)	Number of Programmes/ Courses approved	Number of Programmes/ Courses Conducted	Number of Beneficiaries
30.00 Crore	45.75 Crore	290 OP	240 OP	27,460 Teachers (approx.)
		810 RC	780 RC	Male-16,450 (approx.)
		292 Short Term 2 Courses	250 Short Term Courses	SC (15%) - 2467.50 ST (7.5%) - 1233.75 Gen.(77.5%) - 12748.75
				Female-11,010 (approx.)
				SC (15%) - 1651.50 ST (7.5%) - 825.75 Gen. (77.5%) - 8532.75

The position of grants released against the budget allocation, the number of courses approved and approximate courses conducted and the number of beneficiaries during XIth plan as per detailed given below:

Budget Allocation (₹)	Grant Released (₹)	Number of Programmes/ Courses approved	Number of Programmes/ Courses Conducted	Number of Beneficiaries														
137.80 Crore	193.04 Crore	1283 OP	OP	1,19,838 Teachers (approx.)														
			3961 RC	RC	Male- (approx.)													
				SC (15%) - 2467.50														
				ST (7.5%) - 1233.75														
																		Gen.(77.5%) - 12748.75
				Female-(approx.)														
				SC (15%) - 1651.50 ST (7.5%) - 825.75 Gen. (77.5%) - 8532.75														

# 5.9 Promotion of Rajbhasha (Hindi)

During the year 1963, the Central Government declared Hindi As the official/working language of the Indian Union through a Rajbhasha Act and directed all the departments of the Central Government to promote the use of Hindi in all official activities and for this purpose a directive was issued to set up a "Rajbhasha Cell".

In pursuance of the Rajbhasha Act, the University Grants Commission initially set up a Rajbhasha cell which was, later during 1992, converted into a full fledged Rajbhasha section.

- As per Rajbhasha Act 1963, (Sec. 3, (3)) all the documents (General orders, Memorandum, Resolutions, Notifications, Rules, Agreements, Contracts, Tender information, Parliament question etc.) are includeding those to be translated in to Hindi.
- During 2012-13, 3 meetings of the Rajbhasaha Implementation committee were held respectively on 25 Sept. 2012, 26 Dec. 2012 and 20 March 2013.
- The High Powered Rajbhasha Committee constituted by the University Grants Commission has so far visited 27 Central Universities and 1 Deemed to be University and directed the Universities to exercise the use of Hindi to the maximum in official routine. The Committee re-inspected the Hyderabad University and Sanskrit Vidyapeeth Vishwavidyalaya and they were directed to use the Hindi language to the maximum in official work.
- One employee got training as a Hindi Stenographer and six employees got training as Hindi Typists. In this process, one employee each was awarded first and second prize respectively.
- For spreading the use of Hindi, the University grants Commission set up a Rajbhasha Cell in 39 central Universities and for this purpose three posts for each of the cell were approved i.e. 1
  Hindi Officer, 1. Hindi translator and 1. Hindi typist, out of which 32 central Universities have set up the Rajbhasha Cell.
- The website of UGC is Bilingual.
- The material for translation being received by the Rajbhasha Section, from various sections of UGC from time to time, has been duly translated e.g.
  - 1. Annual Report 2012-13
  - 2. Annual Accounts 2012-13
  - 3. Administrative tender Informations
  - 4. Informations and letters received under RTI
  - 5. UGC Regulations 2010
  - 6. Circulars.
  - Advertisements received from Administration and other sections.
- During 2012-13, the following competitions had been organized for the employees of the Commission:
  - Essay Competition for group 'A' and group 'B' officers.
  - Essay Competition for group 'C' employees.
  - Essay Competition for 'MTS' group employees.
  - Essay Competition for Ladies.
  - Debate Competition for group 'A' and group 'B' officers/employees.
  - Debate Competition for group 'C' and 'MTS' employees.

- Noting and Drafting Competition for all employees.
- Hindi Computer Typing Competition for all employees.
- During the fortnight 1-14 September, 2013, Hindi Pakhwara was celebrated and on 11th September, 2013, Hindi Divas was celebrated.
- For the above celebration and prize distribution, a sum, of ₹ 1,94,021/- was incurred.
- All the directives and instructions being received from the Ministry of HRD were duly followed.

The commission accorded its approval to the setting up/up gradation of Departments of Hindi in 17 Universities located in non Hindi Speaking regions and for this purpose in each of such university, which was approved for setting up/up gradation of Hindi Departments, one post of a professor, and associate Professor, two assistants professors, and a sum of ₹ 50000/- was approved respectively for conducting Symposia, conferences etc.

For the promotion of Hindi, a workshop was organized in UGC on 21.11.2012

# 5.10 Bilateral Cultural Exchange Programmes and Educational Exchange Programmes

The University Grants Commission, on behalf of the Government of India, has been implementing the related provisions of Bilateral Exchange Programmes in the field of Higher Education between India and foreign countries.

## Selection procedures

Selection are done through Expert Committees

## Grant Paid 12<sup>th</sup> Plan 2012-17 (2012-2013):

As collaboration is done on the basis of MoU signed between India and foreign countries.

The Expenditure for the full plan (2012-17) cannot be fixed.

#### **Expenditure Incurred 2012-2013**

CEP : ₹ 1,71,01,908/-

SINGH-OBAMA : ₹ 4,27,67,221/-

The UGC has active Cultural Exchange Programmes and Educational Exchange Programmes with 31 countries and 09 other various Programme with different countries

During the year the UGC hosted the visit of 9 foreign scholars from various countries and arranged their programmes at different institutions in India. A total of 63 Indian scholars had been deputed abroad under different exchange programmes during this period.

The UGC had also received the following foreign delegations for exchange of views on mutual cooperation in the field of Higher Education:

08-05-2012 - 7 Member delegation from Vietnam

23-08-2012 - 4 Member delegation from New Zealand

26-09-2012 - 7 Member delegation from Canada

#### Workshops and JWG Meetings Organized

20-06-2012 JWG with Australia

4th & 5th July, 2012 ISRAEL Workshop

1st & 2nd August, 2012 ISRAEL JWG

19-10-2012 New Zealand India Conference

10-02-2012 Norway Meeting

#### UGC-TEC Mauritius Agreement

A Fifth Consortium Agreement between the UGC and Tertiary Education Commission, Mauritius (2010-2012) was signed on  $4^{th}$  March, 2010. The programme, inter-alia, has provision for exchange of scholars.

Under Fifth Consortium Agreement between the UGC and Tertiary Education Commission, 21 Indian Scholars were nominated by UGC to visit Mauritius. 12 for Long Term and 9 for Short Term.

# Foreign Language Teachers

The UGC has collaborative programmes which, inter-alia, provide for the appointment of foreign language teachers in Indian universities to teach foreign languages. They are appointed in the University in consultation with the Mission of country concerned and the respective University. While providing language teacher to a university, it is generally ensured that the university has proper infrastructure for teaching foreign languages.

During this, 22 foreign language teachers had been appointed in various universities in India. The languagewise break-up of teachers is as under:

German – 3, Portuguese –2, Spanish – 10 Hungarian – 1, Pushto – 1, Croatian – 1, Bulgarian - 1, Romanian – 1, Czech- 1, Polish- 1

# Fellowships and Scholarships

# German Academic Exchange Service (DAAD)

An MoU was signed on 30.10.2007 between Prof. Theodor Berchem, President, DAAD and Prof. Sukhadeo Thorat, Chairman, UGC.

- (i) Exchange of Scientists Programme: This programme supports the exchange of 10 scientists from each side in the fields of Humanities and Social Sciences and specific topics would be mutually decided by both sides. The duration of the exchange should not be less than two weeks and not more than four weeks. During this period, upto four host institutes could be visited. Each side will bear the travel costs of their guest scientists.
- (ii) Project Based Personal Exchange Programme (PPP): The German Academic Exchange Service (DAAD) and the University Grants Commission (UGC) in New Delhi have worked out a programme designed to intensify the scientific cooperation through funding of scholars and who would participate in cooperative research projects primarily in the field of humanities and social sciences. Special emphasis will be given to young Ph.D. and Post-Doctoral scientists and scholars.
- (iii) The South Asian Institute, Heidelberg: The German side makes an annual award of two-three month scholarships to Indian Scientists to work at the South Asian Institute in Heidelberg.

### Social Scientists Exchange Programme under Indo-French Social Scientist Exchange Programme

Every year the UGC nominates Indian University/College teachers under Indo-French Social Scientists Exchange Programme under Indo-French Social Scientist Exchange Programme for visit to Paris in order to utilize slots offered by the French side to the UGC.

#### Commonwealth Academic Staff Fellowship

Every year, the Association of Commonwealth Universities, United Kingdom offers 80 Commonwealth Academic Staff Fellowship Awards to enable promising faculty members in Universities & Colleges in India to do research work at the Universities/Institutions in the United Kingdom.

For the year 2012, the Association of Commonwealth Universities, UK had offered 80 numbers of Fellowships. Accordingly, the UGC had recommended 70 teachers for fellowships. Out of this, the Association of Commonwealth Universities had finally selected 28 scholars for fellowships under Commonwealth Academic Staff Fellowship Award 2012.

# Commonwealth Split Site Scholarship

For 2012, Association of Commonwealth Universities, United Kingdom offered 14 Commonwealth Split Site Doctoral Scholarships for junior faculty or students who are studying for doctoral degree in India and want benefit from one year full time study in the U.K.

The UGC had nominated 14 scholars in 2012 and the Association of Commonwealth Universities, UK accepted 09 (Nine) scholars under Commonwealth Split site Scholarships award 2012.

#### Travel Grant to Teachers to Visit Foreign Countries under Collection of Source Material Scheme

The Commission provides travel grant on 100% basis to enable the University/College teachers to collect source material/availing of fellowship. The assistance is given to such scholars who have received an assurance

for maintenance at least for a period of two months from a recognized university/institute abroad. During 2012, 2 Indian scholars had been provided financial assistance, under this scheme.

#### **➤** Indo-Finnish Government Scholarship

The Finnish Government offers Scholarship for Postgraduate Studies, Research and Teaching at a Higher Education Institution or Public Research Institute in Finland. Ten Indian Scholars have been nominated by the Commission for the year 2012 to visit Finland. Finnish authorities accepted 5 nominations out of 10 to visit Finland in 2012.

#### ➤ Indo-Hungarian EEP Short-Term/ Long Term Scholarship

Twenty Four Indian scholars had been nominated by the Commission for the year 2012 to visit Hungary (Fifteen long term and nine short term) to deliver lecturers and to hold discussions with their counterparts in the field of their expertise. Out of this, 11 visits have been materialized for the year 2012-13.

Indian side had also received two Hungarian scholars nominated by Hungarian authorities for the year 2012-2013 all visits have been materialized.

#### ➤ Indo-Bulgarian CEP

The University Grants Commission had nominated four scholars to visit Bulgaria for participation in Annual Seminar of Bulgarian language and culture organized by Sofia University "St. Kliment Ohridski: from 17<sup>th</sup> July to 06 August 2012 and "St. Cyril and St. Methodius" University of Veliko Turnovo from 01 August to 20 August 2012 . All visits have been materialized. .

## **New Programme introduced**

**UKIERI** 

The MoU is intended to establish an agreement between the University Grants Commission and the British Council representing her Majesty's Govt. on the Joint Operation of the activities under the UK India Education and Research initiative (UKIERI) was signed on 16-08-2011 for the duration April 2011 to March 2013.

This MoU is an extension of the MoU signed by the University Grants Commission and British Council in August 2011. The parties have agreed as follows:

- Programme title: UKIERI UGC Collaboration
- Duration: 30 Januray 2013-31 March 2016
- Partners:
- University Grants Commission (UGC), on behalf of Indian universities and institutions of higher learning and supported by the Ministry of Human Resource Development.
- > British Council (BC) through the UKIERI Secretariat based in New Delhi

The 20 Joint Research proposals have been approved and 50% grant has also been sanctioned to 18 projects. One project has been rejected by UK Institutions and one project is under consideration.

Singh Obama The modalities for providing assistance to the institutions under the Joint Singh-Obama Knowledge initiative Programme for strengthening Educational Partnership between India and United State of America were discussed on 19th May, 2010 between Chairman, UGC and Shri Amit Khare, Joint Secretary (ICC), Ministry of Human Resource Development.

The Commission in principle had agreed to contribute ₹ 25.00 Crores for the programme.

- A delegation constituted by MHRD visited USA from April, 16 to 26 2012 in connection with implementation of the scheme of community colleges under Singh-Obama 21st Century Knowledge Initiative.
- The international conference on community colleges was held on 6th & 7th Feb 2013 at (ii) Ashoka Hotel, New Delhi.
- The Commission invited Joint Research Proposals from Indian Universities and after (iii) scrutinizing selected four proposals from Indian side. which are as under:

S.N.	Field	Indian Partner	Allocation
1.	Energy	Prof. O.N. Srivastava Banaras Hindu University Varanasi	₹1.50 crore
2.	Sustainable Development	Prof. Sudhir Misra Dept. of Civil Engg. IIT, Kanpur.	₹2.00 crore
3.	Environment	Dr. E. V. Ramasamy Director School of Environmental Sciences & Advanced Centre of Environmental Studies and Sustainable Development (ACESSD) Mahatma Gandhi University, Kottayam.	₹1.50 crore
4.	Community Development	Dr. Arun Kumar Assistant Professor Civil Engineering IIT Delhi, New Delhi	₹23,69,000/-

50% grant has been sanctioned to the above universities/institutes.

(iv) 300 Raman Fellows for Post Doctoral Studies from India to USA Under this scheme 126 candidates have been SEIECTED to visit USA (v) An amount of ₹49.00 lakhs has been approved in principle for organizing the Leadership Workshop in IIM, Kozihkode.

#### **Australia**

In the meeting of Minister's education of India and Australia on 01-08-2011 AIEC was announced.

The following issues were discussed:

- 1. Collaboration in higher education
- 2. India Australia Knowledge Exchange Project
- 3. Institutional collaboration
- 4. Joint research

The key priority areas of mutual benefit were identified by AIEC members in the following areas alongwith the following lead members:

1.	Student Mobility	Sh.Najeeb Jung
2.	Skills agenda	Mr.Dilip Chenoy
3.	Institutional collaboration in higher education	Prof.Ramakrishna Ramaswamy
4.	Quality assurance	Prof.Ranganath
5.	Research	Prof.Dinesh Singh

The project on Student Mobility is being implemented by UGC which has been given to JMI, New Delhi with a funding of ₹ 40,00 lacs, out of which ₹ 30.00 lacs has been released.

A Joint Communiqué between Australia-India University Shadowing Pilot Programme 2012 was received from Ministry of Human Resource Development.

5 Indian Vice Chancellors were nominated by UGC under the Australia-India University Shadowing Pilot Programme 2012. The details of Vice-Chancellors are as under. Visits have materialized.

- 1. Sh.Najeeb Jung
- 2. Prof.Dinesh Singh
- 3. Prof.Mohammad Miyan
- 4. Prof.R.K.Kale
- Prof.A.S.Brar

In June, 2012 JWG Meeting was held in New Delhi where in the projects leads of AIEC Projects were requested to make presentation on the progress of the projects after discussion with their Australian counterparts.

The visit of Indian Vice-Chancellors to Australia was also decided which will take place in due course. A delegation under the lead of Prof. Ranganath, Director, NAAC for Mutual Recognition of Quality Assurance visited Australia during 24th-28th September, 2012.

# 5.11 National Education Testing (NET) for Development of Human Resource for Teaching and Research

The University Grants Commission conducts a national level test, viz. National Eligibility Test (NET) to determine eligibility for lectureship and Junior Research Fellowships (JRF) in order to ensure minimum standards for the entrants in the teaching profession and research in several subjects of Humanities (including Indian and some foreign languages), Social Sciences, Computer Science and Applications, Electronic Science, Forensic Science and Environmental Sciences. The Test is conducted in 78 subjects (excluding Paper-I) at 77 centres spread across the country. The Test for five core Science subjects, viz. Chemical Sciences; Earth, Atmospheric, Ocean & Planetary Sciences; Life Sciences; Mathematical Sciences and Physical Sciences is also conducted twice every year by Council of Scientific and Industrial Research (CSIR) under the Joint CSIR-UGC NET in the months of June and December.

The examination for the award of Junior Research Fellowship (JRF) is being conducted since 1984 and for eligibility for Lectureship since 1989 in accordance with the Government of India notification dated 22<sup>nd</sup> July, 1988. Tests for subjects falling under the Engineering Sciences were conducted from December, 1990 to June, 1995 under the Joint UGC-CSIR NET for Junior Research Fellowships. For candidates who desire to pursue research and avail fellowship from UGC, can opt to appear for Junior Research Fellowship (JRF) under the UGC-NET. The candidates with higher merit who qualify for JRF in the UGC-NET, can pursue research in the UGC recognized universities and institutions. They are also eligible for lectureship. Similarly, the meritorious candidates can qualify for award of JRF in core science subjects through Joint CSIR-UGC NET. UGC awards 1200 fellowships under this scheme in each test. Fellowship is available for a maximum period of five years.

University Grants Commission awards upward of 3200 fellowships in each UGC-NET. In the UGC-NET held in June 2012, 5310 candidates were declared eligible for Junior Research Fellowship, while in UGC-NET held in December 2012, 3669 candidates qualified for the award of JRF. The number of fellowships allocated was unusually high in June 2012 UGC-NET due to declaration of supplementary result on the basis the recommendations of the Committee set up by the Commission.

Paper-III, which is subject specific, was being conducted through the descriptive mode till December 2011 UGC-NET. The University Grants Commission switched over to the objective mode even for this paper from June 2012 UGC-NET onwards.

#### Performance in NET

A brief overview of candidates registered, appeared and qualified for eligibility for lectureship and Junior Research Fellowship (JRF) in UGC-NET is presented in Table I.

Table I: An Overview of Candidates Registered, Appeared and Qualified in the Year 2012-2013

	UGC-NET	Registered	Appeared		Qualified	
			Number	Percentage from Registered	Number	Percentage from Appeared
24 <sup>th</sup> June 2012	Eligibility for Lectureship (including JRF)	706994	571635	80.85	57889	10.13
	Junior Research Fellowship (JRF)	434335	359056	82.67	5310	1.48
30 <sup>th</sup> Dec. 2012	Eligibility for Lectureship (including JRF)	778130	615136	79.05	39226	6.38
	Junior Research Fellowship (JRF)	489934	398007	81.24	3669	0.92

Table II depicts the core science subjects in which the Joint CSIR-UGC NET is conducted by CSIR and Table III shows the number of candidates qualified for JRF and eligibility for Lectureship through Joint CSIR-UGC NET. The lists of Coordinating Institutions through which UGC conducts NET and the subjects in which UGC-NET is conducted are presented in Appendix-I and Appendix-II respectively.

TABLE II: List of Science Subjects covered under the Joint CSIR-UGC NET

S.N.	Subject
1.	Chemical Sciences
2.	Earth, Atmospheric, Ocean & Planetary Sciences
3.	Life Sciences
4.	Mathematical Sciences
5.	Physical Sciences

TABLE III: Performance of Candidates in the Joint CSIR-UGC NET

Joint CSIR-UGC NET	Number of Candidates Qualified for		
	UGC JRF Lectureship (		
June 2012	1300	3274	
December 2012	1200	3176	

Source: Official website of CSIR, i.e., csirhrdg.res.in

During the year 2012-2013, an expenditure of ₹ 30,54,88,054/- was incurred on conducting UGC-NET and on all ancillary activities of the NET Bureau. This excludes the expenditure incurred on payment of salaries to the regular employees of UGC posted in the NET Bureau.

#### Concessions / Relaxation provided to the Under-Privileged Categories

#### i) In Fee

In conformity with the policy of Government of India, the University Grants Commission has been giving considerable concession in fee for applying in UGC-NET to all under-privileged sections of the society. While the fee for candidates belonging to the General category is  $\stackrel{?}{\sim} 450$ /-, it is only  $\stackrel{?}{\sim} 225$ /- for OBC candidates as per the Central Government list who are not covered under the creamy layer. The candidates belonging to the Scheduled Castes and the Scheduled Tribes and the persons with disability (PWD) are required to pay a nominal fee of  $\stackrel{?}{\sim} 110$ /- only.

#### ii) In Age (for JRF)

The upper age limit for the General category in order to appear in JRF is 28 years. A relaxation of up to 5 years is provided to the candidates belonging to SC/ST/OBC(Non-creamy layer)/PWD categories and to women applicants.

#### iii) In Eligibility Conditions (for NET)

1.	GENERAL & OBC(NCL)Candidates	55% mark in Master's Degree (without rounding off)
2.	SC/ST/PWD Candidates	50% mark in Master's Degree (without rounding off)

#### iv) In Qualifying Criteria (for NET)

The candidates are required to obtain the following minimum marks separately in Paper-I, Paper-II and Paper-III to be considered for final preparation of result as presented in Table IV

Table IV : Category-wise minimum marks required in each Paper to be in Consideration Zone for preparation of result

CATEGORY	Minimum Marks (%) to be obtained				
	PAPER – I	PAPER – II	PAPER- III		
GENERAL	40 (40%)	40 (40%)	75 (50 %)		
OBC (Non-creamy layer)	35 (35%)	35 (35%)	67.5 (45 %) rounded off to 68		
PWD/SC/ST	35 (35%)	35 (35%)	60 (40 %)		

As is apparent, the minimum required marks for OBC, SC, ST and PWD categories in NET are lower than that for the General category. Even, while compiling the result for Junior Research Fellowship (JRF), this principle is kept under consideration and it is ensured that the subject-wise final qualifying cut-offs for the under-privileged categories are lower than that for the General category.

#### **Initiatives to Promote Transparency**

The University Grants Commission, in its constant endeavour to promote transparency, undertook various measures to make the examination and evaluation process more interactive and less prone to subjectivity. These measures are outlined in the following paragraphs:

- a) Paper-III, which was descriptive in nature till Dec. 2011 UGC-NET, was converted to objective mode from June 2012 UGC-NET onwards. This ensures parity in evaluation and obviate any possibility of subjectivity in assessing the scripts.
- b) The candidates were not allowed to carry away the question papers with them till UGC-NET held in December 2011. In consonance with its policy of openness, UGC took a decision to permit candidates to take away the question papers from June 2012 UGC-NET onwards.
- c) UGC modified its OMR Sheet in order to accommodate a carbonless copy of sheet with it. The candidates can take the carbonless copies of OMR sheets with them from June 2012 UGC-NET onwards.
- d) Since June 2012 UGC-NET, the answer-keys of all the question papers are in public domain as they are uploaded on the UGC website. The candidates, having access to answer keys, question papers and carbonless copies of their OMR sheets, are enabled to check their answers. Online feedback is being invited from candidates for more than a week regarding any discrepancies in the questions or any incorrect answers after uploading the answer keys and question papers. The feedback received from the candidates is being re-examined by the expert committees and answer keys get updated accordingly. The result is being prepared on the basis of updated answer keys.

## **State Eligibility Test (SET)**

In accordance with the mandate of the Government of India through its notification dated 22-07-1988, UGC, on request of State Governments, proposed to have State Level Eligibility Test (SIET), now known as State Eligibility Test (SET) duly accredited by UGC for a fixed term. The pattern of SET is same as that of NET conducted by UGC.

In response to the proposal of some states/group of states to conduct SET, University Grants Commission grants accreditation to them for conducting SET for Lectureship Eligibility only after examining their proposals. The performance of SET agencies is reviewed periodically by UGC with the help of experts and their accreditation is renewed for a fixed period. The Head of UGC-NET Bureau is the permanent member of the Steering and Moderation Committees of the SET agencies, which are constituted to exercise overall supervision in conducting the tests and declaration of results.

The candidates who have cleared the State Eligibility Test (SET), accredited by UGC for Lectureship prior to 1<sup>st</sup> June 2002, are exempted from appearing in the NET. For SET scheduled in or after June 2002, the qualified candidates shall be eligible to apply for the post of lecturer only in the universities/colleges situated in the

state from where they have cleared their SET. However, such candidates are also eligible to apply for NET, if they so desire.

Till now, the following states / clusters of states have so far conducted SET:

- i. Andhra Pradesh
- ii. Bihar
- iii. Chhattisgarh
- iv. Gujarat
- v. Haryana
- vi. Himachal Pradesh
- vii. Jammu & Kashmir
- viii. Jharkhand
- ix. Karnataka
- x. Madhya Pradesh
- xi. Maharashtra & Goa
- xii. North Eastern states (comprising of Assam, Arunachal Pradesh, Manipur, Meghalaya, Mizoram, Tripura & Sikkim)
- xiii. Rajasthan
- xiv. Tamil Nadu
- xv. Uttarakhand
- xvi. Uttar Pradesh
- xvii. West Bengal

Among these, the states / groups of states that conducted SET during 2012-13 are as presented in the following:

- (i) Andhra Pradesh
- (ii) Maharashtra & Goa
- (iii) North Eastern states (comprising of Assam, Arunachal Pradesh, Manipur, Meghalaya, Mizoram, Tripura & Sikkim)
- (iv) Rajasthan
- (v) Tamil Nadu
- (vi) Uttarakhand

The expenditure for conducting SET is borne by the respective SET agencies.

## 5.12 Travel Grant

Travel Grant scheme is for providing financial assistance to permanent teachers and librarians of colleges and vice-chancellors of state universities, deemed to be universities and central universities, recognised under section 2(f) and 12 (B) of the UGC Act. The objective of the scheme is to encourage the college teachers to present research papers at international conferences conducted by foreign educational institutions abroad and to study the working mechanism of higher education in those countries. In addition, this facility is available to the permanent teachers of Institutions of National Importance with a cap of 10% of the total approved cases in a year. The Commission members and UGC Officers at the level of Education Officer/Under Secretary and above are also eligible to get financial support under this scheme. The maximum age limit for College Teachers/College Librarians/UGC Officers is up to the age of superannuation and for Vice-Chancellors and Commission Members they should be in position.

The selected teachers are provided with 100% grant for travel, registration fee, per diem allowance and visa fee etc.. The teachers can avail this facility once in three years whereas Vice-Chancellors of Universities, Commission Members, UGC Officers and SC/ST/OBC (non creamy layer) College Teachers can avail the facility once in a period of two years.

Applications for assistance under the UGC Travel Grant scheme are to be submitted two months prior to the commencement of the Conference alongwith research paper to be presented and acceptance letter from the organizers of the Conference. Applications received are evaluated by the subject Experts nominated by Chairman, UGC. The recommendations of the subject Experts are considered by the UGC for final decision.

The details of number of beneficiaries and expenditure incurred during XI Plan period are as under:

Years		Expenditure		
	Vice Chancellor	Chancellor College Teachers/ Comp Librarian Mer		(₹ in crores)
2007-2008	12	263	-	0.96
2008-2009	2	317	1	2.29
2009-2010	5	728	-	3.69
2010-2011	5	590	-	3.62
2011-2012	1	858	-	3.57

The detail of number of beneficiaries and expenditure incurred during 2012-13 is as under:

Years		Expenditure		
	Vice Chancellor	College Teachers/ Librarian	Commission Members	(₹ in crores)
2012-2013	6	868	-	5.24

UNESCO Programme: Various circulars regarding scholarship/training programmes abroad, offered by the UNESCO in different member countries received from the Ministry of Human Resource Development, Government of India, New Delhi have been circulated to all Universities and Educational Institutions in India, New Delhi. On some matters of UNESCO, related of the development of higher Education and coordination among the member countries, the Ministry of Human Resource Development seeks the view/comments of the UGC which have been offered after due consideration/study of the documents.

# 5.13 Inter University Centres (IUCs)

The University Grants Commission has been establishing, from 1984 onward, Inter University Centres (IUCs) under section 12(ccc) of the UGC Act, 1956, as autonomous bodies with in the University system with a view to provide centrally the state-of-the-art equipment and facilities which are not generally available at many Universities due to cost factor, for the benefit of researchers working in different Universities. So far, it has established 6 Centres mainly in the field of Science and Technology. The Inter University Accelerator Centre (IUAC), New Delhi (formerly Nuclear Science Centre) was the 1<sup>st</sup> such Centre established in 1984 in New Delhi. The main objectives for establishing these Inter University Centres are:

- To provide common advanced centralized facilities/services for Universities which are not able to invest heavy investments in infrastructure and other inputs.
- To play a vital role in offering the best expertise in each field to teachers and researchers across the country.
- To provide access for the research community and teaching faculty to the state-of-the-art equipment and excellent library faculties which are comparable to International standards.

The UGC is also instrumental in producing more than a thousand educational films and programmes through various Educational Multimedia Centres established in selected Universities in colleges in the country under the guidance and co-ordination of Consortium for Educational Communication (CEC), New Delhi. The 1st countrywide classroom (CWCR) programme was telecast on the National Network on 15th August, 1984.

The list of Inter University Centres with their specific objectives are as given in the following table:

S.N.	Name of the Centres	Year of establishment	Objectives
1	Inter University Accelerator Centre (IUAC)	1984	Accelerator oriented research
2	Inter University Centre for Astronomy and Astrophysics, Pune-411007	1988	State-of-the-art instrumentation for research in Astronomy.
3	UGC-DAE Consortium for Scientific Research, Indore-452001	1989	Use of facilities of Department of Atomic Energy
4	National Assessment and Accreditation Council, Bangalore-560010	1994	To assess and accredit public and private Institutions of Higher Learning.

S.N.	Name of the Centres	Year of establishment	Objectives
5	Information and Library Network (INFLIBNET), Ahmedabad-380009	1991	Networking of libraries through electronic media
6	Consortium for Educational Communication, Aruna Asaf Ali Marg, New Delhi-110067	1993	To disseminate Country wide class room programmes through television. Presently there are 10 Audio Visual Research Centres and 7 Educational Media Research Centres Established in different Universities in different States.

The details of budgetary allocation, release of grants during the year 2012-13 both under Plan and Non-Plan are as given below:

# A. Inter University Centre

(₹ in lakh)

S.N.	Name of the Centre	Plan		Non-Plan	
		Budget allocation	Release of grants	Budget allocation	Release of grants
1.	IUCAA, Pune	2400.00	2400.00	1556.20	1556.20
2.	IUAC, New Delhi	3000.00	3000.00	2067.20	2067.20
3.	UGC DAE CSR, Indore	500.00	500.00	1362.40	1362.40
4.	NAAC, Bangalore	101.91	101.91	502.86	502.86
5.	INFLIBNET, Ahmedabad	-	-	468.65	468.64
6.	CEC, New Delhi @	621.13	350.00	405.00	405.00

@ ₹ 271.13 lakh released towards three New Media Center

#### B. National Facilities Centre

(₹ in lakh)

S.N.	Name of the Centre	Establishment	Plan	
		year	Budget allocation	Release of grants
1.	Western Regional Instrumentation Centres (WRIC), Mumbai	1977	_	_
2.	Crystal Growth Centre, Anna University, Chennai	1982	40.92	40.92
3.	Indian Institute of Advanced Study (IIAS), Shimla	1991	75.00	75.00
4.	MST Radar Application, SV University, Tirupati	1990	52.50	52.50

# C. Schemes of INFLIBNET:

(₹ in lakh)

S.N.	Name of the Centre	Plan		
		Budget allocation	Release of grants	
1.	Digital Repository in Universities & Colleges	1045.00	1045.00	
2.	Digitisation of Thesis & Dissertation	696.02	696.02	
3.	Automation of Universities Libraries *	195.60	195.60	

# D. Status of NAAC Accreditation/Re-accreditation:

NAAC accredited/ re-accredited institutions during 2012-2013

Name of the Institutions	Accreditated	Re-accrediated
Universities	4	14
Colleges	510	275

Total Nos. of Institutions Accredited so far:

Name of the Institutions	Accreditated/Re-accredited
Universities	179
Colleges	5156

Universities Break Up (grade-wise)

S.N.	State	А	В	С	Total
1	Andhra Pradesh	10	8	0	14
2	Arunachal Pradesh	0	1	0	1
3	Assam	0	4	0	4
4	Bihar	0	2	1	3
5	Chhattisgarh	0	2	0	2
6	Delhi	6	1	0	7
7	Goa	0	1	0	1
8	Gujarat	0	9	0	9
9	Haryana	2	1	0	3
10	Himachal Pradesh	0	2	0	2
11	Jammu & Kashmir	2	0	0	2

# 5.14 Career Advancement Scheme (CAS)

Appointment of UGC Observers for promotion from Reader to Professor under Career Advancement Scheme for the period from 2012 to 2013.

The UGC has been monitoring the selection process for promotion from Reader to the post of Professor under CAS in all recognized Universities operating in India by appointing a UGC Observer. This arrangement has been made to ensure that the procedure laid down for the purpose is being complied with by the Universities. During the reporting year i.e. 2012-13, as many as 100 UGC observers were appointed to oversee the selection process for promotion from the post of Reader to the post of Professor under CAS. As many as 160 reports submitted by the Observers had been processed and conveyed the approval of UGC to the concerned universities.

# 5.15 UGC National Hari Om Ashram Trust, Swami Pranavananda Saraswati and Veda Vyas Sanskrit Awards

The University Grants Commission, aided by an endowment by the Hari Om Ashram Trust, Nadiad, and Swami Pranavananda Saraswati, Director Yoga Societies in the United States of America. These awards have been conferred on outstanding Scientists/ Scholars. The value of each award is ₹50,000/- which includes UGC's share of ₹40,000/-.

#### i) UGC National Hari Om Ashram Trust Award are as follows:

- a) Sir C.V. Raman Award for Research in Physical Sciences
- b) Homi J. Bhabha Award for Research in Applied Sciences
- c) Meghanand Saha Award for Research in Theoretical Science
- d) Jagdish Chandra Bose award for Research in Life Sciences
- e) Award to Outstanding Social Scientists/Scientists for Interaction between Science and Society

#### ii) UGC National Swami Pranavananda Saraswati Awards

- a) UGC National Swami Pranavananda Saraswati Award in Education
- b) UGC National Swami Pranavananda Saraswati Award in Economics
- c) UGC National Swami Pranavananda Saraswati Award in Environmental Science and Ecology
- d) UGC National Swami Pranavananda Saraswati Award in Political Science
- e) UGC National Swami Pranavananda Saraswati Award in Sociology

## iii) UGC National Veda Vyas Sanskrit Awards

The UGC has instituted Veda Vyas National Sanskrit Award to promote quality teaching research in Sanskrit and to identify and recognize outstanding teacher and award him/her for the excellent contribution in teaching/research/innovation/new programmes and promotion of Sanskrit language. The value of award is ₹ 1,00,000/-.

The above said awards upto 2007 have already been distributed to the selected awardees.



# **Promotion of Research**

# 6.1 Research Project for Teachers: Major and Minor

Since early seventies, the UGC has been providing financial assistance to the permanent, regular, working/retired teachers in the universities and colleges for undertaking research in their chosen area.

#### **Objectives and salient features:**

The scheme provides financial support to individual teacher to do advanced research in emerging areas in Humanities, Social Sciences, Languages, Literature, Pure sciences, Engineering & Technology, Pharmacy, Medical, Agricultural Sciences etc.

#### Salient features/impact of the scheme:

The Scheme is meant for improvement in quality of the research. An analysis of the impact of the scheme clearly reveals that:

- It has helped to develop infrastructure in educational institutions and to expose new frontiers
  of knowledge to the teachers.
- 2. Various issues of social and scientific concerns have been addressed and helped the teachers to bring out national and international publications in the journal having impact factor.
- 3. It helped in training research students in handling various sophisticated and technologically advanced equipments. Several students have obtained doctoral degrees under the scheme.

Coverage of the target group including number of beneficiaries (University, Colleges, teachers, students, women, SC/ST etc.)

No. of Beneficiaries during the 11th Plan Period:

Sciences - 5573 Humanities & Social Sciences - 3740

# **Eligibility**

The Permanent/regular, working/retired teachers in the Universities and Colleges, which are included under Section 2(f) & 12 B of UGC Act, 1956.

# Ceiling of UGC Grant (in 11th Plan Period):

#### Science:

Major Project – ₹ 12.00 Lakh

Minor Project- ₹ 2.00 Lakh

#### **Humanities:**

Major Project – ₹ 10.00 Lakh Minor Project- ₹ 1.50 Lakh

#### **Tenure**

#### Science:

Major Project – 3 years Minor Project- 2 years

**Humanities:** 

Major Project – 2 years Minor Project- 1 years

#### **Selection Procedure**

The proposals are scrutinized with the help of Committees of subject experts and the shortlisted proposals are again evaluated by an expert committee through an interaction meeting with the Principal Investigator.

• Grants paid 11<sup>th</sup> Plan (2007-2012)

Sciences - ₹ 275.35 Crores Humanities & Social Sciences - ₹ 101.03 Crores

Grant Paid during 2012-2013

Sciences - ₹ 176.28 Crores Humanities & Social Sciences - ₹ 47.05 Crores

(The grant was released as per 11th Plan guidelines)

During the financial year 2013-2014, the project proposals have been invited through **ONLINE** mode only and the target for 2013-2014 is 700 projects both in Sciences and Humanities & Social Sciences.

# 12<sup>th</sup> Plan Guidelines for MRP Scheme have been approved by the Commission.

- Minor projects of the Universities will be dealt by the concerned Universities directly out of Development Grant.
- 2. The tenure of the Humanities & Social Sciences projects will also be 3 years instead of 2 years.
- 3. No extension in the tenure will be permitted.
- 4. The ceiling of grant in Sciences will be ₹ 20.00 Lakhs and in Humanities ₹ 15.00 Lakhs.
- 5. The honorarium for the retired teachers will be ₹ 18,000/- p.m. instead of ₹ 12,000/- p.m.
  - The Principal Investigator has to publish at least two research papers out of the project.
  - Subject experts committees are constituted by the Chairman, UGC for conducting screening of proposals/midterm/final interface meetings.

## 6.2 Research Award for Teachers

The Scheme of Research Award provides an opportunity to the permanent teachers of Universities, Colleges and Institutions to do full time independent research in their respective fields of specialization leaving teaching responsibilities. Selections are made for 100 slots in alternate years for all the disciplines of Science, Humanities, Social Sciences and Engineering & Technology taken together.

Now the Commission has modified this scheme and the age of an applicant should not be more than 45 years. SC/ST,OBC, women and physical handicapped candidates will be considered upto the age of 50 years. The awards are tenable for a period of two years only. The tenure is extendable in exceptional cases for one year subject to the recommendation of a subject expert. The Commission has also changed the research grant to the tune of  $\ref{thm}$  2.00 Lakh for humanities, languages and social sciences and  $\ref{thm}$  3.00 Lakh for Sciences and Engineering & Technology to meet his/her contingency expenditure.

The selection against the applications invited for 2012-14 is under process.

An expenditure of ₹ 7.35 Crore was incurred during the year 2012-13.

# 6.3 Emeritus Fellowships

The scheme of "Emeritus Fellowship" provides an opportunity to the retired teachers of universities, colleges and institutions who have shown outstanding research abilities during their service and intend to continue their research work in the line of their specialization.

The awardee (superannuated) can work under this scheme upto the age of 70 years for a period of two years (non extendable).

#### The Nature of Assistance Available Under the Scheme is as follows:

- The number of slots available under the Scheme are 100 for Science streams and 100 for Humanities, Social Sciences and Languages (total 200 Slots) at any one given time basis. The assistance available under the scheme is:
- 2. Honorarium of ₹ 20,000/-p.m. from UGC for two years (non-extendable)
- 3. Contingency grant (Non-lapsable) of ₹ 50,000/- p.a towards secretarial assistance, travel within the country connected with the research project, stationery, postage, consumables, books and journals and equipments. However books and journals and equipments etc. procured out of the contingency grant will be the property of the university/college/institute.
- 4. Foreign visit in connection with the approved research work of the awardee will be limited to once in a year with the prior approval/no-objection of the Institution/University where the project work is being undertaken alongwith that of UGC. This will be further subject to no financial liability on the part of UGC.

An expenditure of ₹ 3.13 Crores has been incurred during the year 2012-13.

# 6.4 Research Workshops/Seminars/Symposia & Conferences

#### Research Workshops/Symposia and Conferences in Colleges

Under the scheme financial assistance is provided to institutions for organizing Workshops/Seminars/Symposia and Conferences at National and International Level in various fields. Further, the Scheme intends to promote high standards in colleges by way of extending facilities to teachers and researchers by providing a forum for sharing their knowledge, experiences and research. All eligible colleges can apply under the scheme. An amount ranging from ₹70,000/- to ₹1,50,000/- is provided under the Scheme.

The details of proposals approved and the grants paid by UGC Regional Offices/Bureau to the colleges under the scheme of Research Workshops/Symposia and Conferences during the period 2012-13 are as given below:

(₹ in Lakhs)

S.N.	State/U.T.	No. of proposals received	No. of proposals approved	Grant paid during 2012-13 (fresh and ongoing)		Grant paid during 11 <sup>th</sup> plan period from200 <mark>7-20012</mark>	
		during 2012-13		Grant-in-aid General-31	Capital Asset-35	Grant-in-aid General-31	Capital Asset-35
1.	UGC-SWRO, Bangalore	933	681	314.89	0.00	1004.51	0.00
2.	UGC-CRO, Bhopal	231	218	270.13	0.00	854.22	0.00
3.	UGC-NERO, Guwahati	284	232	268.17	0.00	610.10	0.00
4.	UGC-WRO, Pune	844	628	690.01	0.00	1260.10	0.00
5.	UGC-SERO, Hyderabad	370	291	205.22	0.00	529.56	0.00
6.	UGC-ERO, Kolkata	722	643	448.90	0.00	1802.25	0.00
7.	NRCB	0	0	47.00	0.00	533.00	0.00
	Total	3384	2693	2244.32	0.00	6593.74	0.00

# 6.5 Junior Research Fellowship (JRF) & Research Associateship (RA) for Foreign Nationals

On the basis of evaluation of proposals by the Expert Committee constituted by the UGC, the commission selects 20 candidates for Junior Research Fellowships out of the applications received from the foreign nationals who want to pursue M.Phil./Ph.D. in Indian Universities in any of the disciplines of Science, Humanities and Social Sciences. The fellowships will be given for a period of 4 years (non-extendable). The pattern of fellowship is as under:

#### A. Junior Research Fellowship to Foreign Nationals

Fellowship	@ ₹12,000/-p.m. @ ₹14,000/-p.m	for initial period of two yearsfor remaining period
Contingency	<ul><li>@ ₹10,000/-p.a</li><li>@ ₹12,000/-p.a.</li><li>@ ₹25,000/-p.a.</li><li>@ ₹20,500/-p.a.</li></ul>	For Humanities and Social Sciencesfor Sciencesfor remaining period for Sciencesfor remaining period for Humanities and Social Sciences
Department	@ ₹3,000/-p.a.	Per JRF Assistance
Escort/Handicapped Allowance	@ ₹2,000/-p.m	Per JRF
HRA	As per rule of the concerned Institution	

The expenditure towards this fellowship is included in the scheme of JRF in Science, Humanities and Social Sciences.

#### B. Research Associateship for Foreign Nationals

On the basis of evaluation of proposals by the Expert Committee constituted by the UGC, the commission selects 7 (fixed fellowships) candidates for Research Associateship out of the applications received from the foreign nationals who want to pursue Post Doctoral Research in Indian Universities in any of the discipline of Science, Humanities and Social Sciences. The fellowships will be given for a period of 4 years (non-extendable).

Fellowship	@ ₹16,000/-p.m.	(Fixed) for 4 years
Contingency	@ ₹30,000/-p.a.	(Fixed) for 4 years
Departmental Assistance	@ 10% of Associateship to the host institution for providing infrastructural facilities	(Fixed) for 4 years
HRA	As per rule of the concerned institution	(Fixed) for 4 years

#### 6.6 JRF for Indian Nationals

### Junior Research Fellowship (JRF) in Science, Humanities and Social Sciences

To provide an opportunity to the scholars to undertake advanced studies and research leading to M.Phil/Ph.D. Degrees in Sciences, Humanities and Social Sciences including languages and Sciences. University Grants Commission provides JRF to the candidates who qualify National Eligibility Testing (NET) of the UGC and the UGC-CSIR. The total tenure of fellowship is for five years. The pattern of the fellowship is as under:

Fellowship	<ul><li>@ ₹16,000/-p.m. for initial two years</li><li>@ ₹18,000/-p.m. for remaining tenure</li></ul>	JRF (for 2 yrs.) SRF(for 3 yrs.)
Contingency A	<ul><li>@ ₹10,000/- p.a. for initial two years</li><li>@ ₹20,500/- p.a. for remaining tenure</li></ul>	Humanities & Social Sciences

Contingency B	<ul><li>@ ₹12,000/- p.a. for initial two years</li><li>@ ₹25,000/- p.a. for remaining tenure</li></ul>	Sciences
Deptt. Asstt	@ ₹3,000/- p.a. per student to the host Instt. for providing infrastructure	
Escorts/Reader Assistance		
HRA	As per rule of the university/institutions	

An expenditure of ₹190.02 crore has been incurred during the year 2012-13 under JRF in Sciences, Humanities and Social Sciences. In addition, under reimbursement of expenditure to Non University Institutions, an expenditure of ₹69.81 Crore has been incurred in the year 2012-13. There are 8800 slots per annum under JRF. At present 32000 (Apx.) scholars are pursuing M.Phil/Ph.D. under JRF.

# 6.7 Rajiv Gandhi National Fellowships for SC/ST

The Ministry of Social Justice & Empowerment and Ministry of Tribal Affairs have entrusted and funded the UGC for implementation of the scheme of Rajiv Gandhi National Fellowships for SC and ST candidates by providing 2667 slots per year i.e. 2000 for SC category and 667 for ST category. The number of slots for SC has been increased from 1333 to 2000 since 01 April, 2010.

The main objective is to minimize the social disparities in the field of Higher Education. The Central Government through UGC provides 2667 Research Fellowships for SC/ST candidates to undertake advanced studies and research leading to M.Phill / Ph.D. Degrees in Sciences, Humanities and Social Sciences including languages and Engineering & Technology. The tenure of the fellowship is for five years.

Fellowship in Sciences,	@ ₹ 16000/- p.m. for initial two years	RGNJRF (for 2 Years)
Humanities, Social Sciences	@ ₹ 18000/- p.m. for remaining tenure	RGNSRF (For 3 Years)
& Engineering/Technology		

The pattern of fellowship assistance is as under:

Contingency A	<ul><li>@ ₹ 10000/- p.a. for initial two years</li><li>@ ₹ 20500/- p.a. for remaining tenure</li></ul>	Humanities and Social Sciences
Contingency B	<ul><li> ₹ 12000/- p.a. for initial two years</li><li> ₹ 25000/- p.a. for remaining tenure</li></ul>	Sciences, Engg. & Technology
Departmental Assistance	@ ₹ 3000/-p.a. per student to the host institution for providing infrastructure	For all disciplines
Escorts/Reader assistance	@ ₹ 2000/- p.m. in cases of physically handicapped & blind candidates	For all disciplines
HRA	As par rules of the university/ institutions.	For all disciplines

An expenditure of ₹ 57,12,07,643/- (for SC candidates) and ₹ 18,03,76,141/- (for ST candidates) respectively was incurred during the year 2012-13 under the plan scheme

# 6.8 Post-Doctoral Fellowships for SC/ST

The objective of the fellowship scheme is to provide fellowships to SC/ST candidates, who have obtained a doctorate degree and have published research work to their credit, for doing advanced research in their chosen areas. For this purpose, the UGC has been providing 100 slots every year for them.

The pattern of fellowship is as under:

S.N.	Item	Pre-revised Rate of Fellowship		Revised Rate of Fellowship	
		Rate of Fellowship	Tenure of Fellowship	Rate of Fellowship	Tenure of Fellowship
1.	Fellowship	@ ₹ 16,000/- p.m.	Two Years	@ ₹ 25,000/- p.m. for first two years & ₹ 30,000/- third year onwards.	5 Years
2.	Contingency	@ ₹ 30,000/- p.a.	Two Years	@ ₹ <b>50,000</b> /- p.a. for five years	5 Years
3.	Departmental Assistance	10% of the Post Doctoral Fellowship to the host institution	Two Years	_	5 Years
4.	Escorts/Reader Assistance	<pre>@ ₹ 2,000/- p.m. (fixed) in cases of physically disabled &amp;   blind candidate</pre>	Two Years	<pre>@ ₹ 2,000/- p.m. (fixed) in cases of physically disabled &amp;   blind candidate</pre>	5 Years
5.	HRA	As per University Rules.	Two Years	As per University Rules.	5 Years

An expenditure of ₹ 1,47,10,766 was incurred during the reporting year 2012-13.

# 6.9 Post-Graduate Scholarships for SC/ST Students in Professional courses

Keeping in view the social background of the candidates from deprived sections of the society, the scheme has been initiated to provide them an opportunity to undertake post-graduate level studies in professional courses. The tenure of the scholarship is for two/three years depending upon the duration of Degree course. The number of slots make available to them is 1000 every year.

M.Tech. students	@ ₹ 5,000/- p.m.
Contingency	@ ₹ 15,000/- p.a.
Other courses	@ ₹ 3,000/- p.m.
Contingency	@ ₹ I0,000/- p.a.

An expenditure of ₹ 5,72,06,602/- was incurred during the year 2011-12 under the plan scheme

### 6.10 Research Scientists (Pre-Revised)

The Scheme of Research Scientist was initiated in 1983 to attract meritorious Scientists to promote high quality research in Science, Engineering & Technology, Humanities and Social Sciences at three levels:

- 1. Lecturer Research Scientists 'A'
- 2. Reader Research Scientist 'B'
- Professor Research Scientist 'C'

At present 69 Research Scientists are beneficiaries under the scheme. An expenditure of ₹ 5.39 crore has been incurred during the year 2012-13 on their salary and contingency.

# 6.11 Post Doctoral Fellowship for Women

The scheme of Post Doctoral Fellowship for Women is for the unemployed women, holding Ph.D. degrees who intend to pursue Post doctoral research in Humanities, Social Sciences including languages and Sciences on part time basis.

The Associateship amount is as under:

Fellowship	<ul> <li>@ ₹ 18,000/-p.m. After 2 years @ ₹ 20,000/- p.m.</li> <li>* Revised as decided by the Commission vide Item No.4.09 in its meeting held on 4<sup>th</sup> August, 2009 as below:</li> <li>@ ₹ 25,000/- p.m.</li> <li>@ ₹ 30,000/- p.m. after two years</li> </ul>
Contingency	@ ₹ 50,000/-p.a. for five years
Departmental Assistance	10% of Post Doctoral Fellowship to the host institution
Escorts/Reader assistance	@ ₹ 2000/- p.m. (fixed) in cases of physically disabled & blind candidates

Applications received against the advertisement during the years 2011-12 have been shortlisted by the Screening Committee and interface meeting has been done and file is under process for further action.

The scheme has 100 slots per annum.

An expenditure of ₹ 5.39 crore has been incurred during the year 2012-13.

### 6.12 P.G. Scholarship for M.E / M.Tech. / M.Pharma

University Grants Commission is implementing the scheme of PG scholarship for GATE/GPAT Qualified M.E./M.Tech/M.Pharm courses and integrated dual degree programme. The objective of the scheme is to help and attract young talented graduate students to pursue technical education at Post Graduate level in Higher Education Institutions

Since the initiation of the scheme universities running technical programmes submit claim for financial assistance in the form of PG scholarship for about 1200 every year.

#### Nature of financial assistance:

Fellowship @ ₹ 8000 Per Month
Contingency @ ₹ 5000 Per Annual.

The UGC has discontinued the scheme of PG scholarship for GATE/GPAT Qualified M.E/M.Tech/M.Pharm since 2013. In the 493<sup>rd</sup> meeting of the Commission held on 10<sup>th</sup> MAY, 2013 the All India Council of Technical Education (AICTE) New Delhi will implement such scheme since 2013.

An expenditure of ₹ 11,23,58,876 incurred during the reporting year 2012-13

# 6.13 Indira Gandhi Post-Graduate Scholarships Scheme for Single Girl Child

The Govt. of India has taken various steps to uplift the status of women by implementing various schemes/ programmes including free education for girls, declaration of elementary education as a basic human right of every child. The Indira Gandhi Post-graduate Scholarship for Single Girl Child Scheme is one of such schemes, with an aim to compensate direct cost of girl education at all levels especially for such girls who happened to be only girl child in the families.

The objectives of the scheme are to support Post-graduate education of single girl child in non-professional courses and to recognize the value of observance of small family norms.

The scheme was started with the postgraduate academic session 2005-07. Only single girl child of her parents and who has taken admission in regular, full time first year Masters degree course (Non-professional course) in any recognized university or a postgraduate college is eligible for the scholarship. The scholarship is available for the full duration of the course. Girl students up, to the age of 30 years at the time of admission in PG courses are eligible. All eligible girl children will get the scholarship. There is no cap restriction on the number of scholarships.

It is expected from the institutions where students had taken admission in the first year PG course, no tuition fees will be charged by the institute from the girl students to pursue PG degree course in Universities/Colleges/Institutions covered under sections 2(f) and 12(B) of UGC Act.

The value of scholarship is  $\ref{2,000}$ - p.m. for a period of two years only (10 months in the year) i.e. full duration of the course.

The number of girl students who are benefited PG academic session-wise had been as under:

2005-07	1360
2006-08	1067
2007-09	1200
2008-10	1200
2009-11	1538
2010-12	2299
2011-13	1803

State/UT-wise awardees under the scheme of Post-Graduate Scholarship for Single Girl Child

S.N.	State / U.T.	Post-graduate academic session
		2011-13
1	Andhra Pradesh	142
2	Arunachal Pradesh	0
3	Assam	31
4	Bihar	2
5	Chhattisgarh	1
6	Delhi	45
7	Goa	4
8	Gujarat	10
9	Haryana	7
10	Himachal Pradesh	1
11	Jammu & Kashmir	0
12	Jharkhand	8
13	Karnataka	76
14	Kerala	491
15	Madhya Pradesh	4
16	Maharashtra	59
17	Manipur	5
18	Meghalaya	9
19	Mizoram	0
20	Nagaland	0

S.N.	State / U.T.	Post-graduate academic session
		2011-13
21	Orissa	11
22	Punjab	17
23	Rajasthan	5
24	Sikkim	0
25	Tamil Nadu	291
26	Tripura	10
27	Uttarakhand	6
28	Uttar Pradesh	22
29	West Bengal	502
30	Andman & Nicobar Island	0
31	Chandigarh	22
32	Dadar & Nagar Haveli	0
33	Daman & Diu	0
34	Lakshadweep	0
35	Pondicherry	22
	Total:	1803

An expenditure of ₹ 2,66,80,763/- incurred during the reporting year 2012-13.

# 6.14 Post-graduate Merit Scholarships for University Rank Holders at Undergraduate level

For India to emerge as a powerful nation there is an urgent need to attract young and talented boys and girls in the fold of Post-Graduate education by way of providing them good incentives in the form of scholarships. The UGC, therefore, initiated and implemented a Post-graduate Merit Scholarship for University rank holders at Under-graduate level.

The scholarship may be tenable for a period of two years to enable the rank holders of each university at Under-graduate level to pursue their Master's degree. All universities/degree awarding institutions would be required to issue rank certificates to the toppers of the university (not at college level) both in General and Honors courses namely B.A., B.Sc., and B.Com. The awardees can pursue their Postgraduate programme in any area of specialization in any institution of higher learning in the country.

The objectives of the scheme are:

To promote and nurture talent

- To reward meritorious students with outstanding performance at Under-graduate level for pursuing Post-graduate studies.
- To promote to study in basic subjects both general as well as honors at Under-graduate level.
- To build up academic excellence at Post-graduate level across the colleges and universities in the country

#### **Eligibility:**

The first and second rank holders at Under-graduate level and admitted in any Post-graduate course are eligible for this scholarship. The scholarship awardees will have to submit the proof of their merit position at Under-graduate level as well as their admission in Postgraduate courses. The scholarship would, however, be subjected to securing a minimum of 60% marks at Under-graduate level.

The scheme is applicable to such students who have taken admission in regular, full-time Master's degree course in any recognized State/Deemed University and Autonomous or PG college. The scholarship is available to the student for PG degree only. Age limit for the student is 30 years at the time of admission in PG course. Distance mode of education is not considered for consideration to the scholarship.

The total number of scholarships in the first academic year would be 3000. The duration of the scholarship will be two years only. The tenure of the scholarship will not be extendable beyond two years under any circumstances.

The rank holders would be considered only from those affiliating universities wherein at least 100 students/ and in Deemed Universities/Autonomous/non-affiliated colleges at least 25 students have appeared in the examination at the UG level.

Each awardee, under this scheme, will be provided a scholarship amount of ₹ 2000/- per month for a period of two years (i.e. 10 months in a year).

The UG courses from the following streams have been identified for the award of scholarships:

Statement showing State-wise/Year-wise number of selected candidates so far under the scheme of Post-Graduate Scholarship for University Rank Holders

State/UT-wise awardees under the scheme of Post-Graduate Scholarship for University Rank Holders

S.N.	State/U.T.	Post-graduate academic session				
		2011-13				
1	Andhra Pradesh	10				
2	Arunachal Pradesh	0				
3	Assam	37				
4	Bihar	5				
5	Chhattisgarh	0				

S.N.	State/U.T.	Post-graduate academic session
		2011-13
6	Delhi	14
7	Goa	0
8	Gujarat	12
9	Haryana	1
10	Himachal Pradesh	0
11	Jammu & Kashmir	1
12	Jharkhand	1
13	Karnataka	14
14	Kerala	112
15	Madhya Pradesh	4
16	Maharashtra	9
17	Manipur	2
18	Meghalaya	6
19	Mizoram	0
20	Nagaland	0
21	Orissa	30
22	Punjab	3
23	Rajasthan	4
24	Sikkim	0
25	Tamil Nadu	50
26	Tripura	5
27	Uttarakhand	2
28	Uttar Pradesh	20
29	West Bengal	29
30	Andman & Nicobar Island	0
31	Chandigarh	1
32	Dadar & Nagar Haveli	0
33	Daman & Diu	0
34	Lakshadweep	0
35	Pondicherry	3
	Total:	375

# 6.15 Maulana Azad National Fellowships for Minority Students

The UGC has been entrusted to implement the scheme of Maulana Azad National Fellowship for Minority students by the Ministry of Minority Affairs (MOMA) from theyear 2009-10.

The objective of the scheme is to provide integrated five year fellowships in the form of financial assistance to students from minority communities, as notified by the Central Government, to pursue higher studies such as M.Phil and Ph.D. The scheme will cover all Universities/Institutions recognized by the University Grants Commission under section 2(f) & section 3 of the UGC Act. The fellowship holders under this scheme will be known as MOMA scholars. The number of slots available under the fellowship scheme is 756 every year.

The fellowships are integrated five year fellowships for Ph.D. programme with M.Phil or otherwise as entry points as per the UGC rules. The duration of fellowship is as under:

Name of the course	Maximum duration	Admissibility of JRF and SRF		
		JRF	SRF	
PhD.	5 years	2 Years	3 Years	
M.Phil + Ph.D	2+3 years	2 Years	3 Years	

The rate of fellowship for JRF and SRF will be at par with the UGC Fellowship as amended from time to time. Presently, these rates are as follows:

Fellowship	<pre>@ ₹ 16,000/- for initial two years (JRF)</pre> @ ₹ 18,000/- for remaining tenure (SRF)
Contingency for Humanities, Social Sciences & Commerce	<ul><li>@ ₹ 10,000/- p.a. for initial two years</li><li>@ ₹ 20,500/- p.a. for remaining three years.</li></ul>
Contingency for Science	@ ₹ 12,000/- p.a. for initial two years @ ₹ 25,000/- p.a. for remaining three years.
Departmental Assistance	@ ₹ 3000/-p.a. per student to the host institution for providing infrastructure
Escorts/Reader Assistance	@ ₹ 2,000/- p.m. in case of physically and visually challenged candidates
HRA	As par rules of the university/ institutions.

Statement showing State-wise and Community-wise number of selected candidates so far under the scheme of Maulana Azad National Fellowship for Minority Students

Domicile State	Allocation of slots- As per Govt. of India				number of selected candidates of the year 2012-13							
	Muslim	Christian	Sikh	Buddhist	Parsi	Total	Muslim	Christen	Sikh	Buddhist	Parsi	Total
Andhra Pradesh	25	6	0	0	0	31	26	8	0	0	0	34
Arunachal Pradesh	Χ	Χ	Χ	Χ	Χ	4	0	1	0	1	0	2
Assam	30	3	0	0	0	33	30	5	0	0	0	35
Bihar	50	0	0	0	0	50	55	0	0	0	0	55
Chhatisgarh	3	3	0	0	0	6	3	1	0	0	0	4
Goa	Χ	Χ	Χ	Χ	Χ	4	1	1	0	0	0	2
Gujarat	17	3	0	0	1	21	17	3	0	0	0	20
Haryana	0	0	12	0	0	12	0	0	12	0	0	12
Himachal Pradesh	Χ	Χ	Χ	Χ	Χ	4	1	0	0	1	0	2
Jammu & Kashmir	27	0	0	0	0	27	30	0	0	0	0	30
Jharkhand	15	6	0	0	0	21	17	6	0	0	0	23
Karnataka	25	3	0	3	0	31	26	3	0	3	0	32
Kerala	28	22	0	0	0	50	29	23	0	0	0	52
Madhya Pradesh	15	0	0	0	0	15	15	0	0	0	0	15
Maharashtra	38	6	0	22	1	67	42	4	0	23	0	69
Manipur	Χ	Χ	Χ	Χ	Χ	4	1	2	0	0	0	3
Meghalaya	Χ	6	0	0	0	6	0	6	0	0	0	6
Mizoram	Χ	X	Χ	Χ	Χ	4	0	1	0	0	0	1
Nagaland	0	6	0	0	0	6	0	7	0	0	0	7
Orissa	3	3	0	0	0	6	3	3	0	0	0	6
Punjab	3	0	56	0	0	59	3	0	56	0	0	59
Rajasthan	18	0	3	0	0	21	20	0	3	0	0	23
Sikkim	Χ	Χ	Χ	Χ	Χ	4	0	1	0	1	0	2
Tamil Nadu	14	14	0	0	0	28	17	16	0	0	0	33
Tripura	Χ	X	Χ	Χ	Χ	4	0	2	0	0	0	2
Uttar Pradesh	114	0	3	3	0	120	121	0	3	3	0	127
Uttrakhand	Χ	Χ	Χ	Χ	Χ	4	1	1	0	0	0	2
West Bengal	75	3	0	3	0	81	77	3	0	0	0	80
Andaman & Nicobar	Χ	Χ	Χ	Χ	Χ	4	0	0	0	3	0	3
Chandigarh	Χ	Χ	Χ	Χ	Χ	4	0	0	0	0	0	0
Dadra & Nagar Haveli	Χ	Χ	Χ	Χ	Χ	4	0	0	0	1	0	1
Daman & Diu	Χ	X	Χ	Χ	Х	4	0	0	0	0	0	0

Domicile State		Allocation of slots- As per Govt. of India					number of selected candidates of the year 2012-13					
	Muslim	Christian	Sikh	Buddhist	Parsi	Total	Muslim	Christen	Sikh	Buddhist	Parsi	Total
Delhi	6	3	0	0	0	9	8	3	0	0	0	11
Lakshadweep	Χ	Χ	Χ	Χ	Χ	4	0	0	0	0	0	0
Puducherry	Χ	Χ	Χ	Χ	Χ	4	1	0	0	0	0	1
Grand Total	544	100	74	36	2	756	544	100	74	36	0	754

X = There will be no community-wise distribution in States/Uts with four fellowship. All application will be pooled together and decided.

# 6.16 Status of implementation of the recommendations of the Empowered Committee for Basic Scientific Research in Indian Universities

To promote excellence in research, development grant for strengthening infrastructure in terms of power supply, water supply, safety equipments, working tables in labs and other infrastructure required for the component research at PG level in science, Bio-Sciences, Agricultural Sciences and Engineering Sciences has been provided college and university departments.

The details of grant released to SAP departments, Autonomous Colleges, College with Potential for Excellence Non-SAP departments, NAAC Accredited Colleges are as follows:

S.N.	Name of the Schemes	Pro	ojected Outcom	Physical Output	No. of Colleges/ Departments	
1.	Infrastructure development under SAP (CAS/DSA/DRS)	<ul><li>IInd &amp; IIIrd</li><li>For DSA/CAS</li><li>Ist Instalm</li></ul>	nent : ₹20.00 la d Instalment : ₹ nent : ₹20.00 la d Instalment : ₹	For DRS ₹13.40 crores	For DRS 65 depts. crores	
2.	Non-SAP Departments	NON-SAP (Or	n Ph.D. Produce	ed)	For Non-SAP ₹ 0.50	For Non-SAP 5 depts.
		No. of Faculty Members	Ph.D's Produced in last 5 years	Infrastructural grant recommended (amt. in ₹)	crores	
		5 & above	10 & above	10 lacs		
		10 & above	20 & above	15 lacs		
		15 & above	25 & above	25 lacs		

S.N.	Name of the Schemes	Projected Outcomes	Physical Output	No. of Colleges/ Departments
		On the basis of the submission of the utilisation certificate the same quantum of grant has been sanctioned as IInd Instalment.		
3.	College with Potential for Excellence	For CPE  Ist Instalment: ₹ 5.00 lakhs for Science Department  Ilnd & Illrd Instalment: ₹ 6.00 lakhs for Science Department	₹14.42 Crores	36 colleges
4.	Autonomous Colleges	For Autonomous Colleges  Ist Instalment: ₹10.00 lakhs  Ilnd & Illrd Instalment: ₹ 20.00 lakhs	₹1.50 Crores	8 colleges
5.	NAAC Colleges	An one time infrastructure strengthening of labs grant @ ₹10 lakhs has been released to NAAC accredited PG colleges at the level of minimum B++ according to old methodology and B according to new methodology.  One Time Grant: ₹10.00 lacs		
		30.22	118	

#### **Infrastructure Grant**

#### (₹ In Crores)

S.N.	Name of the schemes	2012-2013
1.	DRS	13.40
2.	Non-SAP	0.50
3.	CPE	14.42
4.	Autonomous Colleges	1.50
5.	NAAC Colleges	0.50
	TOTAL	30.32

# **6.17 Networking Research Centres : Summer-Winter School**

The networking resource centers are established with the following objectives:

- 1. Research, training and skills development of the faculty and research scholars through periodic discussion, workshop and summer / winter schools.
- Capacity building by adopting faculty and departments for augmenting their research skills and to mentor them.
- 3. Hosting and facilitating researcher from other institutes / universities to carryout keys experiments.
- 4. Augmentation of information resource facility of the department to provide quality research information to other institutes / researchers.
- 5. To enhance and build state of the art in-house research infrastructure and other research facilities in the department.

As many as 4 departments approved under SAP have been selected for the establishment of Networking Research Centres under BSR Programme. During the XII plan i.e. 2012-2013 so far ₹4.00 crores had been released to Four Departments.

S.N.	Name of the schemes	2012-2013
1.	Networking Resources Centre	₹ 4.00 Crores

# 6.18 Single Girl Child Fellowship Scheme

To do gender justice, a fellowship for single girl child is being offered for taking up research in department which have been covered under BSR programme. These fellowships are treated as supernumerary fellowships in addition to the existing fellowships that are available under Other BSR programmes. **Till date 09 candidates are in position.** A sum of ₹0.27 lakhs has been released so far.

(₹ in lakhs)

S.N.	Name of the schemes	2006-07	2007-08	2008-09	2009-10	2010-11	2011-12	2012-13
1.	Single Girl Child	-	-		-	0.09	-	0.018

# 6.19 Dr. D.S. Kothari Post-Doctoral Fellowship

#### Introduction

Post-doctoral research is an important enabling step in grooming young researchers for launching an academic/ research career. This is a **transition** phase from a largely supervisor directed student at doctoral level to an independent researcher for leadership position, particularly in academia. A post-doctoral stint also provides an opportunity to acquire new skills, broaden one's horizon and offers a platform for transiting into cross-disciplinary areas.

#### **Eligibility**

Candidates who have either received a Ph. D degree or submitted their Ph. D thesis are eligible to apply. When selected, those holding the Ph. D degree will be directly awarded the named PDF Those who have submitted their Ph. D thesis may be awarded a `bridging fellowship' (with marginally reduced stipend) until they are formally awarded the Ph. D degree.

#### **Financial Assistance**

	Regular Fellowship	Bridging Fellowship
1 <sup>st</sup> year grant	₹ 28,000/-pm	₹22,000/-pm
2 <sup>nd</sup> year grant	₹ 29,000/-pm	
3 <sup>rd</sup> year grant	₹ 30,000/-pm	
Contingency	₹1,00,000/-p.a (w.e.f.01.04.2012)	
HRA	Admissible HRA to each selected PDF	

 Till date 962 candidates have been awarded and 452 PDFs are in position. A sum of ₹16.74 crores has been released to far during the year 2012-2013.

S.N.	Name of the schemes	2012-13	
1.	PDF	₹ 16.74 Crores	

# 6.20 Research Fellowship in Science for Meritorious Students

#### Introduction

The Research Fellowship in Sciences for meritorious students BSR scheme of the UGC is open to candidates who are selected for registering to the Ph.D. programme of the university through a procedure outlined already in the UGC notification by a regular admission procedure. The registration for Ph.D. may follow after the admissions.

#### **Objectives**

The objective of the BSR scheme is to provide opportunities to meritorious candidates to undertake advanced studies and research leading to Ph.D. degrees in sciences.

#### **Eligibility**

The candidates who are selected for registering to the Ph.D. programme of the university through a procedure outlined already in the UGC notification by a regular admission procedure in Universities with Potential for Excellence/Centres with Potential for Excellence / Centres of Advance Studies and Department of Special Assistance identified by UGC.. The registration for Ph.D. may follow after the admissions.

#### **Financial Assistance**

For Non-Gate Qualified Candidates	
Fellowship Amount	@ ₹14,000/- p.m. for the first two years and
	@ ₹16,000/- p.m. for the next three years (w.e.f.01.04.2010)

Contingency	@ ₹12,000/- p.a. for the first two years and @ ₹25,000/-p.a. for the next three years (w.e.f.01.04.2010)			
HRA	HRA as per university rules for all Instalments			
For Gate Qualified Candidates				
Fellowship Amount	@ ₹16,000/- p.m. for the first two years and @ ₹18,000/- p.m. for the next three years (w.e.f.01.04.2010)			
Contingency				
HRA	HRA as per university rules for all Instalments			

Till date 6754 fellowships have been allocated to SAP/Non-SAP departments and 4694 JRFs are in position. A sum of ₹54.87 crores has been released to far during the year 2012-2013.

S.N.	Name of the schemes	2012-13	
1.	RFSMS/ BSR Fellowship	₹ 54.87 Crores	

# 6.21 Operation Faculty Recharge: Initiative for Augmenting the Research and Teaching Resources of Universities

Operation Faculty Recharge have been being launched, under which 1000 faculty positions are being created and be filled at national level through global advertisement. A Cell has been created in JNU for implementation of this scheme. The Web Portal of Faculty Recharge Programme has been launched on 09<sup>th</sup> June, 2011 by Hon'ble Minister of Human Resource Development. The selection process for Faculty Members is in process. **No grant released during the year 2012-2013.** 

# 6.22 UGC-BSR Faculty Fellowship Scheme

With a view to providing an opportunity for continuance of research contributions in Basic Science Research by talented Science and Technology teachers who are nearing superannuation in State Universities, the UGC has started in the reporting year a new scheme called, "UGC-BSR Faculty Fellowship". The main objective of the scheme is to facilitate talented teachers in Science & Technology who are at the verge of superannuation to continue their productive research for an additional period of three years after superannuation and to play a research mentorship role for young researchers and Ph.D. students.

#### **Eligibility Criteria**

- Teachers at the level of Associate Professors / Professors in the Science and Technology departments of the universities.
- Should have at least 15 research publications in reputed journals and have guided at least 15
  Ph.Ds in Basic Sciences or 10 in Engineering and Technology in their career out of which 5
  should be in the last 10 years.

- Evidence of having handled / sponsored research projects as Principal Investigator , funded by National / International agencies in the last 10 years.
- This scheme is applicable to the teachers one or two years prior to his / her age of superannuation stipulated by the concerned university.
- The application shall not hold any administrative responsibility during tenure of the fellowship which would be from the date of superannuation.
- The Department / school / university shall have to provide an undertaking in the application that the applicant would be provided (i) with the required laboratory infrastructure and administrative assistance for undertaking the fellowship work and (ii) with permission to take a minimum of TWO stipendiary candidates for Ph.D under the applicant , if selected for the UGC-BSR Faculty Fellowship.

#### **Financial Assistance**

- The fellowship carried an amount of ₹30,000/- p.m. which is exclusive of the pension and / or other retirement benefits.
- A contingency grant of ₹3.00 lakhs p.a. out of which a sum ₹50,000/- may be utilized by the research scholars.
- The awardee is to execute an undertaking to UGC along with the University for joining the fellowship and to abide by the norms and guidelines of the UGC pertaining to this fellowship from time to time and send the bi-annual progress reports.

An amount of ₹1.79 crores was released to 31 Professors who are pursuing their research in various Indian Universities / Institutions.

S.N.	Name of the schemes	2012-13
1.	UGC - BSR Faculty Fellowship	₹ 1.79 Crores

# 6.23 One Time Grant to Teachers under BSR Programme

The purpose of providing one time grant to teachers is to pursue their research in their specialized areas. The minimum eligibility criteria is as given below:

- At least two years service should be there before the date of superannuation.
- A minimum of 15 Ph.Ds produced during the servi
- ce period on the date of application and at least Ph.Ds during the last five years
- Should have successfully completed at least five sponsored research projects funded by the National / International funding agencies and / or industries with details of quantum of funds received.
- Details of research projects and Ph.D candidates currently handling.

 A one page justifications for requesting "One Time Grant" from UGC with specific plan for utilizing the grant.

Under this One – Time Grant "Scheme, ₹7.00 lakh is provided for a teacher to do research. The grant could be utilized for minor equipment, chemicals m contingency and field work.

An amount of ₹2.59 crores was released to 37 teachers who are pursuing their research in various Indian Universities / Institutions.

S.N.	Name of the schemes	2012-13	
1.	One Time Grant	₹ 2.59 Crores	

# 6.24 Start up Grant for Newly Recruited Faculty

Under this scheme, all teachers who are newly appointed at the level of Assistant Professor with Ph.D. degree with minimum two research publications in approved/cited journals. The Assistant Professor should apply within a period of six months from the date of joining the post in the Department/University against permanent post in the faculties of Basic Science, Engineering and Technology following the specified procedure of university will be eligible to receive financial support. 177 Newly appointed faculty members are benefited

S.N.	Name of the schemes	2012-13	
1.	Start up grant	₹ 10.62 crores	



# **Gender and Social Equity**

# 7.1 Development of Women's Studies in Indian Universities and Colleges

#### Historical Backdrop of the programme/scheme

The thrust was to develop field action projects for action, research, evaluation and enhancement of knowledge and partnership across boundaries of caste/class/religion, community and occupations. To meet these ends, the new focus emphasized mentoring, partnership and clustering as well as orientation and training workshops. The thrust was also to involve many more people and many more organization in the network as well as to ensure to maintain the focus and the quality of this newly emerging discipline.

#### Objective(s) and salient features

The University Grants Commission has promoted, strengthened and given direction to the Women's Studies Programme in the country since the VII Plan period. Women's Studies Centers have been established in the University System in VIII, IX, X, XI and XII Plan periods. They have contributed significantly to the expansion of Women's Studies teaching, research and field action in Women's Studies.

#### Coverage of target group including number of beneficiaries

At present, there are total 159 Women's Studies Centers in various Universities and Colleges i.e. 82 in Universities and 77 in Colleges.

### **Eligibility**

All Government aided Institutes recognized by the UGC under Section 2(f) and 12(B) of UGC Act, 1956 are eligible to get UGC financial assistance under the scheme of Women's Studies.

### Ceiling of UGC grant

As per XI Plan guidelines each centre in a University is eligible to get financial assistance of ₹ 5.00 lakh p.a. (Phase-II), ₹ 8.00 lakh p.a. (Phase-III), ₹ 12.00 lakh p.a. (Phase-III) and ₹20.00 lakh p.a. (Advanced Centre) whereas each Centre in a College is eligible to get financial assistance of ₹ 3.00 lakh p.a. (Phase-II), ₹ 5.00 lakh p.a. (Phase-III) and ₹ 8.00 p.a. (Phase-IIII).

On the request of the Standing Committee on the scheme of Women's Studies, financial assistance for Women's Studies Centers in Universities has been revised during 2011-12 (w.e.f. 01-09-2012) which is as under:

	Recurring	Non-Recurring
Phase-I	₹ 30,20,740/-	₹5,00,000/-
Phase-II	₹ 43,90,740/-	₹5,00,000/-
Phase-II	₹ 64,38,880/-	₹5,00,000/-
Advanced Centre	₹72,66,000/-	₹10,00,000/-

#### **Tenure**

The Scheme is continued on Plan to Plan period basis.

#### 12th Plan target, future plan of action indicating development strategies to be followed

Approximately 80 Proposals for opening the Women's Studies Centers are lying pending with the Commission. As and when, the Standing Committee meeting are held, the proposals would be placed before the Committee for consideration. The UGC will provide financial assistance to the existing centers and also new approved Centers, if any, during XII Plan (2013-14 to 2016-17).

# 7.2 Special Scheme for Construction of Women Hostel

With a view to provide hostels and other infrastructural facilities in the colleges to achieve the goal of enhancing the enrolment of women, the Commission had introduced a special scheme for the Construction of Women's Hostel during the year 1995-96. The Colleges which come within the purview of the UGC and are fit to receive central assistance under Section 12(B) of the UGC Act, are eligible to receive financial assistance under this scheme. The financial assistance from the UGC under the scheme is on 100% basis subject to the ceiling given below:

	Women Enrolment	Amount (₹ in lakhs) in respect of Non-Metropolitan cities	Amount (₹ In Lakhs) in respect of Metropolitan cities
(a)	Upto 250	40	80.00
(b)	251-500	60	100.00
(c)	more than 500	80	120.00

Expenditure over and above the UGC allocation/ceiling is to be met by the institutions from their own resources, for which clear indication and assurance is to be provided by the concerned institution. UGC does not provide any escalation cost over and above the allocation/ceiling under XI Plan guidelines.

The position of grants paid under the scheme of Construction of Women's Hostel by the Regional Offices/Bureau during 2012-13 is as given below:

S.N.	State/U.T.	Colleges assisted during 2012-13 (fresh and ongoing)	Grant paid from 1.4.2012 to 31.3.2013 (fresh and ongoing)		Grant paid during 11 <sup>th</sup> plan period from 2007-20012	
			Grant-in-aid	Capital	Grant-in-aid	Capital
			General-31	Asset-35	General -31	Asset-35
1.	UGC-SWRO, Bangalore	166	0.00	3173.09	0.00	12633.08
2.	UGC-CRO, Bhopal	58	0.00	1168.67	0.00	8802.85
3.	UGC-NERO, Guwahati	206	0.00	4138.52	0.00	10218.51
4.	UGC-WRO, Pune	231	0.00	3604.11	0.00	8578.79
5.	UGC-SERO, Hyderabad	104	0.00	1910.67	0.00	13136.35
6.	UGC-ERO, Kolkata	165	0.00	3554.34	0.00	16703.75
7.	NRCB	80	0.00	2279.00	0.00	7524.00
	Total	1010	0.00	18498.4	0.00	77597.33

# 7.3 Capacity Building of Women Managers in Higher Education

Women academicians all over the world, particularly in management, are heavily under-represented in the University system, and male culture still prevails. As women climb up the ladder, their proportion decreases considerably even though a large pool of women is 'waiting in the wings to go up' because of the increasing number of women academicians being recruited in the last few decades. It is, therefore, essential to build a critical mass of trained women, competent to hold senior administrative positions, shoulder to shoulder with men, to help the process of removing this gender barrier.

The overall goal is to facilitate the constituencies of women faculty, administrators and staff within the higher education system to increase the participation of women in higher education management for better gender balance, to sensitize the higher education system through policies and procedures which recognize women equity and diversity and to involve the women capable of becoming administrators for the qualitative development of higher education.

35 Sensitization/ Awareness/Motivation (SAM), 3 Training of Trainers (TOT) and 9 Management Skills Enhancement Module (MSEM) workshops have been organized during 2012-13 under this scheme.

The Govt. aided Institutions covered under Section 2(f) & 12B of UGC act, 1956 are eligible to get UGC financial assistance.

Due to increase cost of boarding & lodging, budget for each workshop has been increased w. e. f. 2009-10. Workshop for Refresher Course and Impact Studies were also approved by the University Grants Commission.

The revised pattern of funding is as under:

Type of workshop	Metro City (₹)	Non-Metro City (₹)
Sensitization Awareness Motivation (SAM) Residential workshop	5,65,475/-	5,32,675/-
Sensitization Awareness Motivation (SAM) Non-Residential workshop	2,26,600/-	2,23,300/-
Training of Trainers (TOT) Workshop	8,85,720/-	8,32,810/-
Management Skills Enhancement Module (MSEM) workshop	9,16,575/-	8,76,975/-
Refresher Workshop	7,54,893/-	

Grant paid 12<sup>th</sup> Plan 2012-17 (2012-13 ₹ 3.83 Cr.)

# 7.4 Establishment of Special SC/ST Cells in Universities

#### **Background**

To safeguard the interest of Scheduled Castes and Scheduled Tribes the most deprived groups of the Indian Society, the constitution provides reservation in various services under Central and State Governments. The main objective is not to just provide jobs to increase their representation in services but to improve their Social & Educational Status so that they can have their rightful place in the main-stream of the society. As per the constitutional provisions, the reservation for Scheduled Castes is 15% and 7.5% for Scheduled Tribes at the national level and the reservation in states is provided depending on their population in the concerned state.

The Commission introduced the scheme of Establishment of SC/ST Cells in Universities in the year 1983

#### **Objectives**

- To ensure effective implementation and monitoring of the reservation policy for SC/STs and programs of the Govt. of India and UGC in Universities and Colleges.
- To collect data regarding implementation of policies in respect of admissions, appointments to teaching and non-teaching positions etc. and
- To take such follow-up measures, which can help in achieving the target laid-down for the purpose.
- To implement, monitor and evaluate continuously the reservation policy in universities and colleges and plan measures for ensuring effective implementation of the policy and programme of the Government of India.

#### **Functions of the Special Cells**

- To circulate Government of India-and Commission's decisions and to collect regularly, on an annual basis, information regarding course-wise admissions to candidates belonging to the Scheduled Castes and Scheduled Tribes in the Universities and Colleges for different courses, in forms prescribed by a stipulated date and to take follow up action, where required.
- To circulate Government of India orders and Commission's decisions and to collect information in respect of appointment, training of these communities to teaching and non-teaching posts in the Universities and Colleges, in suitable forms by a stipulated date and take follow up action, where required.
- To collect reports and information regarding the Government of India orders on the various aspects of education, training and employment of Scheduled Castes and Scheduled Tribes candidates, for evolving new policies or modifying existing policy by the Commission.
- To analyze the information collected above and prepare reports and digests for onward transmission to the Ministry of Human Resource Development/University Grants Commission and such other authorities as may be required.
- To deal with representations received from Scheduled Castes and Schedule Tribes candidates regarding their admission, recruitment, promotion and other similar matters in Universities/ Colleges.
- To monitor the working of the remedial coaching, scheme, if approved in the affiliated colleges and university.
- To function as a Grievances Redressal Cell for the Grievances of SC/ST students and employees
  of the university and render them necessary help in solving their academic as well as
  administrative problems.
- To maintain a register for employment of SCs/STs in the University and Colleges for the candidates belonging to SC/ST communities for various posts in the university/colleges.
- Any other work assigned from time to time to promote higher education among these two communities suffering economic, social and education deprivations.
- The SC/ST Cell exclusively looks after the work related to SC/STs matters and no other work is assigned to the Cell.
- If the required data is not submitted by the given date, UGC reserves the right to withhold either plan or non-plan grant until: the required information/data is received, Hence, the universities/colleges are advised to supply the necessary information as required

Number of beneficiaries Universities: 127 (Universities/Deemed Universities and IUC's)

#### **Eligibility**

Financial assistance under the Scheme would be available to such Universities and Deemed Universities, which come within the purview of Section 2(f) and are fit to receive central assistance under section 12 (B) of the UGC Act, 1956 and Inter University Centers receiving central assistance. The Scheme is meant for SC/ST only.

#### Nature of Financial Assistance available under the Scheme

Special Cells are entitled to receive full financial assistance for the period for which the Cells are functioning strictly in accordance with the guidelines of UGC even after the plan period. Financial assistance shall be provided only to Centrally funded universities under the scheme during the XII Plan (decision taken on 493<sup>rd</sup> Commission Meeting dated 4.5.2013).

#### **Ceiling of UGC Grant**

	Items of the financial assistance	Number of Posts	Amount of Grants
A)	Non-Recurring Equipment Computers with Printer, Projector and required accessories		₹ 2,00,000/-
B)	Recurring (for centrally funded Universities only)		
	i) Coordinator Grade 1 in the scale of pay of Reader/Deputy Registrar	1	
	ii) Section Officer	1	
	iii) Statistical Officer	1	
	iv) Steno with Computer knowledge/Data Entry Operator	1	
	v) Peon	1	
	vi) Contingency		₹ 1,00,000/- (per annum)

### 7.5 Facilities for Persons with Disabilities

The Constitution of India ensures quality, freedom, justice and dignity of all individuals and implicitly mandates an inclusive society for all including persons with disabilities. In the recent years, there have been vast and positive changes in the perception of the society towards persons with disabilities. It has been realized that a majority of persons with disabilities can lead a better quality of life if they have equal opportunities and effective access to rehabilitation measures.

The Persons with Disabilities Act, 1995 indicates that differently abled persons should have access to education at all level. In higher education sector, the University Grants Commission has been supporting universities and colleges in the country and involving them in special education activities to empower differently abled persons.

The UGC, from time to time, has been conveying to the Universities and Deemed Universities, the policy decisions, including reservations in admissions and employment of the Government of India pertaining to the persons with disabilities. In addition, the decisions taken and the guidelines framed at the level of the Commission in this regard have also been circulated to all universities for implementation. The Commission had also circulated the Disabilities (Equal Opportunities, Protection of Rights and Full Participation) Act, 1995 to the universities requesting them to strictly follow the provisions contained therein.

Besides, the UGC is also implementing plan schemes for the benefit of persons with disabilities. The Chairman, UGC has constituted 2 committees which are as under:

- 1. To review and revise the rules, scheme and provision concerning the disabled students and teacher. 6 meetings of the committee had been held on 8<sup>th</sup> Aug, 2012, 17<sup>th</sup> Sep 2012, 28<sup>th</sup> Oct 2012, 11<sup>th</sup> Dec 2012, 18<sup>th</sup> Jan 2013& 9<sup>th</sup> Feb 2013.
- 2. Concerning Monitoring the effective implementation of the reservation policy for Persons with Disabilities in employment and admission in Universities/ Colleges.



# **Relevant and Value Based Education**

# 8.1 Introduction of Career Oriented Courses in Universities and Colleges

The vocationalisation programme at the undergraduate level initiated during Eighth Plan (1994-95) has since been redesigned (2003-04) under a modified scheme of Career Orientation to Education/ Career Oriented Programme/ Career Oriented Courses.

The objective of the scheme is to ensure that the graduates who pass out after completing these courses, have knowledge, skills and aptitude for gainful employment in wage sector in general and self employment in particular so as to reduce the pressure on institutions of higher learning for Masters Degree. These courses run parallel to the conventional B.A., B.Com and B.Sc. degree. The courses offered are in the form of Certificate/ Diploma/ Advance Diploma which students may opt parallel to their conventional B.A. / B.Com/ B.Sc. degrees.

Certificate Course: The course will be of 20 credits. Each credit will have 15 hours of workload out of which 8 credits should necessarily be assigned to field work/ project work/ training.

**Diploma Course:** The course will be of 40 credits (inclusive of 20 credits earned during Certificate Course). Each credit will have 15 hours of workload out of which 8 credits should necessarily be assigned to field work/ project work/ training.

Advanced Diploma Course: The course will be of 60 credits (inclusive of 40 credits earned together during Certificate and Diploma Courses respectively). Each credit will have 15 hours of workload out of which 8 credits should necessarily be assigned to field work/ project work.

Successful students are awarded certificate/ diploma/ advanced diploma under this programme.

The courses offered are inter-disciplinary in nature. The students shall have the freedom to diversify into various fields, not necessarily related with their core discipline e.g. a science student could simultaneously pursue course in event management and student of arts background have the option to pursue a course in Science journalism.

2172 Colleges and 30 Universities have been benefited during XI plan. Under the Scheme of Career Oriented Courses (Including SC/ST etc.)

All Colleges and Universities recognized by the UGC under Section 2(f) and 12(B) of UGC Act, 1956 except self financing colleges are eligible for implementing the scheme of career oriented courses.

One time seed money to the tune of ₹ 7 lakh per course for 5 years in the Humanities and Commerce Stream

(i) One time 'seed money' to the tune of ₹ 10 Lakh per course for 5 years in the Science Stream

The Colleges/Universities may opt for multiple Certificate/Diploma/Advanced Diploma. The Colleges/Universities can opt for a maximum of three courses.

The UGC provides financial assistance to the Universities/Colleges for the following add-on-courses courses:

- (i) Certificate Course (6 Months duration for five year)
- (ii) Diploma Course (1 year duration for five year)
- (iii) Advanced Diploma Course (1 year duration for five year)

Total grant of ₹ 200.30 Crores was paid during XI plan period (2007-12). Total grant of ₹14.00 crores was paid during the year 2012-13. It has been decided to provide financial assistance for introduction of the courses which have high demand in the market and for skill-oriented courses.

### 8.2 Area Study Centres in Universities

The University Grants Commission has been providing assistance to 53 identified Area Study Centres including 8 centres established during 2012-13. These Centres are mainly studying the Social, Economic, Political and Culture Affairs of a given area. The focus is on such countries and regions with which India has had close and direct diplomatic relations.

The main objectives for setting up of Area Study Centres in universities are:

- To promote holistic understanding of the areas with its cultural, social, economic and strategic specificities and to provide critical input to the policy makers particularly in India's economic; strategic and political interest.
- To promote alternative paradigm of area studies from the perspective of post-colonial societies.
- To contribute towards Indian perspective of the region and issues.
- To conduct researchers to promote inter regional comparative perspective.

The universities recognized under Section 12 B of UGC Act and Deemed to be Universities which are receiving Plan and Non-plan grants of UGC are eligible for setting up Area Study Centres.

Proposals for the new Centres will be considered as Pilot Projects under Project Mode. In the Project Mode, the following assistance is given on 100% basis.

Non-recurring ₹ 15.00 lakhs

(Towards office furniture, books & Journals, Field work, operational expenses, publications, visiting faculty & seminar/symposium/conference)

Recurring

one faculty position

(Associate Professor/Assistant Professor Documentation Officer)

Two Research Associates/Project Associates or Project Fellows

Monitoring of the Centre is done by UGC every five years and the financial allocation is made for five years on the recommendations of the Expert committee.

At present, as many as 52 Area Study Centres are functioning in various universities.

During the period 2007-2008 to 2011-2012 (5 years) and 2012-13 the Commission provided assistance to the centre's (years-wise) as below:

Grant period	Amount (₹ In Lakh)
2007-08	181.11
2008-09	371.31
2009-10	35.51 (5years)
2010-11	107.94
2011-12	150.06
2012-13	544.79 (1st year)

# 8.3 Establishment of Centres in Universities for study of Social Exclusion and Inclusive Policy

#### Introduction

Social exclusion not only generates tension, violence and disruption but also perpetuates inequality and deprivation in Society. In India, certain communities such as Scheduled Castes, Scheduled Tribes and religious minorities experience systemic exclusion in the matter of taking advantages of development. Social exclusion is a complex and multidimensional concept having social, cultural, political and economic ramifications. The consequences of macroeconomic policies such as poverty, unemployment and involuntary migration exclude the victims from economic, cultural, and political activities. The primary space where 'exclusion' can be studied, understood, and first transcended, are our universities, which can and must act as a beacon for society. The UGC has therefore decided to support research on the issue of social exclusion, which has

theoretical as well as policy importance. The idea is to establish a number of teaching –cum-research Centers in Universities to pursue these themes.

#### **Objectives**

- (a) Conceptualizing discrimination, exclusion and inclusion based on caste/ethnicity/and religion.
- (b) Developing understanding of the nature and dynamics of discrimination and exclusion.
- (c) Contextualizing and problematizing discrimination, exclusion and inclusion;
- (d) Developing an understanding of discrimination at an empirical level.
- (e) Formulating policies for protecting the rights of these groups and eradicating the problem of exclusion and discrimination.

#### **Functions**

- Teaching Courses at the M.A and M.Phil levels, leading eventuality to full-fledged M.Phil and even M.A programmes in Social Exclusion Studies;
- Undertaking M.Phil and Ph. D. supervision
- Undertaking empirical studies with theoretical perspective and build time series data bank for comparative studies and policy/programmes evaluation.
- Carrying out detailed rigorous analyses based on the socio-economic data generated by government agencies.
- Organizing conferences, seminars and symposia on the theme of Social Exclusion.
- Publishing regularly the research findings of the faculty and students.
- Organizing public lectures on the subject by eminent scholars.
- Reaching out to scholars, especially young scholars, in other universities and colleges through an active programme of inviting Visiting Faculty.
- Establishing links with Civil Society Organizations engaged in combating Social Exclusion
- Conducting short-term Orientation courses for political leaders, Parliamentarians, government officials, trade unionists and media personalities.

#### Number of beneficiaries Universities: 35 Universities

#### Eligibility

Those Universities and Deemed Universities which are covered under Section 2(f) or and fit to received central assistance under section 12(B) of the UGC Act. 1956 are eligible under the Scheme.

#### Nature of Financial Assistance available under the Scheme.

The UGC provides financial assistance on 100% basis to the selected universities for proper functioning of the Centres for recurring & non-recurring items as per details given below:

#### **Ceiling of UGC Grant:**

	Items of Financial Assistance		Amount of Grants
A)	Non-Recurring (One time grant)		
	Equipment (including Computers, printers, fax,		₹5.00 Lakhs
	Photocopier and Inverter)		
B)	Recurring (Per Annum)		
1.	Teaching & Research Faculty		As per actual
a)	Professor-cum-Director (₹16400-22000)	1	
b)	Reader-cum-Deputy Director (₹12000-18300)	2	
c)	Lecturer-cum-Assistant Director (₹8000-13500)	3	
d)	Research Associate (₹12000 plus HRA)	2	
2.	Non-Teaching Staff		
a)	Research Assistant (₹5500-9000)	2	
b)	Professional Assistant (₹5500-9000)	1	
c)	Data Entry Operators (₹4000-6000)	2	
d)	Library Attendant (₹2650-4000)	1	
e)	Attendant (₹2650-4000)	1	
3.	Hiring Services		₹1.00 lakh
4.	Books & Journals		₹1.50 lakhs
5.	Contingency		₹5.00 lakh

#### Grant paid XII plan (2012-2017)

2012-13 496.00 crores grant released in respect of fifteen universities

Since the inception of this scheme, UGC has established **35**centers in different universities (**13** in the year 2006-07 & **22** in the 2007-08).

# 8.4 Special Studies on Epoch Making Social Thinkers of India

India has produced great thinkers and social leaders who, by their revolutionary and path breaking thoughts and actions, have left a lasting impact not only on India, but the world as a whole. They have developed indigenous ideas and have provided cultural and ethical identity to India. There is a great need to acquaint the

teachers and students with their thinking and work and to involve them in studies, research and field work based extension service programmes of constructive work.

The scheme of Epoch Making Social Thinkers of India (Special Studies) was initiated by the UGC in the year 1983.

Under this scheme, assistance is provided by UGC to set up Centres for Special Studies in Universities/Colleges/Institutions for conducting programmes in order to acquaint teachers and students with thoughts and ideas of great thinkers and social leaders/reformers.

501 Studies Centres were provided financial assistance under the scheme 'Epoch Making Social Thinkers of India' during 2010-11 to 2011-12. As it was decided to review the centres to decide their continuity in the XII Plan period, only reimbursement of grant was made to the Universities/Colleges due, if any, for the XI Plan period.

The Govt. aided Institutions covered under Section 2(f) & 12B of UGC act, 1956 are eligible to get UGC financial assistance. ₹7,50,000/-p.a as Recurring grant and ₹3,00,000/- as Non-recurring grant.

Grant paid 12<sup>th</sup> Plan 2012-17 (2012-13): ₹3.83 Cr.

The UGC will provide financial assistance to new approved 197 studies centres and to 189 existing studies centres during XII Plan (2013-14 to 2016-17).

It was decided to limit the number of studies centres upto two at each University/College.

# 8.5 Lifelong Learning & Extension Programme

In order to undertake the nation-wide programme of eradication of the illiteracy from the country, the University Grants Commission, since 1978, has been implementing various programmes in Higher Education System namely National Adult Education Programme (NAEP-1978 to 1983), Adult Continuing Education Programme (ACEP-1983-1990), 16/20 Pint Programme of Government of India (1983 to 1989), Area Based Approach Programme (ABAP-1989 to 1992), Total Literacy Campaign Programme (TLCP-1992 to 1997), and 9th Plan and 10th Plan Programme of Adult, Continuing Education and Extension & Field Outreach (ACEEFO 1997-2002 and 2002-2007) by involving the centres/department of Adult Education of Universities/Institutions. These Institutions, in turn involving students and teachers, have organized programmes, such as, Post literacy; Continuing education, Science for people, Environment education, Legal Literacy and Technology Transfer.

The approach during the XI Plan was not only to continue the ongoing programmes initiated during the earlier Five Year Plans but also to consolidate them and expand them to cover new universities and select colleges. All the different programmes initiated earlier under various terminologies viz; Adult Education, Continuing Education, Extension, Population Education, Student Counseling, Placement Services and e-learning were reformulated and developed as LIFELONG LEARNING Programmes so as to bring them in tune with fast expanding global knowledge scenario. Since Lifelong Learning has become a fundamental goal of recent educational policies often advocated as a way to achieve socio-economic development and a tool for promoting knowledge based society, the UGC extended its support to this area during the XI Plan.

71 Universities have been benefited during 2012-13 under the scheme Lifelong Learning & Extension.

Govt. aided Institutions covered under Section 2(f) & 12B of UGC act, 1956 are eligible to get UGC financial assistance.

₹10,00,000/-p.a as Recurring grant and ₹5,00,000/- as Non-recurring grant. The scheme is continued on Plan to Plan period basis.

Grant paid 12<sup>th</sup> Plan 2012-17 (2012-13) : ₹2.31Cr.

# 8.6 Human Rights Education (HRE)

The UGC introduced HRE Scheme during 1985. The violation of rights could be corrected only when the privileged persons are reminded of their duties towards the marginalized Section and the marginalized section are gradually empowered through rights education. HRE at these levels would extend to such areas an gender equity, caste and community relation, majority-minority conflicts, 'forward-backward' dilemma and North-South power relations. In short, all power relations have to be humanized and demoralized through restructuring of rights and duties.

- (i) One of the objectives is to create awareness and commitment to values where the individualistic self-interest is properly reconciled with the collective and common good.
- (ii) There has to be a debate on universal values and relativistic values that are culturally determined. The search for universal values assumes added importance in a globalizing but fragmented world.
- (iii) Values like pluralism, respect for all religious, scientific temper, open mind, public reasoning, all of which have been part of long Indian traditions, will have to be sustained and promoted.

It is necessary to recognize that development needs and equity concerns should go hand in hand. Any level of material development will not lead to human happiness unless it values human life and provides the conditions for faller realization of the human potential. Human being is both a subject and an object of development.

The institutions covered under Section 2(f) & 12-B of UGC Act are eligible to get UGC financial assistance.

(i)	A Foundation Course	₹ 2.50 lakhs	
(ii)	A Certificate Course	₹ 4.00 lakhs	
(iii	An Undergraduate Course, i.e. B.A. or B.A. (Hons.)	₹ 5.50 lakhs	
(iv	) A Post-Graduate Diploma Course	₹ 7.00 lakhs	
(v)	A Post-Graduate Degree (MA/LLM) Course	₹10.00 lakhs	
(vi	) Symposia University	₹ 1.50 lakhs	College ₹ 75,000
(vi	i) Seminars University	₹ 2.00 lakhs	College ₹ 1.00 lakhs
(vi	ii) Workshops University	₹2.50 lakhs	Colleges ₹1.50 lakhs

#### **Promoting Nodal Centers of Excellence**

Approved two centres:

- 1. Tata Institute of Bombay
- 2. Hyderabad University

A one time grant of ₹10.00 lakh will be provided to take up these activities in following proportion.

(i) Research: 25% of the ceiling.

(ii) Teaching: 25% of the ceiling.

Organization of Seminars/Workshops/Conferences etc: 50% of the ceiling

The UGC provides the financial assistance to the Universities/Colleges for the following courses:

- (iv) Foundation Course (2-3 Months duration for five year)
- (v) Certificate Course (3-6 Months duration for five year)
- (vi) Undergraduate Course, i.e., B.A. or B.A. (Hons.) (6-9 Months duration for five year)
- (vii) P.G. Diploma Course (9-12 Months duration for five year)
- (viii) P.G. Degree (MA/LLM) Course (9-12 Months duration for five year)
- (ix) Seminars/Symposia/Workshops (Once in a year)
- (x) Promoting Nodal Centers of Excellence (already approved two centre)

The following activities are supported by the UGC under the scheme:

- (a) Research
- (b) Teaching
- (c) Organization of Seminars/Workshops/Conferences etc,

A onetime grant of ₹10.00 lakh will be provided to take up these activities in following proportion.

- (i) Research: 25% of the ceiling.
- (ii) Teaching: 25% of the ceiling.
- (iii) Organization of Seminars/Workshops/Conferences etc: 50% of the ceiling

#### Grant Paid 12th Plan 2012-17 (2012-13)

During the year 2012-13 total grant of ₹4.11crore was paid under the scheme.



# **Integration of Information and Communication Technologies**

# 9.1 Establishing/Upgradation of Computer Centers for Universities

The UGC has been helping Universities and Colleges through several general as well as specific schemes to keep pace with the developments in the Information and Communication Technologies (ICT). Accordingly, it has been assisting the Universities for setting up Computer Centers since 1970 for (a) research & training: (b) in application of computers in every field/subject (c) supporting the development of MCA/M.Sc. (Computer Science) programmers and computer application papers at Postgraduate level in certain disciplines.

The Objective of the Scheme is to set up a Computer Centre as a Central facility for the growth and development of teaching, research and other related activities in addition to the work relating to the administration, finance, examination, admission of the University, etc.

Keeping in view the latest developments in ICT, the UGC had revised this scheme. Some of the recent trends such as Grid Computing, Wi-Fi, High Speed Internet (Broadband), connectivity, with mobile devices and Personal Digital Assistant, (PDA), Unicode for developing products in Indian languages etc. have been included under the scheme.

Assistance to the tune of ₹ 70.00 lakh as Non – recurring grant and Recurring grant on actual basis upto the XIth plan period towards appointments of staff etc. had been provided to Universities which do not have any computer centre or have a computer centre set up within a period of 2-3 years without any financial assistance. The ceiling of assistance for up-gradation of a computer centre which has completed more than 5 years after first time assistance provided under the scheme is ₹ 50 lakh under Non-Recurring head and non-recurring grant, being provided under the second time assistance.

The details of Allocations and Grant released for Establishing/Upgradation of Computer Centres in Universities during XIth Plan and XIIth Plan (2012-2013) are as under:

(₹ In lakhs)

Financial Year	Budget Allocated	Grant Released	No. of Beneficiaries Universities
2007-2008	100.00	76.67	19 Universities
2008-2009	552.00	551.52	20 Universities
2009-2010	1000.00	179.14	6 Universities
2010-2011	500.00	399.20	16 Universities
2011-2012	500.00	4.60	1 Universities
2012-2013	500.00	519.40	15 Universities
Total	3152.00	1730.53	

# 9.2 Development Assistance for Upgradation of Existing and New Management Departments

The University Grant Commission provides Development Assistance to Universities for Upgradation of Existing and New Management Department for undertaking quality teaching, research, training and consultancy in Management for meeting the ever-growing challenges of globalization of higher education.

The University/Management Department/Institution notified under Section 2(f) and 12(B) of the UGC Act, 1956 are eligible under the scheme. Assistance will not be available for self-financing programme.

Those Universities/Institutes which have not availed of any financial support from UGC in the past for the 2-year full time MBA Programme are eligible for financial assistance to the tune of ₹ 40.00 lakh as Non-Recurring grant and ₹ 30.00 lakh as Recurring grant.

The UGC also provides one time grant financial assistance of ₹ 30.00 lakh as Non-Recurring grant & ₹ 20.00 lakh as Recurring grant for Upgradation of Existing Departments to those departments which have availed the UGC assistance in the past.

The details of Allocation and Grant released under this scheme are as under:

(₹ In lakhs)

Financial Year	Budget Allocated	Grant Released	No. of Beneficiaries Universities
2007-2008	100.00	59.52	6
2008-2009	7.00	6.49	3
2009-2010	1000.00	15.00	1
2010-2011	300.00	237.00	9
2011-2012	-	-	-
2012-2013	300.00	192.00	8
Total	1107.00	510.01	

Settlement of Xth Plan accounts only for the scheme of Establishment of UGC Network Resource Centre in Colleges.

The UGC assisted colleges for Establishment of UGC Net-work Resource Centre during Xth plan. The details of grant released towards settlement of Xth plan accounts are as under:

(₹ In lakhs)

Financial Year	Budget Allocated	Grant Released	No. of Beneficiaries Universities
2007-2008	5000.00 (All UGC Schemes)	2.55	9
2008-2009	4100.00 (All UGC Schemes)	20.59	24

Financial Year	Budget Allocated	Grant Released	No. of Beneficiaries Universities
2009-2010	2900.00 (All UGC Schemes)	2.71	11
2010-2011	500.00 (All UGC Schemes)	0.75	7
2011-2012	5245.44 (All UGC Schemes)	22.55	20
Total		49.15	71

## 9.3 Production of Courseware E-Content for Postgraduate Subjects

The National Mission on Education through Information and Communication Technology (NME-ICT) is envisaged as a Centrally Sponsored Scheme to leverage the potential of ICT, in teaching and learning process for the benefit of all the learners in Higher Education Institutions at any time anywhere mode. Its motto being "to provide connectivity up to the last mile", the NME-ICT aims to extend computer infrastructure and connectivity to over 37000 colleges existing at present and each of the departments of over existing 600 universities/deemed universities and institutions of national importance in the country. The numbers of institutions/Departments is likely to grow in future.

NME-ICT seeks to bridge the digital divide, i.e., the gap in the skills to use computing devices for the purpose of teaching and learning among urban and rural teachers/learners in higher education domain and empower those, who have hitherto remained untouched by the digital revolution and have not been able to join the mainstream of the knowledge economy. This will enable them to make best use of ICT framework for teaching and learning.

NME-ICT is focused primarily on development of high quality e-content in all disciplines and subjects at various levels. The projects under NME-ICT can broadly be classified as:

(a) e-Content Development (b) Infrastructure Development (c) Social Impact

The topics covered under each domain are not exhaustive but indicative.

- a) e-Content Development (including all four quadrants)
  - (i) ICT Methodology for Teaching and Evaluation
  - (ii) Modules Preparation
  - (iii) Workshops for Training

e-PG Pathshala: The MHRD, under its National Mission on Education through ICT, has Sanction vide communication No. F.B-13/2011-TEL dated 29th September 2011, Grant in Aid to UGC for production of econtent in 77 subjects at postgraduate level. The content and its quality being the key component of education system, it is proposed to create high quality, curriculum-based, interactive content in different subject across all disciplines of social sciences, arts, fine arts & humanities, natural & mathematical sciences and linguistics

and languages. E-content, so developed would be available in open access through a dedicated Learning Management System as well as through Sakshat Portal.

- Develop e-content in 77 subjects at postgraduate level.
- Impart training to subject experts in the process of e-content creation.
- Make e-content available to students and peers using different delivery modes to impart formal and informal education.
- Promote usage of e-content amongst students and peer.
- Make these e-content available in open access through SCORM-complaint digital repository.
- To develop e-teaching materials in a creative way without IT expertise.
- Enable exploration of more usable presentation in context of e-learning content creation through models, practical examples and checklist.
- To develop e-content using contemporary ICT technology
- To maintain uniformity and follow appropriate standards for inter-operatibility

#### **Funding**

The extent of funding of the Pilot project (under the category of content development) is restricted to ₹7.00 Lakhs or 10% of the total cost of detailed project, whichever is more. The funding guidelines to be followed by SC are advisory in nature. However, in special cases the SC may use its discretion to deviate from these guidelines with justification. These guidelines may be reviewed from time to time by the UGC, so that mission objectives can be achieved.

Allocation - ₹5.00 crore

Expenditure - NIL

The task of development of e-contents has been entrusted to INFLIBNET, Gandhinagar. To carry out the task, ₹10.00 crore has been transferred during the financial year 2012-13 to INFLIBNET Centre, Gandhinagar.

Progress made as of now is as follow:

- I. Customized and installed an open source Learning Management System to host the e-content developed on INFLIBNET server;
- II. e-Pathshala Management System to manage the administrative workflow and financial report including discussion forum.
- III. Guidelines for e-Content development of Project Submission for Assistance from UGC under NME-ICT.
- IV. Guidelines for Content Writers;
- V. National Workshops conducted for all domain experts;
- VI. Many Subject-based workshops conducted where experts of concerned subjects attended and finalized the curriculum.

# **Governance and Efficiency Improvement**

#### 10.1 Incentives for Resource Mobilization

In order to support higher education and to encourage the participation of society in the development of universities, the Commission continued to implement the scheme entitled "Incentives for Resource Mobilization" during the XI Plan period also.

#### The main objectives of the scheme are:

- To encourage universities to mobilize resources by participation / contribution of society in their development;
- To evolve a process for the participation of society in university development;
- To encourage and enhance the flow of resources coming from the society for university development;
- To encourage university to provide consultancy on payment basis not only to the industries but to the government, and other bodies and society at large on vital issues of national importance;
- To provide incentives to the universities which involve society in their development activities.

### **Eligibility**

The following Universities/Institutions are eligible to receive grant under this scheme:

- Central Universities.
- Universities which are included under Section 12(B) of the UGC Act and are receiving UGC plan or non-plan grants.
- Institutions deemed to be universities under Section 3 of the UGC Act and are receiving plan and / or non-plan grants from the UGC.
- Inter-University Centres established under Section 12(ccc) of the UGC Act.

#### **Nature of Assistance**

In the fast changing scenario of education, if universities are to keep pace with development, they have to enlarge their resource base and make efforts to enlarge their internal resources by mobilizing participation of society in higher education. Universities may mobilize such external resources through participation/contribution/consultancy from individual Indians or non-resident Indians, Alumni Associations, public and family trusts, industrial/business houses, cooperatives, professional associations, unions/ association of employees, municipalities / panchayats, MP/MLA/Counselors' funds.

The University may create a corpus with mobilized funds under the scheme on the following items identified for participation of society:

- Construction of buildings (class rooms, laboratories, student's hostels, clinics, etc.).
- Renovation of existing old building;
- Purchase of equipment;
- Student/staff amenities (Canteen, Playgrounds, Gymnasium etc.).
- Purchase of books and journals.
- Development of corpus for institution's activities;
- Development of corpus for student scholarships;
- Development of extension activities, seminars/workshops, research through direct funding of projects or the development of a corpus;
- Establishment of Chairs;
- Innovative and academic programmes including research and extension work.
- On any other item/project which may be intimated to UGC before hand.

The contribution of UGC will be up to the extent of 25 percent of the contribution received by the University, subject to a maximum of ₹ 50.00 lakhs per annum.

During 2012-13, financial assistance to State and Deemed to be Universities was as follows:

#### **State Universities**

During 2012-2013, UGC supported 2 State Universities under the said scheme and has provided grants of ₹17.30 lakhs as incentive under the schemes. The details are as under:

S.N.	Name of the University	Amount released during the year 2012-13 (₹)
1	Tamil Nadu Dr. Ambedkar Law University, Chennai Tamil Nadu	4,13,870/-
2	Bengal Engg. & Science University, Shibpur (W.B)	13,16,480/-

#### **Deemed University**

A grant of ₹ 214.57 lakh has been released to 24 Deemed to be Universities under the above scheme for the year 2012-13.

# **LIST OF APPENDICES: 2012-2013**

S.NO.	LIST OF APPENDICES: 2012-13
l.	STATE-WISE LIST OF THE CENTRAL, STATE, STATE PRIVATE UNIVERSITIES, INSTITUTIONS ESTABLISHED UNDER STATE LEGISLATURE ACT AND INSTITUTIONS DEEMED TO BE UNIVERSITIES: AS ON 31.03.2013
II.	LIST OF STATE UNIVERSITIES WHICH ARE INCLUDED UNDER SECTION 12(B) OF THE UGC ACT, 1956 AND ARE ELIGIBLE TO RECEIVE CENTRAL ASSISTANCE (AS ON 31.03.2013)
III.	ALL INDIA GROWTH OF STUDENTS ENROLMENT: 1984-85 to 2012-2013
IV.	STATE-WISE STUDENTS ENROLMENT IN UNIVERSITIES AND COLLEGES: 2012-2013
V.	LEVEL-WISE ENROLMENT OF STUDENTS: UNIVERSITY TEACHING DEPARTMENTS/ UNIVERSITY COLLEGES & AFFILIATED COLLEGES: 2012-2013
VI.	STUDENTS ENROLMENT: FACULTY-WISE: 2012-2013
VII.	STATE-WISE NUMBER OF COLLEGES DURING THE YEAR 2011-2012 AND INCREASE IN NUMBER OF COLLEGES FROM 2008-09 TO 2012-13
VIII.	NUMBER AND DISTRIBUTION OF TEACHING STAFF-BY DESIGNATION - IN UNIVERSITY DEPARTMENTS AND UNIVERSITY COLLEGES: 2012-2013
IX.	NUMBER AND DISTRIBUTION OF TEACHING STAFF- BY DESIGNATION - IN AFFILIATED COLLEGES: 2012-2013
Χ.	FACULTY-WISE NUMBER OF M.PHIL. & DOCTORATE DEGREES (Ph.D.) AWARDED IN 2010-2011 AND 2011-2012
XI.	WOMEN ENROLMENT: FACULTY-WISE 2012-13
XII.	YEAR-WISE NUMBER OF WOMEN COLLEGES FROM 1997-98 TO 2012-13
XIII.	LIST OF DEEMED UNIVERSITIES WHICH ARE RECEIVING PLAN, NON- PLAN AND FIXED MAINTENANCE GRANT: 2012-2013.
XIV.	LIST OF DELHI COLLEGES AND HOSTELS AND BHU COLLEGES GETTING MAINTENANCE GRANTS FROM UGC: 2012-2013.
XV.	LIST OF AUTONOMOUS COLLEGES: STATE-WISE: AS ON 31.03.2013
XVI.	STATE-WISE LIST OF ACADEMIC STAFF COLLEGES: 2012-2013
XVII.	LIST OF UGC-NET SUBJECTS: 2012-2013
XVIII.	LIST OF SCIENCE SUBJECTS COVERED UNDER THE JOINT CSIR-UGC NET EXAMINATION 2012-2013
XIX.	LIST OF CENTRES FOR UGC-NET EXAMINATION IN INDIA: 2012-2013
XX.	STATEMENT SHOWING THE GRANTS PAID TO UNIVERSITIES AND COLLEGES DURING THE YEAR 2012-2013 (MAJOR HEAD-WISE) UNDER NON-PLAN
XXI.	STATEMENT SHOWING THE GRANTS PAID TO UNIVERSITIES AND COLLEGES DURING THE YEAR 2012-2013 (MAJOR HEAD-WISE) UNDER GENERAL PLAN, ENGINEERING & TECHNOLOGY AND SEC.III

# **APPENDIX-I**

State-wise List of the Central, State, State Private Universities, Institutions established under State Legislature Act and Institutions deemed to be Universities: As on 31.03.2013

S.No.	State/ University	Year of Establishment
	ANDHRA PRADESH	
1.	Hyderabad University, Hyderabad-500 046.	1974
2.	Maulana Azad National Urdu University, Hyderabad-500032.	1998
3.	The English and Foreign Languages University, Hyderabad-500 007.	1973 (Central w.e.f. 2007)
	ARUNACHAL PRADESH	
4.	Rajiv Gandhi University, Itanagar.	1985 (Central w.e.f. 2007)
	ASSAM	
5.	Assam University, Silchar -788 011.	1994
6.	Tezpur University, Tezpur 784 028.	1994
	BIHAR	
7.	Central University of Bihar, Phaneeshwarnath Renu, Hindi Bhawan, Chhajjubagh, Patna-1.	2009
8.	Nalanda University, Rajgir, Dt. Nalanda, Bihar. (established under Central Act)	2010
	CHHATTISGARH	
9.	Guru Ghasidas Vishwavidyalaya, Bilaspur- 495 009(Converted State University to Central University).	1983 (Central w.e.f. 2009)
	GUJARAT	
10.	Central University of Gujarat, Plot No. 95/1, Sector2A, Gandhinagar – 382 0007 Gujarat.	2009
	HARAYANA	
11.	Central University of Haryana, Govt. College, Sector-14, Mehrauli Road, Gurgaon.	2009
	HIMACHAL PRADESH	
12.	Central University of Himachal Pradesh, Himachal Pradesh.	2009
	JAMMU & KASHMIR	
13.	Central of University of Jammu & Kashmir, Qureshi Manzil, 50-Naseemabad, Saderbal, Srinagar-190 006.	2009
14.	Central University of Jammu, Jammu.	2009

S.No.	State/ University	Year of Establishment
	JHARKHAND	
15.	Central University of Jharkhand, State Guest House, Ranchi-9, Jharkhand.	2009
	KARNATKA	
16.	Central University of Karnataka, 2 <sup>nd</sup> Floor, Karya Saudha, Gulbarga University, Gulbarga–585 106 Karnataka.	2009
	KERALA	
17.	Central University of Kerala, SP-16/375, Sreekaryam, P.OTrivandrum – 695 017, Kerala.	2009
	MADHYA PRADESH	
18.	Dr Harisingh Gour Vishwavidyalaya, Sagar-470 003 (Converted from State University to Central University).	1946 (Central w.e.f. 2009)
19.	The Indira Gandhi National Tribal University, Amarkantak, Madhya Pradesh.	2008
	MAHARASHTRA	
20.	Mahatma Gandhi Antarrashtriya Hindi Vishwavidyalay, Wardha.	1997
	MANIPUR	
21.	Central Agricultural University, Imphal-795 004.	1993
22.	Manipur University, Imphal-795 003.	1980 (Central w.e.f. 2005)
	MEGHALAYA	
23.	North Eastern Hill University, Shilong-793 022.	1973
	MIZORAM	
24.	Mizoram University, Aizawal-796 012.	2000
	NAGALAND	
25.	Nagaland University, Nagaland-797 001.	1994
	ORISSA	
26.	Central University of Orissa, Camp office-28/6 Betin Pal Road Extn., PO-Kalighat, Kolkata-700 026.	2009
	PUNJAB	
27.	Central University of Punjab, P.O. Box-55, Bathhinda, Punjab – 151 001.	2009
	RAJASTHAN	
28.	Central University of Rajasthan, Room No. 2007, Main Building, Secretariat, Jaipur, Rajasthan – 302 005.	2009
	SIKKIM	
29.	Sikkim University, Gangtok.	2007
	TAMILNADU	
30.	Central University of Tamil Nadu, C/o Collectorate Annexe, Tiruvarur-610 001, Tamil Nadu.	2009
31.	Indian Maritime University, Chennai – 600 119,	2008

S.No.	State/ University	Year of Establishment
	TRIPURA	
32.	Tripura University, Agartala-799 130.	1987
	UTTAR PRADESH	
33.	Aligarh Muslim University, Aligarh-202 002.	1920
34.	University of Allahabad, Allahabad-211 002.	1887
35.	Babasaheb Bhimrao Ambedkar University, Lucknow-226 025.	1996
36.	Banaras Hindu University, Varanasi-221 005.	1916
	UTTRAKHAND	
37.	Hemwati Nandan Bahuguna Garhwal University, Srinagar-246 174.(Converted from State University to Central University).	1973 (Central w.e.f. 2009)
	WEST BENGAL	
38.	Vishwa Bharati University, Shanti Niketan-731 235.	1951
	NCT OF DELHI	
39.	Delhi University, Delhi-110 007	1922
40.	Indira Gandhi National Open University, New Delhi-110 068.	1985
41.	Jamia Mallia Islamia University, New Delhi-110 025.	1988
42.	Jawaharlal Nehru University, New Delhi-110 067.	1969
43.	South Asian University, CRS Language Lab Building, Old School of Physical Sciences JNU Campus, New Delhi – 110 067. (established under Central Act)	2010
	PONDICHERRY	
44.	Pondicherry University, Pondicherry-605 014.	1985

Note: Three universities namely (i) Central Agricultural University, Imphal Manipur (ii) Indira Gandhi National Open University, New Delhi, and (iii) Indian Maritime University, Chennai – 600 119 are not funded by UGC as these are directly funded by Government of India.

B. STATE UNIVERSITIES AS ON 31.03.2013		
S.No.	State/ University	Year of Establishment
	ANDHRA PRADESH	
1.	Acharya N.G.Ranga Agricultural University, Hyderabad-500 030.	1964
2.	Acharya Nagarjuna University, Nagarjuna Nagar, Guntur-522 510.	1976
3.	Adikavi Nannaya University, Jaya Krishnapuram, Rajahmundry – 533 105, Andhra Pradesh.*	2006
4.	Andhra University, Visakhapatnam-530 003.	1926
5.	Damodaram Sanjivayya National Law University (formerly A.P. University of Law), Palace Layout, Pedawaltair, Visakhapatnam – 530 017 (A. P) (State University)*.	2008
6.	Dr. N.T.R. University of Health Sciences (Formerly Andhra Pradesh University of Health Sciences), Vijayawada-520 008. (State University)*	1986
7.	Dr. B.R. Ambedkar Open University, Jubilee Hills, Hyderabad-500 033.	1982
8.	Dr. B.R. Ambedkar University, Etcherla – 532 410 Srikakulam.*	2010
9.	Dravidian University, Kuppam-517 425.	1997
10.	Dr. Y.S.R. Horticultural University, PO Box No. 7, Venkataramannagudem, West Godavari District – 536 101, Andhra Pradesh*	2011
11.	Jawaharlal Nehru Architecture and Fine Arts University, Mahaveer Marg, Masab Tank, Hyderabad – 500 028 *	2008
12.	Jawaharlal Nehru Technological University, Anantpur.	2008
13.	Jawaharlal Nehru Technological University, Hyderabad-500 072.	1972
14.	Jawaharlal Nehru Technological University, Kakinada.	2008
15.	Kakatiya University, Warangal-506 009.	1976
16.	Krishna University, Andhra Jateeya Kalasala, Campus, Rajupeta, Machllipatanam – 521 001.*	2008
17.	Mahatma Gandhi Univesity, Panagal, Nalgonda – 500 803, Andhra Pradesh(Former name of the University was Nalgonda University)	2008
18.	National Academy of Legal Studies & Research University, Hyderabad-500 027.	1999
19.	Osmania University, Hyderabad-500 007.	1918
20.	Palamuru University, Ayyappa Complex, Opp. Police Head Quarters, Mahabubnagar–509 001 Andhra Pradesh.*	2008
21.	Potti Sreeramulu Telugu University, Hyderabad-500 004.	1985
22.	Rayalaseema University, Kurnool – 518 002*	2008
23.	Rajiv Gandhi University of Knowledge Technologies, Hyderabad.*	2011
24.	Satavahana University, Jyothinagar, Karimnagar – 505 001*	2008
25.	Sri Krishnadevaraya University, Anantapur-515 003.	1981

S.No.	State/ University	Year of Establishment
26.	Sri Padmavati Mahila Vishwavidyalayam, Tirupati-517 502.	1983
27.	Sri Venkateswara University, Tirupati-517 507.	1954
28.	Sri Venkateswara Vedic University, Purandaradas Complex, Prakasam Road, Tirupati.*	2006
29.	Sri Venkateswara Veterinary University, Admn Offive, Reginal Library Building, Tirupati – 517 502*	2005
30.	Sri Venkateswara Institute of Medical Sciences, Tirupati – 517 507.	1993
31.	Telangana University, Nizamabad – 503 002*	2006
32.	Vikram Simhapuri University, Nellore – 524 003*	2008
33.	Yogi Vemana University, Vemanapuram, Kadapa – 516 003.	2006
	ASSAM	
34.	Assam Agricultural University, Jorhat- 785 013	1968
35.	Assam Rajiv Gandhi University of Co-operative Management, Sivasagar, Guwahati, Assam.*	2010
36.	Assam Science & Technology University, Kahilipara, Guwahati – 19, Assam.*	2011
37.	Bodoland University, Debragaon, PO Rangalikhata, kokrajhar – 783 370, BTC, Assam.*	2009
38.	Cotlen College State University, Pan Bazar, Guwahati, Assam (State University)	2011
39.	Dibrugarh University, Dibrugarh-786 004	1965
40.	Gauhati University, Guwahati- 781 014	1948
41.	Krishna Kanta Handique State Open University, Last Gate, Dispur, Guwahati – 781 006.*	2007
42.	National Law University and Judicial Academy, NEJOTI Building, B.K. Kakati Road, Bholanath Mandir Path, Ulubari, Guwahati – 781 007, Assam.*	2012
	BIHAR	
43.	Aryabhatt Knowledge University, 8, Off Polo Road, Patna – 800 001., Bihar.*	2008
44.	Babasaheb Bhimrao Ambedkar Bihar University, Muzaffarpur-842 001	1952
45.	Bihar Agricultural University, Sabour, Bhagalpur – 813210, Bihar.*	2010
46.	Bhupendra Narayan Mandal University, Madhepura –852 113 .	1993
47.	Chanakya National Law University, A. N. Sinha Institute of Social Studies Campus, Gandhi Maidan, Patna – 800 001	2006
48.	Jai Prakash University, Chhapra –8410301.	1995
49.	K.S.Darbhanga Sanskrit Vishwavidyalaya, Darbhanga-846 008	1961
50.	Lalit Narayan Mithila University, Darbhanga- 846008	1972
51.	Magadh University, Bodh Gaya824 234	1962

S.No.	State/ University	Year of Establishment
52.	Maulana Mazharul Haque Arabic & Persian University, 3 Polo Road, Patna-800 001 (Bihar). *.	2004
53.	Nalanda Open University, Patna800 001 *	1995
54.	Patna University, Patna–800 005	1917
55.	Rajendra Agricultural University, Samastipur- 848 125	1970
56.	T.M.Bhagalpur University, Bhagalpur- 812 007	1960
57.	Veer Kunwar Singh University, Arrah- 802 301	1994
	CHHATTISGARH	
58.	Ayush and Health Sciences University of Chhattisgarh, G.E. Road, Raipur, Chhattisgarh. (State University)*	2008
59.	Bastar Vishwavidyalaya, jagdalpur, Distt. – Bastar. *	2008
60.	Bilaspur Vishwavidyalaya, Bilaspur, Chhattisgarh.*	2011
61.	Chhattisgarh Swami Vivekanand Technical University, North Park Avenue, Sector – 8, Bhilai-490 009 (C.G)*.	2004
62.	Hidayatullah National Law University, Civil Lines, Raipur- 492 001.	2003
63.	Indira Gandhi Krishi Vishwavidyalaya, Raipur- 492 006.	1987
64.	Indira Kala Sangeet Vishwavidyalaya, Khairagarh- 491 881.	1956
65.	Kushabhau Thakre Patrakarita Avam Jansanchar Vishwavidyalaya, Raipur (Chhattisgarh)*.	2004
66.	Pt. Ravishankar Shukla University, Raipur-492 010	1964
67.	Pt. Sundarlal Sharma (Open) University, Bilaspur, Chhatisgarh*	2004
68.	Sarguja University, Ambikapur.*	2008
	GOA	
69.	Goa University, Goa- 403 206	1985
	GUJARAT	
70.	Anand Agricultural University, Anand*	2004
71.	Maharaja Krishnakumarsinji Bhavnagar University, Bhavnagar- 364 002	1978
72.	Centre for Environmental Planning and Technology University, University Road, Narvrangpura Ahemdabad-380 009 (Gujarat)*	2005
73.	Children's University, Subhash Chandra Bose Shikshan Sankul, Sector-20, Gandhinagar, Gujarat.*	2009
74.	Dharmsinh Desai University, College Road, Nadiad-387 001 (Gujarat). (converted from Deemed University to State University)	2000
75.	Dr. Babasaheb Ambedkar Open University, Ahmedabad – 380 003 *	1995
76.	Gujarat Agricultural University, Sardar Krushinagar, Banaskantha-385 506	1972

S.No.	State/ University	Year of Establishment
77.	Gujarat Ayurveda University, Jamnagar-361 008.	1968
78.	Gujarat National Law University, Attalika Aenue, Knowledge Corridor, Koba, Gandhinagar- 382 007.	2003
79.	Gujarat University, Ahmedabad- 380 009	1950
80.	Gujarat Technological University, JACPC Building, L.D.College of Engineering Campus, Navrangpura, Ahmedabad, Gujarat.*	2007
81.	Gujarat Forensic Sciences University, Sector – 18/A, Near Police Bhavan, Gandhinagar–382 007 Gujarat*	2008
82.	Hemchandracharya North Gujarat University, P.B. No. 21, University Road, Patan-384 265	1986
83.	Indian Institute of Teacher Education, Government College Campus, Near Mahatma Mandir, G-4, Sector-15, Gandhinagar – 382 016, Gujarat.*	2010
84.	Krantiguru Shyamji Krishna Verma Kachchh University, CS-60, Jubilee Ground, Bhuj-Kachchh-370 001*	2004
85.	Maharaja Sayajirao University of Baroda, Vadodara-390 002	1949
86.	Raksha Shakti University, New Mental Corner, Meghaninagar, Ahmedabad – 380 016, Gujarat.*	2011
87.	Sardar Patel University, Vallabh Vidyanagar-388 120	1955
88.	Saurashtra University, Rajkot- 360 005	1955
89.	South Gujarat University, Surat-395 007	1965
90.	Shree Somnath Sanskrit University, Ta: Veraval, District Junagarh-362268 (Gujarat)*.	2005
91.	Swarnim Gujarat Sports University, Sector-19, Punit Van Road, Near – Suvidha Kendra, PTC Building Campus, Gandhinagar – 382 019, Gujarat.*	2011
	HARYANA	
92.	Bhagat Phool Singh Mahila Vishwavidyalaya, Khanpur Kalan Sonipat, Haryana.	2006
93.	Chaudhary Devi Lal University, Sirsa.	2003
94.	Choudhary Charan Singh Haryana Agricultural University, Hisar-125 004	1970
95.	Deen Bandhu Chhotu Ram University of Science & Technology, Murthal, Haryana.	2006
96.	Pt. Bhagwat Dayal Sharma University of Health Sciences, Rohtak, Haryana.	2008
97.	Guru Jambeshwar University of Science and Technology, Hisar,- 125 001	1995
98.	Kurukshetra University, Kurukshetra- 136 119	1956
99.	Lala Lajpat Rai University of Veterinary & Animal Sciences, Hisar – 125 004 Haryana.*	2010
100.	Maharishi Dayanand University, Rohtak-124 001	1976
101.	YMCA University of Science & Technology, Faridabad – 121 006, Haryana*	2009
	HIMACHAL PRADESH	
102.	Dr. Y.S.Parmar University of Horticulture & Forestry, Nauni- 173 230	1986

S.No.	State/ University	Year of Establishment
103.	Himachal Pradesh University, Shimla-171 005	1970
104.	Chaudhary Sarwan Kumar Himachal Pradesh Agriculture University, Palampur-176 062.	1978
105.	Himachal Pradesh Technical University, Government Polytechnic, Baru, Hamirpur Dt., Himachal Pradesh*	2010
	JAMMU & KASHMIR	
106.	Baba Ghulam Shah Badshah University, Rajouri Camp Office, Bye-Pass Road, Opp. Channi Himmat, Jammu*.	2005
107.	Kashmir University, Srinagar-190 006	1949
108.	Sher-e-Kashmir University of Agricultural Science & Technology, Srinagar-191 121.	1982
109.	Shri Mata Vaishno Devi University, Camp Office: 27 A/D, Gandhinagar, Jammu-180 004.	2004
110.	Islamic University of Science & Technology University, University Avenue, Awantipora, Pulwama–192122 (J &K)	2005
111.	Jammu University, Jammu Tawi-180 006	1968
	JHARKHAND	
112.	Birsa Agricultural University, Ranchi-834 006	1980
113.	Kolhan University, Chaibasa, West Singhbhum. (Jharkhand)*	2007
114.	National University of Study & Research in Law, Polytechnic campus, BIT Mesra, Ranchi-835217 Jharkhand.*	2010
115.	Nilamber-Pitamber University, Madininagar, Palamu – 822 101.*	2007
116.	Ranchi University, Ranchi-834 001	1960
117.	Sido Kanhu University, Dumka-814 101	1992
118.	Vinoba Bhave University, Hazaribagh-825 301.	1993
	KARNATAKA	
119.	Bangalore University, Bangalore-560 056	1964
120.	Davangere University, Shivagangothri, Davangere – 577 002 Karnataka.(State University)	2009
121.	Gulbarga University, Gulbarga-585 106	1980
122.	Kannada University, Hampi, Bellary District, Kamalapura-583 276	1992
123.	Karnataka University, Dharwad-580 003	1949
124.	Karnataka State Women University, Bijapur-586 101 (Karnataka).	2004
125.	Kuvempu University, Shankaraghatta-577 451	1987
126.	Karnataka Veterinary, Animal & Fisheries Science University, Nandinagar, PB No. 6, Bidar-585 401 (Karnataka)*.	2004
127.	Karnataka State Law University, Hubli*	2009

S.No.	State/ University	Year of Establishment
128.	Karnataka State Open University, Mysore-570 006 *	1996
129.	Karnataka Sanskrit University, Bangalore-580 018.*	2011
130.	Karnataka Folklore University, 2/106, KASSIA Building, 3 <sup>rd</sup> Floor, 17 <sup>th</sup> Cross, Magadi Chord Road, Vijayanagar, Bangalore – 460 040, Karnataka.*	2011
131.	KSGH Music and Performing Arts University, LJB Road, Near Ashoka Circle, Lakshmipuram, Mysore – 570 004, Karnataka.*	2009
132.	Mangalore University, Mangalore-574 199	1980
133.	Mysore University, Mysore-570 005	1916
134.	National law School of India University, Bangalore-560 072	1992
135.	Rajiv Gandhi University of Health Sciences, Bangalore-560 041 *	1994
136.	Rani Channamma University, Vidyasangama, N.G 4, P.B. Highway, Belagavi-591 156 Karnataka*	2010
137.	Tumkur University, 1st Floor, Dr. B.R. Ambedkar Bhavan, M.G. Road, Tumkur-572 101 (Karnataka)*.	2005
138.	University of Agricultural Sciences, Bangalore-560 065	1964
139.	University of Agricultural Sciences, Dharwad –580 005	1986
140.	Vesveswaraiah Technological University, Belgaum-590 010*	1999
141.	Vijayanagara Sri Krishnadevaraya University, Jnana Sagara Campus, Vinayaka Nagar, Contonment, Bellary – 583 104 Karnataka.*	2010
	KERALA	
142.	Calicut University, Trichy Palary, Malapuram District, Kozhikode-673 635	1968
143.	Cochin University of Science & Technology, Kochi-682 022	1971
144.	Kannur University, Kannur-670 562	1997
145.	Kerala Agricultural University, Thrissur-680 656	1972
146.	Kerala University, Thiruvananthapuram –695 034	1937
147.	Kerala University of Fisheries & Ocean Studies, Panangarh, Kochi – 682 506, Kerala (State University)*	2011
148.	Kerala University of Health Sciences, Thrissur – 680 596, Kerala.*	2011
149.	Kerala Veterinary & Animal Sciences University, Pookot, Lakkidi PO, Wayanad, Kerala (State University)*	2011
150.	Mahatma Gandhi University, Kottayam -686 560	1983
151.	National University of Advanced Legal Studies (NUALS) Kaloor, Kochi – 682 017, Kerala.*	2009
152.	Shree Sankaracharya University of Sanskrit, Kalady-683 574.	1994
	MADHYA PRADESH	
153.	Awadesh Pratap Singh University, Rewa-486 003	1968

S.No.	State/ University	Year of Establishment
154.	Atal Bihari Vajpai Hindi Vishwavidyalaya, M.P. Bhoj (Open) University Campus, Kolar Marg, Bhopal – 462016, Madhya Pradesh.*	2011
155.	Barkatullah University, Bhopal-462 026.	1970
156.	Devi Ahilya Vishwavidyalaya, Indore452 001	1964
157.	Jawaharlal Nehru Krishi Vishwavidyalaya, Jabalpur-482 004	1964
158.	Jiwaji University, Gwalior-474011	1964
159.	M.G. Gramodaya Vishwavidyalaya, Chitrakoot-485 331, District Satna.	1993
160.	Maharishi Mahesh Yogi Vedic Vishwavidyalaya, Jabalpur-482 001 *	1995
161.	M.P.Bhoj (open) University, Bhopal-462 016.	1995
162.	Makhanlal Chaturvedi Rashtriya Patrakarita National University of Journalism, Bhopal-462 039*	1993
163.	Maharishi Panini Sanskrit Vishwavidyalaya, Ujjain*	2008
164.	Nanaji Deshmukh Pashu Chikitsa Vigyan Vishwavidyalaya, Civil Lines, Jabalpur – 482 001 Madhya Pradesh * (Earlier Madhya Pradesh Pashu chikitsa Vigyan Vishwavidyalaya)	2009
165.	National Law Institute University, Bhahdbhada Road, Barkeri Kalan, Bhopal.	1999
166.	Raja Mansingh Tomar Music & Arts University, Mahadaji Chok, Achaleshwar Marg, Gwalior – 474 009, Madhya Pradesh.*	2009
167.	Rajiv Gandhi Prodoyogiki Vishwavidyalaya, Bhopal-462 036	2004
168.	Rani Durgavati Vishwavidyalaya, Jabalpur-482 001.	1957
169.	Rajmata Vijayaraje Scindia Krishi Vishwavidyalaya, Opp. Mela Ground, Race Cource Road, Gwalior – 474 002, Madhya Pradesh.*	2009
170.	Vikram University, Ujjain-456 010	1957
	MAHARASHTRA	
171.	Dr. Babasaheb Ambedkar Marathwada University, Aurangabad-431 004.	1958
172.	Dr. Babasaheb Ambedkar Technological University, Lonere-402 103	1992
173.	Dr. Punjabrao Deshmukh Krishi Vidyapeeth, Akola-444 104.	1969
174.	Gondwana University, MIDC Road Complex, Gadchiroli – 422 605, Maharashtra.*	1994
175.	Kavi Kulguru Kalidas Sanskrit Vishwavidyalaya, Nagpur-441 106	1997
176.	Konkan Krishi Vidyapeeth, Dapoli, District Ratnagiri-415 712	1972
177.	Maharashtra Animal & Fishery Sciences University, Seminary Hills, Nagpur-440 006. *	2002
178.	Maharashtra University of Health Sciences, Nashik-422 013*	2000
179.	Mahatma Phule Krishi Vidyapeeth, Rahuri-413 722.	1968

S.No.	State/ University	Year of Establishment
180.	Marathwada Agricultural University, Parbhani-431 402.	1983
181.	Mumbai University, Mumbai-400 032.	1857
182.	North Maharashtra University, Jalgaon-425 001.	1991
183.	Pune University, Pune-411 007.	1949
184.	Sant Gadge Baba Amravati University, Amravati-444 602.	1983
185.	Shivaji University, Kolhapur-416 004.	1962
186.	Smt. Nathibai Damodar Thackersey Women's University, Mumbai-400 020.	1951
187.	Solapur University, Solapur, Solapur Pune Road, Kegaon, Solapur-413 255.	2004
188.	Swami Ramanand Teerth Marathwada University, Nanded-431 606.	1995
189.	Yashwant Rao Chavan Maharashtra Open University, Nashik-422 222	1990
190.	The Rashtrasant Tukadoji Maharaj Nagpur University, Nagpur-440 001 (M.S).	1923
	ORISSA	
191.	Berhampur University, Berhampur-760 007.	1967
192.	Biju Patnaik University of Technology, Rourkela *	2003
193.	Fakir Mohan University, Balasore-596 019.	1999
194.	North Orissa University, Baripada, District Mayurbhanj-757 003, Bhuabaneswar.	1999
195.	National law University, P.O. Box-28, Cuttack – 753 001, Orissa.	2008
196.	Orissa University of Agriculture & Technology, Bhubaneswar-751 003.	1962
197.	Ravenshaw University, Cuttak – 753 003.	2005
198.	Sambalpur University, Sambalpur-768 019.	1967
199.	Shri Jagannath Sanskrit Vishwavidyalaya, Puri-752 003.	1981
200.	Utkal University, Bhubaneswar-751 004.	1943
201.	Utkal University of Culture, Bhubaneswar-751 009. *	1999
202.	Veer Surendra Sai University of Technology, P.O. Burla Engineering College, Distt. Sambalpur Orissa. (State University)	2009
	PUNJAB	
203.	Baba Farid University of Health Sciences, Sadiq Road, Faridkot-151 203.	2002
204.	Guru Nanak Dev University, Amritsar-143 005.	1969
205.	Guru Angad Dev Veterinary & Animal Sciences University, Ludhiana – 141 004.	2005
206.	Guru Ravidas Ayurved University, Jodhmal, Hoshiarpur, Punjab.*	2010

S.No.	State/ University	Year of Establishment
207.	Punjab Agricultural University, Ludhiana-141 004.	1962
208.	Punjab Technical University, Jalandhar-144 011 *	1998
209.	Punjabi University, Patiala-147 002.	1962
210.	The Rajiv Gandhi National University of Law, Patiala – 147 001	2006
	RAJASTHAN	
211.	Jai Narain Vyas University, Jodhpur-342 011.	1962
212.	Vardhman Mahaveer Open University, Kota-324 010.	1987
213.	Maharana Pratap University of Agriculture & Technology, Udaipur-313 001 *	2000
214.	Maharishi Dayanand Saraswati University, Ajmer-305 009.	1987
215.	Mohan Lal Sukhadia University, Udaipur-313 001.	1962
216.	National Law University, Jodhpur-342 004	2004
217.	Rajasthan Agricultural University, Bikaner-334 006.	1987
218.	Rajasthan Ayurveda University, Jodhpur *	2004
219.	Jagadguru Ramanandacharya Sanskrit University, 2-2 A Jhalana Doongri, Jaipur (Rajasthan). *	1998
220.	Rajasthan University, Jaipur-302 004.	1947
221.	Rajasthan University of Health Sciences, B - 1, Swai Man Singh Road (Opp SMS Hospital), Jaipur*	2005
222.	Rajasthan University of Veterinary & Animal Sciences, Bikaner, Rajasthan. *	2010
223.	Maharaja Ganga Singh University, National Highway No. – 15, Jaisalmer Road, Bikaner, Rajasthan.* (formerly University of Bikaner, 23,Civil Lines, Bikaner)	2003
224.	Rajasthan Technical University, Akelgarh, Rawat Bhata Road, Kota*	2006
225.	University of Kota, Kota (Rajasthan)	2003
	TAMILNADU	
226.	Alagappa University, Alagappa Nagar, Karaikudi-630 003.	1985
227.	Anna University, Guindy, Chennai-600 025.*#	1978
228.	Annamalai University, Annamalainagar-608 002.	1929
229.	Bharathiar University, Coimbatore-641 046.	1982
230.	Bharathidasan University, Tiruchirappalli-620 024.	1982
231.	Madras University, Chennai-600 005.	1857
232.	Madurai Kamraj University, Madurai-625 021.	1965
233.	Manonmaniam Sundarnar University, Thirunelveli-627 12.	1992

S.No.	State/ University	Year of Establishment
234.	Mother Teresa Women's University, Kodaikanal-624 102.	1984
235.	Periyar University, Salem-636 011.	1998
236.	Tamil University, Thanjavur-613 005.	1981
237.	Tamilnadu Agricultural University, Combatore-641 003.	1971
238.	Tamil Nadu Open University, Directorate of Technical Education Campus, Guindy, Chennai-600 025*.	2004
239.	Tamilnadu Dr. Ambedkar Law University, Chennai-600 028.	1998
240.	Tamilnadu Dr. M.G.R. Medical University, Anna Salai, Chennai-600 032.	1989
241.	Tamilnadu National Law School, Navalur Kuttapattu, Srirangam Taluk, Tiruchirapalli–620 009, Tamilnadu.*	2012
242.	Tamilnadu Physical Education and Sports University, 8th Floor, EVA Sampat Maaligai, College Road, Chennai*	2005
243.	Tamilnadu Veterinary & Animal Sciences University, Chennai-600 051.	1990
244.	Thiruvalluvar University, Fort, Vellore-632 004. *	2003
245.	Tamil Nadu Teacher Education University, Kamarajar Salai, Chennai – 600 005.*	2008
	UTTAR PRADESH	
246.	Bundelkhand University, Jhansi-284 128.	1975
247.	Chandra Shekhar Azad University of Agriculture & Technology, Kanpur-208 002.	1974
248.	Chatrapati Sahuji Maharaj Kanpur University, Kanpur-208 024.	1965
249.	Choudhary Charan Singh University, Meerut-250 005.	1965
250.	Deen Dayal Upadhyay Gorakhpur University, Gorakhpur-273 009.	1957
251.	Dr Ram Manohar Lohia Awadh University, Faizabad-224 001.	1975
252.	Dr. Ram Manohar Lohiya National Law University, Sector –D-1, L.D.'A', Kanpur Road Scheme, Lucknow.	2005
253.	Dr. B.R. Ambedkar University, Agra-282 004.	1927
254.	Gautam Buddha University, Greater Noida, District-Gautam Budh Nagar, Uttar Pradesh – 201 308*	2002
255.	Khwaja Moinuddin Chishti Urdu, Arabi ~ Farsi University, 619, Indira Bhavan, Lucknow, Uttar Pradesh*	2010
256.	King Georges Medical University, Lucknow-226 003.*	2004
257.	Lucknow University, Lucknow-226 007.	1921
258.	M.J.P.Rohilkhand University, Bareilly-243 006.	1975
259.	Mahatma Gandhi Kashi Vidyapeeth, Varanasi-221 002.	1974
260.	Mahamaya Technical University, C-22, Sector-62, Noida, G.B. Nagar, Uttar Pradesh201 301*	2010
261.	Narendra Deo University of Agriculture & Technology, Faizabad-224 229.	1974

S.No.	State/ University	Year of Establishment
262.	Sampurnanand Sanskrit Vishwavidyalaya, Varanasi-221 002.	1958
263.	Sardar Vallabh Bhai Patel University of Agriculture & Technology, Meerut-250 110 (U.P). *	2004
264.	U.P. King George's University of Dental Science, Lucknow-226 003* (U.P).*	2004
265.	U.P. Rajarshi Tandon Open University, 17, Maharshi Dayanand Marg, (Thornhill Road), Allahabad-211 001 (U.P)*.	2004
266.	Uttar Pradesh Technical University, Sitapur Road, Lucknow226 021. *	2001
267.	Uttar Pradesh Viklang Uddhar Dr. Shakuntala Misra University, Mohan Road, Lucknow, Uttar Pradesh.*	2008
268.	Veer Bahadur Singh Purvanchal University, Jaunpur-222 002.	1987
	UTTARAKHAND	
269.	Doon University, Campus Office, 388/2, Indira Nagar Dehradun.	2005
270.	G.B. Pant University of Agriculture and Technology, Pantnagar-263 145.	1960
271.	Kumaun University, Nainital-263 001.	1973
272.	Uttarakhand Ayurved University, 7-A, Pleasant Valley, Rajpur Road, Dehradun–248009, Uttarakhand.*	2009
273.	Uttarakhand Sanskrit University, Hardwar-249 401 (Uttranchal).*	2005
274.	Uttrakhand Technical University, A-12, Saraswati Vihar, Lover Aghoewala, Post-Dhalanwala, Dehradun, Uttrakhand*	2008
275.	Uttarakhand Open University, Near Transport Nagar, Teenpani By-Pass Road, PO – Industrial Estate, Haldwani-263 139 (Nainital), Uttarakhand. (State University)*	2005
	WEST BENGAL	
276.	Aliah University, Kolkata, West Bengal.*	2007
277.	Bidhan Chandra Krishi Vishwavidyalaya, Mohanpur, Nadia-741 252.	1974
278.	Burdwan University, Rajbati, Burdwan-713 104.	1960
279.	Calcutta University, Kolkata-700 073.	1857
280.	Jadavpur University, Calcutta-700 032.	1955
281.	Gaur Banga University, Rabindra Avenue, Malda College Campus, P.O. & Dist- Malda – 732 101.*	2007
282.	Kalyani University, Kalyani-741 235.	1960
283.	North Bengal University, Raja Ram Mohanpur, Darjeeling-734 430.	1962
284.	Netaji Subhash Open University, Kolkata-700 020. *	1997
285.	Presidency University, 86/1 College Street, Kolkata – 700 073, West Bengal	2010
286.	Rabindra Bharati University, Kolkata-700 050.	1962
287.	Sidho-Kanho-Birsha University, Paribesh Bhawan, 10A, Block–LA, Sector–III, Salt Lake, Kolkata–700098. *	2010

S.No.	State/ University	Year of Establishment
288.	The Bengal Engineering & Science University, Shibpur, Howrah-711 103.  (converted from Deemed University to State University)	2004
289.	The West Bengal National University of Juridical Science, NUJS Bhava, 12 LB Block, Sector-III, Salt Lake City, Kolkata.	2004
290.	The West Bengal University of Health Sciences, DD-36, Secotor-1, Salt Lake, Kolkata-700 064*.	2004
291.	Uttar Banga Krishi Vishwavidyalaya, District-Cooch Behar-736 165.*	2001
292.	Vidya Sagar University, Midnapore-721 102.	1981
293.	West Bengal University of Animal and Fishery Sciences, Belgachia, Kolkata-700 037. *	1995
294.	West Bengal University of Technology, BF-142, Salt Lake, Kolkata-700091	2001
295.	West Bengal State University, Barasat Govt. College, Annexe Building, 10, KNC Road, Kolkata- 700 124.*	2007
	NCT OF DELHI	
296.	Bharat Ratna Dr. B.R. Ambedkar University, IIT Campus Plot No. 13, Sector-9, Dwarka, New Delhi-110075	2007
297.	Delhi Technological University, Shahbad Daultapur, Bawana Road, Delhi (State University)	2009
298.	Guru Gobind Singh Indraprastha Vishwavidyalaya, Kashmere Gate, Delhi-110 006.	1998
299.	Indraprastha Institute of Information Technology, Near Govindpuri Metro Station, Okhla Industrial Estate, Phase–III, New Delhi-110020,	2008
300.	National Law University, Sector, 14, Dwarka, New Delhi.	2008
	NCT OF CHANDIGARH	
301.	Punjab University, Chandigarh-160 014.	1947

<sup>\* (</sup>Not declared fit to receive Central/UGC assistance under Section 12 (B) of the UGC Act-1956).

- (a) Anna University of Technology, Chennai (19.06.2010 to 01.08.2012)
- (b) Anna University of Technology, Tiruchirapalli (01.02.2007 to 01.08.2012)
- (c) Anna University of Technology, Coimbatore (01.02.2007 to 01.08.2012)
- (d) Anna University of Technology, Tirunelveli (17.07.2007 to 01.08.2012)
- (e) Anna University of Technology, Madurai (19.06.2010 to 01.08.2012)

<sup>#</sup> The Acts related to the following State Universities have been repealed by the State Government of Tamilnadu vide Act No. 20 of 2011. The following Universities are valid for the period indicated against each of them

(C)	STATE PRIVATE UNIVERSITIES	
S.No.	State/ University	Year of Establishment
	ARUNACHAL PRADESH	
1.	Arunachal University of Studies, NH-52, Namsai, District Lohit, Arunachal Pradesh.	2012
2.	The Indira Gandhi Technological & Medical Sciences University, Ziro, Arunachal Pradesh.	2012
3.	Venkateshwara Open University, Itanagar, Arunachal Pradesh.	2012
	ASSAM	
4.	Assam Don Bosco University, Azara, Guwahati	2009
5.	Assam Down Town University, Sankar Madhab Path, Gandhi Nagar, Panikhaiti, Guwahati – 781 036.	2011
6.	The Assam Kaziranga University, Jorhat, Assam.	2012
	CHHATTISGARH	
7.	Dr. C.V. Raman University, Kargi Road, Kota, Bilaspur.	2009
8.	ICFAI University, NH-6, Raipur-Bhilai Road, Gram-Chorha, RI Circle, Ahiwara, Dhamdha, Dist. – Durg, Chhattisgarh.	2011
9.	ITM University, PH No. 137, Uparwara, Naya Raipur, Dt. Raipur – 493661, Chhattisgarh.	2012
10.	Kalinga University, Raipur, Chhattisgarh.	2011
11.	Maharishi University of Management and Technology, Post: Mangla, Bilaspur – 495 001.	2009
12.	MATS University, Arang Kharora Highway, Gram Panchayat: Gullu, Village: Gullu, Teh. Arang, Distt. Raipur.	2009
	GUJARAT	
13.	Ahmadabad University, AES Bungalow # 2, Navrangpura, Ahmedabad – 380 009.	2010
14.	AURO University of Hospitality and Management, Surat, Gujarat.	2011
15.	Calorx Teacher's University, Ahmadabad.	2009
16.	Charotar University of Science & Technology, Changa – 388 421, Distt – Anand.	2009
17.	Dhirubhai Ambani Institute of Information and Communication Technology, Gandhinagar, Post Box No. 4, Gandhinagar-382 007.	2004
18.	Ganpat University, Ganpat Vidyanagar, Mehsana, Goazaria Highway, District Mehsana – 382 711	2006
19.	Indus University, Indus Campus, Rancharda, Via-Thaltej, Ahmedabad – 382115, Gujarat.	2012
20.	Kadi Sarva Vishwavidyalaya, Sarva Vidyalaya Campus, Sector 15/23, Gandhinagar.	2007
21.	Navrachana University, Vasna-Bhayli Road, Vadodara – 391410, Gujarat ( the University has been established under a common Act, we have asked the State Govt. of Gujarat to send a copy of specific Act.)	2010
22.	Nirma University of Science & Technology, Sarkhej, Gandhinagar Highway, Village-Chharodi, Ahmedabad.	2004
23.	Pandit Deendayal Petroleum University, At Raisan, Dist. Gandhinagar – 382 009.	2007

S.No.	State/ University	Year of Establishment
24.	R.K. University, Rajkot-Bhavnagar Highway, Kasturbadham, Rajkot, Gujarat.	2011
25.	Rai University, Ahmedabad, Gujarat.	2009
26.	UKA Tarsadia University, Maliba Campus, Gopal vidyanagar, Baroli-Mahuva Road, Dist. Surat, Gujarat	2011
	HARYANA	
27.	Amity University, Amity Education Valley, Panchgaon, Manesar, Distt. – Gurgaon-122 413, Haryana.	2010
28.	Ansal University, Gurgaon, Haryana.	2012
29.	Apeejay Stya University, Palwal Road, Sohna, Gurgaon – 122 103, Haryana.	2010
30.	Baba Mast Nath University, Rohtak, Haryana.	2012
31.	ITM University, Gurgoan.	2009
32.	M.V.N. University, Palwal, Haryana.	2012
33.	Maharashi Markandeshwar University, Sadopur, Distt. Ambala, Haryana	2011
34.	NIILM University, 9 KM Milestone, NH-65, Kaithal – 136 027, Haryana.	2009
35.	O.P. Jindal Global University, Sonipat.	2009
	HIMACHAL PRADESH	
36.	A.P.G. (Alakh Prakash Goyal) University, Shimla, Himachal Pradesh.	2012
37.	Arni University, Kathgarh, Tehsil Indora, Distt. Kangra (H.P)	2009
38.	Baddi University of Emerging Sciences & Technology, Makhnumajra, BADDI, District - Solan,	2009
39.	Bahra University, VPO – Waknaghat, Tehsil – Kandaghat, Distt. – Solan, Himachal Pradesh	2011
40.	Career Point University, Hamirpur, Himachal Pradesh.	2012
41.	Chitkara University, HIMUDA Education Hub, Kallujhanda(Barotiwala), DisttSolan – 174 103.	2009
42.	Eternal University, Baru Sahib Himachal.	2009
43.	I.E.C. (India Education Centre) University, Baddi, Solan, Himachal Pradesh.	2012
44.	ICFAI University, HIMUDA Education Hub, Kalujhinda, PO Mandhala, Via Barotiwala, Baddi, Solan Distt., Himachal Pradesh – 174 103.	2009
45.	Indus International University, V.P.O. Bathu, Tehsil Haroli, Distt. – Una, Himachal Pradesh – 174 301.	2010
46.	Jaypee University of Information Technology, Distt-Solan-173 215.	2002
47.	Maharishi Markandeshwar University, Kumarhatti, Sultanpur Road, Solan – 173 229, Himachal Pradesh.	2010
48.	Maharaja Agrasen University, Atal Shiksha Kunj, Distt – Solan – 174 103, Himachal Pradesh.	2013
49.	Manav Bharti University, Solan, H.P.	2009
50.	Shoolini University of Biotechnology and Management Sciences, Solan.	2009

S.No.	State/ University	Year of Establishment
51.	Sri Sai University, Palampur, Himachal Pradesh.	2011
	JHARKHAND	
52.	Jharkhand Rai University, Jharkhand.	2012
53.	Sai Nath University, Ranchi, Jharkhand.	2012
54.	The Institute of Chartered Financial Analysts of India University, Grand Emerald Building, Between Road No. 1 & 2, Ashok Nagar, Ranchi – 834 202, Jharkhand.	2009
	KARNATAKA	
55.	Alliance University, Bangalore (Karnataka)	2010
56.	Azim Premji University, 134, Doddakanneli, Next to Wipro Corporate Office, Sarjapur Road, Bangalore, Karnataka.	2011
	MEGHALYA	
57.	CMJ University, Shillong (Meghalaya)	2010
58.	Mahatma Gandhi University, P.O. Araimile, Matchakolgre, Tura, West Garo Hills, Meghalaya.	2010
59.	Martin Luther Christian University, KIPA Conference Centre, Central Ward, Shillong – 793 001.	2009
60.	Techno Global University, Anita Mension Bishnupur, Lawsohtun Road, Shillong – 793004.	2009
61.	The Institute of Chartered Financial Analysts of India University, 4 <sup>th</sup> Floor, Near Sundari Hotel, Circular Raod, Tura Bazar, Tura – 794 001.	2009
62.	University of Science & Technology, Meghalaya	2009
63.	University of Technology & Management, Shillong, Meghalaya	2011
64.	William Carey University, Zoram Villa, Bomfylde Road, Shillong – 793 001, Meghalaya.	2011
	MIZORAM	
65.	The Institute of Chartered Financial Analysts of India University, Salem Veng, Chaltlang, Aizawal–798012, Mizoram.	2009
	MADHYA PRADESH	
66.	A.K.S. University, Satna, Madhya Pradesh.	2011
67.	AISECT University, Bhopal-Chiklod Road, Near Bangrasia Chouraha, Bhopal, Madhya Pradesh	2011
68.	Amity University, Maharajpura Dang, Gwalior, Madhya Pradesh.	2011
69.	ITM University, ITM Campus, Opp. Sithouli Rly. Station, NH – 75, Jhansi Road, Gwalior-474 001, Madhya Pradesh.	2011
70.	Jaypee University of Engineering & Technology, AB Road, Raghogarh, Distt. Guna – 473 226 (M.P.)	2010
71.	Oriental University, Opp. Rewati Range Gate No. 1, Sanwer Road, PO Box No. 311, Vijay Nagar Post Office, Indore – 452 010, Madhya Pradesh.	2011

S.No.	State/ University	Year of Establishment
72.	People's University, Bhanpur, Bhopal – 462 037.	2011
73.	RKDF University, By-Pass Road, Near RGPC Campus, Bhopal, Madhya Pradesh.	2011
74.	Swami Vivekananda University, Sagar, Madhya Pradesh.	2011
	NAGALAND	
75.	The Global Open University, Wokha – 797 111, Nagaland.	2009
76.	The Institute of Chartered Financial Analysts of India University, Behind Super Market Complex, Near CGM, BSNL – office, Dimapur – 797 112, Nagaland.	2009
	ODISHA	
77.	Centurion University of Technology and Management, Village Alluri Nagar, Via-Uppalada, Paralakhemundi – 761 211, Gajapati, Orissa	2010
78.	Sri Sri University, Bhubaneswar, Orissa.	2009
	PUNJAB	
79.	Adesh University, NH-7, Barnala road, Bathinda, Punjab.	2012
80.	Chandigarh University, Gharuan, Mohali – 140413, Punjab.	2012
81.	Chitkara University, Chandigarh-Patiala National Highway (NH-64), Village Jhansla, Tehsil Rajpura, Distt – Patiala, Panjab – 140 401.	2010
82.	D.A.V. University, Jalandhar-Pathankot National Highway-44, Village-Sarmastpur, Jalandhar, Punjab.	2013
83.	Guru Kashi University, Talwandi Sabo, Dt. Bhatinda, Punjab.	2011
84.	Lovely Professional University, Jalandhar – Ludhiyana, G.T. Road, Nar Chehru Railway Bridge, Phagwara, District – Kapurthala, Punjab – 144 002	2005
85.	Sri Guru Granth Sahib World University, Sri Lalgidhar Niwas, Fatehgarh Sahib – 140 406, Punjab.	2011
	RAJASTHAN	
86.	Amity University, Rajasthan NH-11C, Kant Kalwar, Jaipur- 303 002.	2009
87.	Bhagwant University, Post Box No. 87, Sikar Road, Ajmer-305 001.	2008
88.	Career Point University, Kota, Rajasthan.	2012
89.	Dr. K.N. Modi University, Plot-1, RIICO Industrial Area Ph-II, Newai, Distt. Tonk , Rajasthan – 304 021.	2010
90.	Geetanjali University, Udaipur, Rajasthan.	2011
91.	Homoeopathy University, Saipura, Sanganer, Jaipur – 302 029, Rajasthan.	2011
92.	ICFAI University, Khasra No. 505/1, Village-Jamdoli, Agra Road, Jaipur – 302 031, Rajasthan.	2011
93.	J.E.C.R.C. University, Jaipur, Rajasthan.	2012
94.	J.K. Lakshmipat University, Laliya Ka Vas, PO Mahapura, Ajmer Road, Jaipur – 302 026, Rajasthan.	2011

S.No.	State/ University	Year of Establishment
95.	Jagannath University, VillRampura, Teshil – Chaksu, Jaipur.	2009
96.	Jaipur National University, Jagatpura, Jaipur.	2009
97.	Jayoti Vidyapeeth Women's University, Vedant Gyan Valley Village, Jharna Mahala, Jabner, Link Road NH-8, Jaipur.	2008
98.	Jodhpur National University, Narnadi Jhanwar Road, Jodhpur-342 001	2009
99.	Maharaj Vinayak Global University, Jaipur, Rajasthan.	2012
100.	Mahatma Gandhi University of Medical Sciences & Technology, RIICO Institutional Area, Sitapur, Tonk Road, Jaipur–302 022.	2011
101.	Mahatma Jyoti Rao Phoole University, SP-2 &3, Kant Kalwar, RIICO Industrial Area, Tala Mod, NH-I, Achrol, Jaipur	2009
102.	Manipal University, Vatika Infotech City, Near GVK Toll Plaza, Jaipur ajmer Experss Way, Post–Thikaria, Jaipur – 302 026, Rajasthan.	2011
103.	Mewar University, Chittorgarh, Rajasthan	2008
104.	NIIT University, Neemrana, Rajasthan.	2010
105.	NIMS University, Shobha Nagar, Jaipur – 303 001.	2008
106.	Pacific Academic of Higher Education & Research University, (PAHER) Pacific Hills, Airport Road, Pratap Nagar Extension, Udaipur – 313 003.	2010
107.	Poornima University, Ramchandrapura, Sitapura Extension, Jaipur, Rajasthan.	2012
108.	Pratap University, Sunderpura (Chandwaji), Amer, Delhi-Mumbai Highway, Jaipur, Rajasthan.	2011
109.	Raffles University, Japanese Zone, National Highway 8, Neemrana-201 705, Rajasthan.	2011
110.	Sangam University, Bhilwara, Rajasthan.	2012
111.	Shri Jagdish Prasad Jhabarmal Tibrewala University, Chudela, District – Jhunjhunu.	2009
112.	Shridhar University, Pilani Chirawa Road, Pilani Rajasthan - 333 031	2010
113.	Singhania University, Pacheribari, Jhunjunu, Rajasthan.	2008
114.	Sir Padmapat Singhania University, Bhatewar, Udaipur – 313 601.	2009
115.	Sunrise University, Bagad Rajput, Tech. Ramgarh, Alwar, Rajasthan	2011
116.	Suresh Gyan Vihar University, Mahal Jagatpura, Jaipur, Rajasthan.	2009
117.	University of Engineering & Management, Jaipur, Rajasthan.	2012
118.	Vivekananda Global University, Sector-36, NRI Road, Sisyawas, Jagatpura, Jaipur – 303012, Rajasthan. (Formerly VIT University)	2012
	SIKKIM	
119.	Eastern Institute for integrated Learning in Management University, Jorethang.	2007

S.No.	State/ University	Year of Establishment
120.	Sikkim- Manipal University of Health, Medical & Technological Sciences, Gangtok-737 101	1998
121.	The Institute of Chartered Financial Analysts of India University, (ICFAI) Sikkim.	2009
122.	Vinayaka Missions Sikkim University, Plot No. 438, N-312 Sang Phatak Road, Middle Tadong, PO Daragaorn, Tadong, East Sikkim – 237 102.	2009
	TRIPURA	
123.	Institute of Chartered Financial Analysts of India Agartala, Tripura – 799 001.	2006
	UTTAR PRADESH	
124.	Amity University Uttar Pradesh at Gautam Budha Nagar (UP)	2009
125.	Babu Banarasi Das University, 55, Babu Banarasi Das Nagar, Lucknow, Uttar Pradesh.	2010
126.	G.L.A. University, Mathura (Uttar Pradesh)	2010
127.	Galgotias University, 1, Knowledge Park, Phase-II Greater Noida – 201 306, Uttar Pradesh.	2011
128.	IFTM University, Lodhipur Rajput, Delhi Road, Moradabad – 244 102, Uttar Pradesh.	2010
129.	Integral University, Kursi Road, Lucknow-226 026 (U.P)	2004
130.	Invertis University, Invertis Village, Bareilly-Lucknow National Highway-24, Bareilly-243 123 (U.P.)	2010
131.	Jagadguru Rambhadracharya Handicapped University, Chitrakoot Dham-210 204.	2002
132.	Mangalayatan University, Aligarh, UP.	2009
133.	Mohammad Ali Jauhar University, Rampur, UP.	2009
134.	Monad University, Kasmabad, PO-Pilkhua, Dt. Hapur, Uttar Pradesh.	2010
135.	Noida International University Plot No. 1, Sector-17A, Yamuna Expressway, Gautam Budh Nagar, (U.P)	2010
136.	Sharda University, Gautam Budh Nagar, Uttar Pradesh	2009
137.	Shiv Nadar University, Dadri, Gautham Budh Nagar, Uttar Pradesh	2011
138.	Shri Ramswaroop Memorial University, Hadauri, Deva-Lucknow Road, Dt. Barabanki, Uttar Pradesh.	2012
139.	Shri Venkateshwara University, NH-24, Rajabpur, Gajraula, J.P. Nagar, Uttar Pradesh.	2011
140.	Swami Vivekanand Subharti University, Delhi-Haridwar Byepass Road, Meerut, U.P.	2008
141.	Teerthanker Mahaveer University, Delhi Road, Moradabad.	2008
142.	The Glocal University, Ali Akbarpur, Mizapur Pole, Tehsil – Behat, Saharanpur – 247001, Uttar Pradesh.	2012
	UTTRAKHAND	
143.	Dev Sanskrit Vishwavidyalaya, Gayatrikunj, Shantikunj, Hardwar-249 411.	2005
144.	DIT University, Mussoorie Diversion Road, Dehradun – 248 009, Uttarakhand.	2013
145.	Graphic Era Parvatiya Vishwavidyalaya, 600, Bell Road, Clement Town, Dehradun – 248 002, Uttarakhand.	2011

S.No.	State/ University	Year of Establishment
146.	Himgiri Zee University, Sheeshambada, PO-Sherpur, Via-Sahaspur, Dehradun-248197, Uttarakhand	2009
147.	IMS Unison University, Makkawala Greens, Mussoorie Diversion Road, Dehradun – 248 009, Uttarakhand.	2013
148.	Institute of Chartered Financial Analysts of India (ICFAI), C-1/103, Indira Nagar, Dehradun-248006 (Uttranchal)	2005
149.	University of Patanjali, Patanjali Yogpeeth, Haridwar.	2009
150.	University of Petroleum and Energy Studies, Building No. 7, Street No. 1, Vasant Vihar Enclave, Dehradun-284 006 (Uttranchal).	2004
	WEST BENGAL	
151.	Techno India University, EM – 4, Sector-V, Salt Lake, Kolkata – 700 091, West Bengal.	2012

(D)	(D) INSTITUTIONS ESTABLISHED UNDER STATE LEGISLATURE ACT		
S.No.	State/ University	Year of Establishment	
	ANDHRA PRADESH		
1.	Nizam's Institute of Medical Sciences	1990	
	BIHAR		
2.	Indira Gandhi Institute of Medical Sciences	1992	
	JAMMU & KASHMIR		
3.	Sher-e-Kashmir Institute of Medical Sciences	1990	
	UTTAR PRADESH		
4.	Sanjay Gandhi Post-Graduate Institute of Medical Sciences	1983	

(E)	INSTITUTIONS DEEMED TO BE UNIVERSITIES	
S.No.	State/ University	Year of Establishment
	ANDHRA PRADESH	
1	Gandhi Institute of Technology and Management (GITAM), Visakhapatnam	2007
2	ICFAI Foundation for Higher Education, Hyderabad	2008
3	International Institute of Information Technology, Hyderabad	2001
4	Koneru Lakshamaiah Education Foundation, Guntur	2009
5	Rashtriya Sanskrit Vidyapeeth, Tirupati	1987
6	Sri Sathya Sai Institute of Higher Learning, Prasanthinilayam, Anantapur	1981
7	Vignan's Foundation for Science, Technology and Research, Vadlamudi, Guntur	2008
	ARUNACHAL PRADESH	
8	North Eastern Regional Institute of Science & Technology, Itanagar	2005
	BIHAR	
9	Bihar Yoga Bharati, Munger	2000
10	Nava Nalanda Mahavihara, Nalanda	2006
	CHANDIGARH	
11	Punjab Engineering College, Chandigarh	2003
	GUJARAT	
12	Gujarat Vidyapith, Ahmedabad	1963
13	Sumandeep vidyapith, Piparia, Vadodara	2007
	HARYANA	
14	Lingaya's University, Faridabad	2009
15	Maharishi Markandeshwar, Ambala	2007
16	Manav Rachna International University, Faridabad	2008
17	National Brain Research Institute, Gurgaon	2002
18	National Dairy Research Institute, Karnal	1989
	JHARKHAND	
19	Birla Institute of Technology, Mesra, Ranchi	1986
20	Indian School of Mines, Dhanbad	1968
	KARNATAKA	
21	B.L.D.E. University, Bijapur	2008

S.No.	State/ University	Year of Establishment
22	Christ University, Bangalore	2008
23	Indian Institute of Science, Bangalore	1985
24	International Institute of Information Technology, Bangalore	2005
25	Jain University, Bangalore	2008
26	Jagadguru Sri Shivarathreeswara University, Mysore	2008
27	Jawaharlal Nehru Centre for Advanced Scientific Research, Bangalore	2002
28	KLE Academy of Higher Education and Research, Belgaum	2006
29	Manipal Academy of Higher Education, Manipal	1993
30	National Institute of Mental Health & Neuro Sciences, Bangalore	1994
31	NITTE University, Mangalore	2008
32	Sri Devraj Urs Academy of Higher Education and Research, Kolar	2007
33	Sri Siddhartha Academy of Higher Education, Tumkur Dist.	2008
34	Swami Vivekananda Yoga Anusandhana Samsthana, Bangalore	2002
35	Yenepoya University, Mangalore	2008
	KERALA	
36	Indian Institute of Space Science and Technology, Thiruvananthapuram	2008
37	Kerala Kalamandalam, Cheruthuruthy	2006
	MADHYA PRADESH	
38	Indian Institute of Information Technology and Management, Gwalior	2001
39	Lakshmibai National Institute of Physical Education, Gwalior	1995
40	Pandit Dwarka Prasad Mishra Indian Institute of Information Technology, Design & Manufacturing, Jabalpur	2009
	MAHARASHTRA	
41	Bharati Vidyapeeth, Pune	1996
42	Central Institute of Fisheries Education, Mumbai	1989
43	D.Y. Patil Educational Society, Kolhapur	2005
44	Datta Meghe Institute of Medical Sciences, Nagpur	2005
45	Deccan College Post-Graduate and Research Institute, Pune	1990
46	Dr. D.Y. Patil Vidyapeeth, Pune	2003
47	Gokhale Institute of Politics & Economics, Pune	1993
48	Homi Bhabha National Institute, Mumbai	2005

S.No.	State/ University	Year of Establishment
49	Indira Gandhi Institute of Development Research, Mumbai	1996
50	Institute of Armament Technology, Pune	1999
51	Institute of Chemical Technology, Mumbai	2008
52	International Institute for Population Sciences, Mumbai	1985
53	Krishna Institute of Medical Sciences, Satara	2005
54	MGM Institute of Health Sciences, Navi Mumbai	2006
55	Narsee Monjee Institute of Management Studies, Mumbai	2003
56	Padmashree Dr. D.Y. Patil Vidyapith, Mumbai	2002
57	Pravara Institute of Medical Sciences, Ahmednagar	2003
58	SYMBIOSIS International Education Centre, Pune	2002
59	Tata Institute of Fundamental Research, Mumbai	2002
60	Tata Institute of Social Sciences, Mumbai	1964
61	Tilak Maharashtra Vidyapeeth, Pune	1987
	ODISHA	
62	Kalinga Institute of Industrial Technology, Bhubaneswar	2002
63	Shiksha '0' Anusandhan, Bhubaneswar	2007
	PUNJAB	
64	Sant Longowal Institute of Engineering and Technology (SLIET), Sangrur	2007
65	Thapar Institute of Engineering & Technology, Patiala	1985
	RAJASTHAN	
66	Banasthali Vidyapith, Banasthali	1983
67	Birla Institute of Technology & Science, Pilani	1964
68	Institute of Advance Studies in Education, Sardarshahr, Churu Dist.	2002
69	IIS University, Jaipur	2009
70	Jain Vishva Bharati Institute, Nagpur	1991
71	Janardan Rai Nagar Rajasthan Vidyapeeth, Udaipur	1987
72	LNM Institute of Information Technology, Jaipur	2006
73	Modi Institute of Education and Research, Laxmangarh, Sikar Dist.	2004
	TAMIL NADU	
74	Academy of Maritime Education and Training, Chennai	2007

S.No.	State/ University	Year of Establishment
75	Amrita Vishwa Vidyapeetham, Coimbatore	2003
76	Avinashilingam Institute for Home Science & Higher Education for Women, Coimbatore	1988
77	Bharat Institute of Higher Education & Research, Chennai	2002
78	B.S. Abdur Rahman Institute of Science & Technology, Chennai	2008
79	Chennai Mathematical Institute, Chennai	2006
80	Chettinad Academy of Research & Education (CARE), Kancheepuram	2008
81	Dr. M.G.R. Educational and Research Institute, Chennai	2003
82	Gandhigram Rural Institute	1976
83	Hindustan Institute of Technology & Science (HITS), Kancheepuram	2008
84	Kalasalingam Academy of Research and Higher Education, Srivilliputhrur	1988
85	Karpagam Academy of Higher Education, Coimbatore	2008
86	Karunya Institute of Technology & Sciences, Coimbatore	2004
87	Meenakshi Academy of Higher Education & Research, Chennai	2004
88	Noorul Islam Centre for Higher Education, Kanyakumari	2008
89	Periyar Maniammai Institute of Science & Technology, Thanjavur	2007
90	Ponnaiyah Ramajayam Institute of Science & Technology, Thanjavur	2008
91	Rajiv Gandhi National Institute of Youth Development, Sriperumbudur	2008
92	S.R.M. Institute of Science and Technology, Chennai	2002
93	Sathyabama Institute of Science and Technology, Chennai	2001
94	Saveetha Institute of Medical & Technical Sciences, Chennai	2005
95	Shanmugha Arts, Science, Technology and Research Academy, Thanjavur	2001
96	Sri Chandrasekharendra Saraswati Vishwa Mahavidyalaya, Kancheepuram	1993
97	Sri Ramachandra Medical College and Research Institute, Chennai	1994
98	St. Peter's Institute of Higher Education & Research, Chennai	2008
99	Vellore Institute of Technology, Vellore	2001
100	Vel's Institute of Science, Technology & Advanced Studies (VISTAS), Chennai	2008
101	Vel Tech Rangarajan Dr. Sagunthala R & D Institute of Science & Technology, Chennai	2008
102	Vinayaka Mission's Research Foundation, Salem	2001
	UTTAR PRADESH	
103	Bhatkhande Music Institute, Lucknow	2000

S.No.	State/ University	Year of Establishment
104	Central Institute of Higher Tibetan Studies, Varanasi	1988
105	Dayalbagh Educational Institute, Agra	1981
106	Indian Institute of Information Technology, Allahabad	2000
107	Indian Veterinary Research Institute, Izatnagar	1983
108	Jaypee Institute of Information Technology, Noida	2004
109	Nehru Gram Bharati Vishwavidyalaya, Allahabad	2008
110	Sam Higginbottom Institute of Agriculture, Technology & Sciences, Allahabad	2000
111	Shobit Institute of Engineering & Technology, Meerut	2006
112	Santosh University, Ghaziabad	2007
	UTTARAKHAND	
113	Graphic Era University, Dehradun	2008
114	Forest Research Institute, Dehradun	1991
115	Gurukula Kangri Vishwavidalaya, Haridwar	1962
116	HIHT University, Dehradun	2007
	WEST BENGAL	
117	Ramakrishna Mission Vivekananda Educational & Research Institute, Belur Math, Dist. Howrah	2005
	NCT OF DELHI	
118	Indian Agricultural Research Institute, Pusa, New Delhi	1958
119	Indian Institute of Foreign Trade, Qutub Institutional Area, New Delhi	2002
120	Indian Law Institute, Bhagwandas Road, New Delhi	2004
121	Institute of Liver and Biliary Sciences (ILBS), New Delhi	2009
122	Jamia Hamdard, Hamdard Nagar, New Delhi	1989
123	National Museum Institute of History of Art, Conservation and Musicology, Janpath, New Delhi	1989
124	National University of Educational Planning and Administration, Sro Aurbindo Marg, New Delhi	2006
125	Rashtriya Sanskrit Sansthan, Janakpuri, New Delhi	2002
126	School of Planning & Architecture, Indraprastha Estate, New Delhi	1979
127	Shri Lal Bahadur Shastri Rashtriya Sanskrit Vidyapith, Qutub Institutional Area, New Delhi	1987
128	TERI School of Advanced Studies, Lodhi Road, New Delhi	1999
	PUDUCHERRY (U.T.)	
129	Sri Balaji Vidyapeeth, Pillaiyarkuppam	2008

### **APPENDIX-II**

State-wise list of state universities which are eligible for central assistance under section 12 B of the UGC Act, 1956 as on 31.03.2013

List of State Universities which are included under Section 12(B) of the UGC Act, 1956 and are eligible to receive Central assistance (As on 31.03.2013)

S.No.	State/University
	ANDHRA PRADESH
1.	Acharya N.G.Ranga Agricultural University, Hyderabad-500 030.
2.	Andhra University, Visakhapatnam-530 003.
3.	Acharya Nagarjuna University, Nagarjuna Nagar, Guntur-522 510.
4.	Dravidian University, Kuppam-517 425.
5.	Dr. B.R. Ambedkar Open University, Jubilee Hills, Hyderabad-500 033.
6.	Jawaharlal Nehru Technological University, Hyderabad-500 072.
7.	Jawaharlal Nehru Technological University, Kakinada.
8.	Jawaharlal Nehru Technological University, Anantpur,
9.	Kakatiya University, Warangal-506 009.
10.	Mahatma Gandhi University, Panagal, Nalgonda – 500 803, Andhra Pradesh(Former name of the University was Nalgonda University)
11.	National Academy of Legal Studies & Research University, Hyderabad-500 027.
12.	Osmania University, Hyderabad-500 007.
13.	Potti Sreeramulu Telugu University, Hyderabad-500 004.
14.	Sri Krishnadevaraya University, Anantapur-515 003.
15.	Sri Padmavati Mahila Vishwavidyalayam, Tirupati-517 502.
16.	Sri Venkateswara University, Tirupati-517 507.
17.	Sri Venkateswara Institute of Medical Sciences, Tirupati – 517 507.
18.	Telangana University, Nizamabad – 503 002
19.	Yogi Vemana University, Vemanapuram, Kadapa – 516 003, AP.
	ASSAM
20.	Assam Agricultural University, Jorhat- 785 013
21.	Dibrugarh University, Dibrugarh-786 004

S.No.	State/University
22.	Gauhati University, Guwahati- 781 014
	BIHAR
23.	Babasaheb Bhimrao Ambedkar Bihar University, Muzaffarpur-842 001
24.	Bhupendra Narayan Mandal University, Madhepura –852 113.
25.	Chanakya National Law University, A. N. Sinha Institute of Social Studies Campus, Gandhi Maidan, Patna – 800 001
26.	Jai Prakash University, Chhapra –8410301.
27.	K.S.Darbhanga Sanskrit Vishwavidyalaya, Darbhanga-846 008
28.	Lalit Narayan Mithila University, Darbhanga- 846008
29.	Magadh University, Bodh Gaya824 234
30.	Patna University, Patna - 800 005
31.	Rajendra Agricultural University, Samastipur- 848 125
32.	T.M.Bhagalpur University, Bhagalpur- 812 007
33.	Veer Kunwar Singh University, Arrah- 802 301
	CHHATTISGARH
34.	Hidayatullah National Law University, Civil Lines, Raipur- 492 001.
35.	Indira Gandhi Krishi Vishwavidyalaya, Raipur- 492 006.
36.	Indira Kala Sangeet Vishwavidyalaya, Khairagarh- 491 881.
37.	Pt. Ravishankar Shukla University, Raipur-492 010
	GOA
38.	Goa University, Goa- 403 206
	GUJARAT
39.	Maharaja Krishnakumarsinji Bhavnagar University, Bhavnagar- 364 002
40.	Dharmsinh Desai University, College Road, Nadiad-387 001 (Gujarat). (converted from Deemed University to State University)
41.	Gujarat Agricultural University, Sardar Krushinagar, Banaskantha-385 506
42.	Gujarat Ayurveda University, Jamnagar-361 008.
43.	Gujarat National Law University, Attalika Avenue, Knowledge Corridor, Koba, Gandhinagar, Gujarat – 382 007.
44.	Gujarat University, Ahmedabad- 380 009
45.	Hemchandracharya North Gujarat University, P.B. No. 21, University Road, Patan-384 265
46.	Maharaja Sayajirao University of Baroda, Vadodara-390 002
47.	Sardar Patel University, Vallabh Vidyanagar-388 120
48.	Saurashtra University, Rajkot- 360 005
49.	Vir Narmad South Gujarat University, Surat-395 007

S.No.	State/University
	HARYANA
50.	Bhagat Phool Singh Mahila Vishwavidyalaya, Khanpur Kalan Sonipat, Haryana.
51.	Chaudhary Devi Lal University, Sirsa.
52.	Choudhary Charan Singh Haryana Agricultural University, Hisar-125 004
53.	Deen Bandhu Chhotu Ram University of Science & Technology, Murthal, Haryana.
54.	Pt. Bhagwat Dayal Sharma University of Health Sciences, Rohtak, Haryana.
55.	Guru Jambeshwar University of Science and Technology, Hisar, 125 001
56.	Kurukshetra University, Kurukshetra- 136 119
57.	Maharishi Dayanand University, Rohtak-124 001
58.	YMCA University of Science & Technology, Faridabad – 121 006, Haryana.
	HIMACHAL PRADESH
59.	Dr. Y.S.Parmar University of Horticulture & Forestry, Nauni- 173 230
60.	Himachal Pradesh University, Shimla-171 005
61.	Chaudhary Sarwan Kumar Himachal Pradesh Krishi Vishvavidyalaya, Palampur-176 062.
	JAMMU & KASHMIR
62.	Baba Ghulam Shah Badshah University, Rajouri Camp Office, Bye-Pass Road, Opp. Channi Himmat, Jammu.
63.	Jammu University, Jammu Tawi-180 006
64.	Kashmir University, Srinagar-190 006
65.	Sher-e-Kashmir University of Agricultural Science & Technology, Srinagar-191 121.
66.	Shri Mata Vaishno Devi University, Camp Office: 27 A/D, Gandhinagar, Jammu-180 004.
	JHARKHAND
67.	Birsa Agricultural University, Ranchi-834 006
68.	Ranchi University, Ranchi-834 001
69.	Sido Kanhu University, Dumka-814 101
70.	Vinoba Bhave University, Hazaribagh-825 301.
	KARNATAKA
71.	Bangalore University, Bangalore-560 056
72.	Davangere University, Shivagangothri, Davangere – 577 002 Karnataka.
73.	Gulbarga University, Gulbarga-585 106
74.	Kannada University, Hampi, Bellary District, Kamalapura-583 276
75.	Karnataka University, Dharwad-580 003
76.	Karnataka State Women University, Bijapur-586 101 (Karnataka).

S.No.	State/University			
77.	Kuvempu University, Shankaraghatta-577 451			
78.	Mangalore University, Mangalore-574 199			
79.	Mysore University, Mysore-570 005			
80.	National law School of India University, Bangalore-560 072			
81.	Tumkur University, 1st Floor, Dr. B.R. Ambedkar Bhavan, M.G. Road, Tumkur-572 101 (Karnataka).			
82.	University of Agricultural Sciences, Bangalore-560 065			
83.	University of Agricultural Sciences, Dharwad –580 005			
	KERALA			
84.	Calicut University, Trichy Palary, Malapuram District, Kozhikode-673 635			
85.	Cochin University of Science & Technology, Kochi-682 022			
86.	Kannur University, Kannur-670 562			
87.	Kerala Agricultural University, Thrissur-680 656			
88.	Kerala University, Thiruvananthapuram –695 034			
89.	Mahatma Gandhi University, Kottayam –686 560			
90.	Shree Sankaracharya University of Sanskrit, Kalady-683 574.			
	MADHYA PRADESH			
91.	Awadesh Pratap Singh University, Rewa-486 003			
92.	Barkatullah University, Bhopal-462 026.			
93.	Devi Ahilya Vishwavidyalaya, Indore452 001			
94.	Jawaharlal Nehru Krishi Vishwavidyalaya, Jabalpur-482 004			
95.	Jiwaji University, Gwalior-474011			
96.	M.G. Gramodaya Vishwavidyalaya, Chitrakoot-485 331, District Satna.			
97.	M.P.Bhoj (open) University, Bhopal-462 016.			
98.	National Law Institute University, Bhahdbhada Road, Barkeri Kalan, Bhopal.			
99.	Rajiv Gandhi Prodoyogiki Vishwavidyalaya, Bhopal-462 036			
100.	Rani Durgavati Vishwavidyalaya, Jabalpur-482 001.			
101.	Vikram University, Ujjain-456 010			
	MAHARASHTRA			
102.	Dr. Babasaheb Ambedkar Marathwada University, Aurangabad-431 004.			
103.	Dr. Babasaheb Ambedkar Technological University, Lonere-402 103			
104.	Dr. Punjabrao Deshmukh Krishi Vidyapeeth, Akola-444 104.			
105.	Kavi Kulguru Kalidas Sanskrit Vishwavidyalaya, Ramtek, Maharashtra.			

S.No.	State/University				
106.	Konkan Krishi Vidyapeeth, Dapoli, District Ratnagiri-415 712				
107.	Mahatma Phule Krishi Vidyapeeth, Rahuri-413 722.				
108.	Marathwada Agricultural University, Parbhani-431 402.				
109.	Mumbai University, Mumbai-400 032.				
110.	North Maharashtra University, Jalgaon-425 001.				
111.	Pune University, Pune-411 007.				
112.	Sant Gadge Baba Amravati University, Amravati-444 602.				
113.	Shivaji University, Kolhapur-416 004.				
114.	Smt. Nathibai Damodar Thackersey Women's University, Mumbai-400 020.				
115.	Swami Ramanand Teerth Marathwada University, Nanded-431 606.				
116.	Yashwant Rao Chavan Maharashtra Open University, Nashik-422 222				
117.	The Rashtrasant Tukadoji Maharaj Nagpur University, Nagpur-440 001 (M.S).				
	ORISSA				
118.	Berhampur University, Berhampur-760 007.				
119.	Fakir Mohan University, Balasore-596 019.				
120.	National law University, P.O. Box-28, Cuttack – 753 001, Orissa.				
121.	North Orissa University, Baripada, District Mayurbhanj-757 003, Bhuabaneswar.				
122.	Orissa University of Agriculture & Technology, Bhubaneswar-751 003.				
123.	Ravenshaw University, Cuttak – 753 003.				
124.	Sambalpur University, Sambalpur-768 019.				
125.	Shri Jagannath Sanskrit Vishwavidyalaya, Puri-752 003.				
126.	Utkal University, Bhubaneswar-751 004.				
127.	Veer Surendra Sai University of Technology, P.O. Burla Engineering College, Distt. Sambalpur Orissa.				
	PUNJAB				
128.	Baba Farid University of Health Sciences, Kotkapura, Faridkot-151 203.				
129.	Guru Nanak Dev University, Amritsar-143 005.				
130.	Guru Angad Dev Veterinary & Animal Sciences University, Ludhiana – 141 004.				
131.	Punjab Agricultural University, Ludhiana-141 004.				
132.	Punjabi University, Patiala-147 002.				
133.	The Rajiv Gandhi National University of Law, Patiala – 147 001				
	RAJASTHAN				
134.	Jai Narain Vyas University, Jodhpur-342 011.				

S.No.	State/University			
135.	Vardhman Mahaveer Open University, Kota-324 010.			
136.	Maharishi Dayanand Saraswati University, Ajmer-305 009.			
137.	Mohan Lal Sukhadia University, Udaipur-313 001.			
138.	National Law University, Jodhpur-342 004			
139.	Rajasthan Agricultural University, Bikaner-334 006.			
140.	Rajasthan University, Jaipur-302 004.			
141.	University of Kota, Kota (Rajasthan)			
	TAMILNADU			
142.	Alagappa University, Alagappa Nagar, Karaikudi-630 003.			
143.	Anna University, Guindy, Chennai-600 025.			
144.	Annamalai University, Annamalainagar-608 002.			
145.	Bharathiar University, Coimbatore-641 046.			
146.	Bharathidasan University, Tiruchirappalli-620 024.			
147.	Madras University, Chennai-600 005.			
148.	Madurai Kamraj University, Madurai-625 021.			
149.	Manonmaniam Sundarnar University, Thirunelveli-627 012.			
150.	Mother Teresa Women's University, Kodaikanal-624 102.			
151.	Periyar University, Salem-636 011.			
152.	Tamil University, Thanjavur-613 005.			
153.	Tamilnadu Agricultural University, Combatore-641 003.			
154.	Tamilnadu Dr. Ambedkar Law University, Chennai-600 028.			
155.	Tamilnadu Dr. M.G.R. Medical University, Anna Salai, Chennai-600 032.			
156.	Tamilnadu Veterinary & Animal Sciences University, Chennai-600 051.			
	UTTAR PRADESH			
157.	Bundelkhand University, Jhansi-284 128.			
158.	Chandra Shekhar Azad University of Agriculture & Technology, Kanpur-208 002.			
159.	Chatrapati Sahuji Maharaj Kanpur University, Kanpur-208 024.			
160.	Choudhary Charan Singh University, Meerut-250 005.			
161.	Deen Dayal Upadhyay Gorakhpur University, Gorakhpur-273 009.			
162.	Dr Ram Manohar Lohia Awadh University, Faizabad-224 001.			
163.	Dr. B.R. Ambedkar University, Agra-282 004.			
164.	Dr. Ram Manohar Lohiya National Law University, Sector -D-1, L.D.'A', Kanpur Road Scheme, Lucknow.			

S.No.	State/University				
165.	Lucknow University, Lucknow-226 007.				
166.	M.J.P.Rohilkhand University, Bareilly-243 006.				
167.	Mahatma Gandhi Kashi Vidyapeeth, Varanasi-221 002.				
168.	Narendra Deo University of Agriculture & Technology, Faizabad-224 229.				
169.	Sampurnanand Sanskrit Vishwavidyalaya, Varanasi-221 002.				
170.	Veer Bahadur Singh Purvanchal University, Jaunpur-222 002.				
	UTTARAKHAND				
171.	Doon University, Campus Office, 388/2, Indira Nagar Dehradun.				
172.	G.B. Pant University of Agriculture and Technology, Pantnagar-263 145.				
173.	Kumaun University, Nainital-263 001.				
	WEST BENGAL				
174.	Bidhan Chandra Krishi Vishwavidyalaya, Mohanpur, Nadia-741 252.				
175.	Burdwan University, Rajbati, Burdwan-713 104.				
176.	Calcutta University, Kolkata-700 073.				
177.	Jadavpur University, Calcutta-700 032.				
178.	Kalyani University, Kalyani-741 235.				
179.	North Bengal University, Raja Ram Mohanpur, Darjeeling-734 430.				
180.	Presidency University, 86/1 College Street, Kolkata – 700 073, West Bengal				
181.	Rabindra Bharati University, Kolkata-700 050.				
182.	The Bengal Engineering & Science University, Shibpur, Howrah-711 103. (converted from Deemed University to State University)				
183.	The West Bengal National University of Juridical Science, NUJS Bhava, 12 LB Block, Sector-III, Salt Lake City, Kolkata.				
184.	Vidya Sagar university, Midnapore-721 102.				
185.	West Bengal University of Technology, BF-142, Salt Lake, Kolkata-700091				
	NCT OF DELHI				
186.	Delhi Technological University, Shahbad Daultapur, Bawana Road, Delhi (State University)				
187.	Guru Gobind Sigh Indraprastha Vishwavidyalaya, Kashmere Gate, Delhi-110 006				
188.	Indraprastha Institute of Information Technology, Near Govindpuri Metro Station, Okhla Industrial Estate, Phase –III, New Delhi-110020.				
189.	National Law University, Sector, 14, Dwarka, New Delhi.				
190.	Bharat Ratna Dr. B.R. Ambedkar University, IIT Campus, Plot No. 13, Sector – 9, Dwarka, New Delhi – 110 075				
	NCT OF CHANDIGARH				
191.	Punjab University, Chandigarh-160 014.				

### **APPENDIX-III**

#### All India Growth of Students Enrolment: 1984-85 TO 2012-13

Year	Total Enrolment	Increase over the preceding year	Percentage
1984-85	3404096	96447	2.9
1985-86	3605029	200933	5.9
1986-87	3757158	152129	4.2
1987-88	4020159	263001	7.0
1988-89	4285489	265330	6.6
1989-90	4602680	317191	7.4
1990-91	4924868	322188	7.0
1991-92	5265886	341018	6.9
1992-93	5534966	532939	5.6
1993-94	5817249	282283	5.1
1994-95	6113929	296680	5.1
1995-96	6574005	460076	7.5
1996-97	6842598	268593	4.1
1997-98	7260418	417820	6.1
1998-99	7705520	445102	6.1
1999-2000	8050607	345087	4.5
2000-01	8399443	348836	4.3
2001-02	8964680	565237	6.7
2002-03	9516773	552093	6.2
2003-04	10201981	685208	7.2
2004-05	11038543	836562	8.2
2005-06	12043050	1004507	9.1
2006-07	13163054	1120004	9.3
2007-08	14400381	1237327	9.4
2008-09	15768417	1368036	9.5
2009 -10	17243352	1474935	9.4
2010-11	18670050	1426698	8.3
2011-12*	20327478	1657428	8.9
2012-13*	21501154	1173676	5.8

<sup>\*</sup>Provisional Figures

**Coverage:** Figures of students enrolment pertain to regular courses in Universities and Colleges (excluding Polytechnics, other diploma awarding Institutions & Nonformal system of Higher Education.)

## **APPENDIX-IV**

## State-wise Students Enrolment\* in Universities and Colleges : 2012-2013

S.No	State/U.T	Total Enrolment	Women enrolment	Percentage to Women
1	Andhra Pradesh	2014324	801091	39.77
2	Arunachal Pradesh	20495	7599	37.08
3	Assam	304471	146833	48.23
4	Bihar	1033946	398408	38.53
5	Chhattisgarh	385939	143379	37.15
6	Delhi	298724	138480	46.36
7	Goa	27792	16760	60.31
8	Gujarat	1126391	490478	43.54
9	Haryana	514755	223118	43.34
10	Himachal Pradesh	147646	74812	50.67
11	Jammu & Kashmir	213161	102154	47.92
12	Jharkhand	440437	177383	40.27
13	Karnataka	1074652	502941	46.80
14	Kerala	512445	298430	58.24
15	Madhya Pradesh	1191799	448834	37.66
16	Maharashtra	2457257	1076786	43.82
17	Manipur	50589	23202	45.86
18	Meghalaya	47224	25414	53.82
19	Mizoram	16901	8082	47.82
20	Nagaland	23611	11948	50.60
21	Orissa	587083	240433	40.95
22	Punjab	519650	257274	49.51
23	Rajasthan	1350685	530550	39.28
24	Sikkim	12241	5008	40.91
25	Tamil Nadu	2038682	1002956	49.20
26	Tripura	46224	20079	43.44
27	Uttar Pradesh	3365847	1428778	42.45

S.No	State/U.T	Total Enrolment	Women enrolment	Percentage to Women
28	Uttaranchal	306221	135014	44.09
29	West Bengal	1242786	506391	40.75
30	A & N Island	4151	2387	57.50
31	Chandigarh	67235	33867	50.37
32	D & N Haveli	2120	996	46.98
33	Daman & Diu	949	561	59.11
34	Lakshadweep	429	175	40.79
35	Puducherry	54292	25802	47.52
	Total	21501154	9306403	43.28

<sup>\*</sup> Provisional

#### **APPENDIX-V**

## Level-wise Enrolment\* of Students : University Teaching Departments/ University Colleges & Affiliated Colleges : 2012-2013

S.No.	Level	University Deptts./ University Colleges	Total Affiliated Colleges	Percentage in (% to Grand Total)	Affiliated Colleges
1	Graduate	1939170	16530509	16530509 18469679 (85.90)	
2	Post-Graduate	722023	1889643	2611666 (12.15)	72.35
3	Research	139079	41495	180574 (0.84)	22.98
4	Diploma / Certificate	143724	95511	239235 (1.11)	39.92
	Grand Total	2943996 18557158 21501154 (100.00)			86.31

<sup>\*</sup> Provisional

Note: Research includes M.Phil and PhD

#### **APPENDIX-VI**

Students Enrolment: Facility-wise\*: 2012-2013

S.No.	Faculty	Total Enrolment	Percentage to Total
1	Arts	8157308	37.94
2	Science	3992007	18.56
3	Commerce/Management	3762003	17.50
4	Education	741905	3.45
5	Engineering / Technology	3333165	15.50
6	Medicine	752277	3.50
7	Agriculture	103013	0.48
8	Veterinary Science	29325	0.14
9	Law	400815	1.86
10	Others	229336	1.07
	Total	21501154	100.00

<sup>\*</sup> Provisional

Arts include Humanities, Social Sciences, Languages etc.

Science includes Home-Science, Computer Science and Computer Application etc.

Education includes Shiksha Shastri, Shiksha Acharya, Vidya Varidhi, Vachaspati etc.

Engineering & Technology includes Agricultural Engineering & Technology, Dairy Technology and Architecture etc.

**Medicine** includes Ayurveda, Dentistry, Homeopathy, Nursing, Pharmacy, Public Health/Social Preventive Medicine, Unani, Tibbia, Physiotherapy, Naturotherapy, Occupational Therapy and Siddha Medicine etc.

Agriculture includes Horticulture, Sericulture & Forestry etc.

Veterinary Science includes Fisheries, Dairy Science, Animal Science etc.

Others includes Library and Information Science, Music, Performing / Visual Arts, Journalism & Mass Communication, Physical Education and Social Work etc.

### **APPENDIX-VII**

## State-wise Number of Colleges During the Year 2011-2012 and Increase in Number of Colleges from 2008-2009 to 2012-2013

S.No.	State/Union Terriotory	2008-2009 (UC+AC)	2009-2010 (UC+AC)	2010-2011* (UC+AC)	2011-2012* (UC+AC)	2012-13* (UC+AC)	Increase during 2008-2009 to 2012-13
1.	Andhra Pradesh	3648	3985	4066	4550	4881	1233
2.	Arunachal Pradesh	16	16	16	17	17	1
3.	Assam	481	486	507	507	571	90
4.	Bihar	671	653	653	706	695	24
5.	Chattisgarh	508	619	641	681	696	188
6.	Goa	46	54	54	60	60	14
7.	Gujarat	1420	1818	1836	1849	2020	600
8.	Haryana	851	850	902	976	992	141
9.	Himachal Pradesh	270	309	344	348	349	79
10.	Jammu & Kashmir	260	322	322	314	362	102
11.	Jharkhand	188	224	231	231	239	51
12.	Karnataka	2765	2924	3078	3370	3454	689
13.	Kerala	947	928	1063	1063	1250	303
14.	Madhya Pradesh	1871	2008	2236	2364	2406	535
15.	Maharashtra	3849	4329	4631	4836	4862	1013
16.	Manipur	75	76	76	80	85	10
17.	Meghalaya	64	64	64	69	69	5
18.	Mizoram	28	28	28	28	28	0
19.	Nagaland	51	54	55	58	60	9
20.	Orissa	840	1076	1100	1117	1134	294
21.	Punjab	569	853	852	978	1004	435
22.	Rajasthan	1456	2347	2412	2753	2791	1335
23.	Sikkam	13	14	15	15	15	2
24.	Tamil Nadu	1337	2204	2267	2410	2605	1268
25.	Tripura	32	33	39	40	47	15

S.No.	State/Union Terriotory	2008-2009 (UC+AC)	2009-2010 (UC+AC)	2010-2011* (UC+AC)	2011-2012* (UC+AC)	2012-13* (UC+AC)	Increase during 2008-2009 to 2012-13
26.	Uttar Pradesh	2181	3818	3859	4440	4787	2606
27.	Uttrakhand	279	360	360	413	413	134
28.	West Bengal	889	841	889	896	942	53
29.	A & N Islands	4	6	6	6	6	2
30.	Chandigarh	21	25	25	27	27	6
31.	Lakshdweep	1	3	3	3	3	2
32.	Daman & Diu	4	3	4	4	4	0
33.	Delhi	234	240	240	240	240	6
34.	D & N Haveli	3	4	4	4	4	1
35.	Puducherry	82	86	86	86	86	4
	Total	25954	31660	32964	35539	37204	11250

<sup>\*</sup> Provisional; UC : University Colleges; AC-Affiliated Colleges

### **APPENDIX-VIII**

## Number and Distribution of Teaching Staff by Designation - in Universities and University Colleges\*\*: 2012-2013

Year	Professors*	Readers/Associate Prefessors/Lecturer (Selection Grade)	Lecturers (Senior Scale)	Assistant Professors/ Lecturers	Tutor/ Demonstrators	Total
2012-13	28587 (17.22)	39251 (23.65)	18348 (11.06)	72348 (43.59)	7430 (4.48)	165964 (100.00)

<sup>\*</sup> Includes Principals and Senior Teachers who are equivalent to Professors.

Note: (a) Figures in parentheses indicate the percentage of the cadres to the total staff.

(b) Part-time / Adhoc / Contract / Visiting Teachers / Physical Training Instructors are included under Assistant Professors / Lecturers.

<sup>\*\*</sup> Provisional

#### **APPENDIX-IX**

## Number and Distribution of Teaching Staff by Designation - in Affiliated Colleges\*\*: 2012-2013

Year	Professors*	Readers/Associate Professors/Lecturer (selection grade)	Lecturers (Senior Scale)	Assistant Professors/ Lecturers	Tutor/ Demonstrators	Total
2012-13	56667 (7.21)	177733 (22.62)	91386 (11.63)	441070 (56.12)	19019 (2.42)	785875 (100.00)

<sup>\*</sup> Includes Principals and Senior Teachers who are equivalent to Professors.

**Note:** (a) Figures in parentheses indicate the percentage of the cadres to the total staff.

(b) Part-time / Adhoc / Contract / Visiting Teachers / Physical Training Instructors are included under Assistant Professors / Lecturers.

<sup>\*\*</sup> Provisional

#### **APPENDIX-X**

## Faculty-wise Number of M.Phil. & Doctorate Degrees (Ph.D.) Awarded in 2010-11 & 2011-2012

S.No.	Faculty	2010-2011		2011-2012*	
		M.Phil	Ph.D.	M.Phil	Ph.D.
01	Arts	4739	4998	5843	5642
02	Science	4449	5271	3874	5607
03	Commerce/Management	1549	1259	1780	1305
04	Education	483	645	520	617
05	Engineering / Technology	46	1682	38	2098
06	Medicine	47	601	137	617
07	Agriculture	75	586	96	564
08	Veterinary Science	24	162	19	194
09	Law	17	223	42	159
10	Others	1045	666	1342	828
	Total	12474	16093	13691	17631

<sup>\*</sup>Provisional figures.

Arts includes Humanities, Social Science, Languages etc.

Science includes Home-Science, Computer Science and Computer Application.

Education includes Vidya Varidhi, Vachaspati

**Medicine** includes Ayurveda, Dentistry, Homeopathy, Nursing, Pharmacy, Public Health/Social Preventive Medicine, Unani, Tibbia, Physiotherapy, Occupational Therapy and Siddha Medicine etc.

Others includes Library and Information Science, Music, Performing/Visual Arts, Journalism & Mass Communication, Physical Education and Social Work etc.

Note: The data for the years 2010-11 and 2011-12 is based on the responses of 400 and 452 universities/university level institutions respectively.

#### **APPENDIX-XI**

Women Enrolment: Faculty-wise\*: 2012-2013

SI.No.	Faculty	Women Enrolment	Percentage of Total Women Enrolment
1	Arts	3969715	42.66
2	Science	1775319	19.07
3	Commerce/Management	1504335	16.16
4	Education	442656	4.76
5	Engineering / Technology	982277	10.55
6	Medicine	391057	4.20
7	Agriculture	27812	0.30
8	Veterinary Science	8073	0.09
9	Law	115296	1.24
10	Others	89863	0.97
	Total	9306403	100.00

<sup>\*</sup>Provisional

Arts includes Humanities, Social Sciences, Languages etc..

Science includes Home-Science, Computer Science and Computer Application etc.

Education includes Shiksha Shastri, Shiksha Acharya, Vidya Varidhi, Vachaspati etc.

Engineering & Technology includes Agricultural Engineering & Technology, Dairy Technology and Architecture etc.

**Medicine** includes Ayurveda, Dentistry, Homeopathy, Nursing, Pharmacy, Public Health/Social Preventive Medicine, Unani, Tibbia, Physiotherapy, Naturotherapy, Occupational Therapy and Siddha Medicine etc.

Agriculture includes Horticulture, Sericulture & Forestry etc.

Veterinary Science includes Fisheries, Dairy Science, Animal Science etc.

Others includes Library and Information Science, Music, Performing / Visual Arts, Journalism & Mass Communication, Physical Education and Social Work etc.

### **APPENDIX-XII**

## Number of Women Colleges from 1997-1998 to 2012-2013

Year	Number of Women Colleges
1997-1998	1260
1998-1999	1359
1999-2000	1503
2000-2001	1578
2001-2002	1756
2002-2003	1824
2003-2004	1871
2004-2005	1977
2005-2006	2071
2006-2007	2208
2007-2008	2360
2008-2009	2565
2009-2010	3612
2010-2011*	3982
2011-2012 *	4266
2012-2013*	4386

<sup>\*</sup>Provisional and includes Nursing colleges

#### **APPENDIX-XIII**

## List of 24 Deemed Universities which are Receiving Plan, Non-plan and Fixed Maintenance Grant from the UGC (2012-2013)

	PLAN AND NON PLAN (100% MAINTENANCE GRANT)
1.	Avinashilingam Institute for Home Science and Higher Education for Women, Coimbatore – 641 043 (Tamil Nadu)
2.	Dayalbagh Educational Institute, Dayalbagh, Agra – 282 005 (Uttar Pradesh)
3.	Gandhigram Rural Institute, Gandhigram, Dindigul – 624 302 (Tamil Nadu)
4.	Gujarat Vidyapeeth, Ashram Road, Ahmedabad – 380 014 (Gujarat)
5.	*Gurukul Kangri Vishwavidyalaya, Hardiwar – 249 404 (Uttaranchal)**
6.	Rashtriya Sanskrit Vidyapeeth, Tirupati – 517 507 (Andhra Pradesh)
7.	Shri Lal Bahadur Shastri Rashtriya Sanskrit Vidyapeeth, Katwaria Sarai, New Mehrauli Road, Qutub Institutional Area, New Delhi – 110 016
8.	Tata Institute of Social Sciences, Sion Trombay Road, Deonar, Mumbai – 400 088 (Maharashtra)
	PLAN AND FIXED MAINTENANCE GRANT
9.	Jamia Hamdard, Hamdard Nagar, New Delhi – 110 062
10.	*Sri Chandrasekharendra Saraswathi Vishwa Mahavidyalaya, Enathur, Kanchipuram – 631 552 (Tamil Nadu)
	PLAN GRANT ONLY
11.	Banasthali Vidyapeeth, P.O. Banasthali Vidyapith – 304 022 (Rajasthan)
12.	*Birla Institute of Technology and Science, Pilani Vidya Vihar,— 333 031 (Rajasthan)
13.	*Birla Institute of Technology, Mesra, Ranchi – 835 215 (Jharkhand)
14.	Central Institute of Higher Tibetan Studies, Sarnath, Varanasi – 221 007 (Uttar Pradesh)
15.	Deccan College Post Graduate and Research Institute, Pune – 411 006 (Maharashtra)
16.	Gokhale Institute of Politics & Economics, Shivajinagar Deccan Gymkhana, BMCC Road, Pune – 411 006 (Maharashtra)
17.	Institute of Chemical Technology, Nathalal Parekh Marg, Matunga, Mumbai – 400 019 (Maharashtra).
18.	Jain Vishva Bharati Institute, Ladnun – 341 306 (Rajasthan)
19.	Sri Sathya Sai Institute of Higher Learning, Prasanthi Nilyam - 515134, Anantapur District(Andhra Pradesh)
20.	*Tilak Maharashtra Vidyapeeth, Vidyapeeth Bhavan, Gultekadi, Pune – 411 037 (Maharashtra)**
21.	*Thapar Institute of Engineering & Technology, Thapar Technology Campus, P.B. No.32, Patiala – 147004 (Punjab)
22.	Chennai Mathematical Institute, H1 SIPCOT IT Park, Padur Post, Siruseri – 603 103 (Tamil Nadu) [Received One Time Special Grant during XI Plan period]
23.	Indian Law Institute, Bhagwan Das Road, New Delhi – 110 001 [Received One Time Special Grant during XI Plan period]
24.	Rama Krishna Mission Vivekananda Educational & Research Institute, Belur Math, Howrah, West Bengal – 711 202 [Received One Time Special Grant during XI Plan period]

<sup>\*</sup>The UGC had not decided XI Plan Allocation to above six Deemed to be Universities as Moderation Committee has noted that some of the DUs are getting Plan Grant from the UGC and are offering self-financing courses. However some ad-hoc grant was sanctioned to them during XI Plan period. The Commission has constituted a Committee to develop a clear policy for funding of Deemed to be Universities. XII Plan Allocation has also not been made to these six DUs.

<sup>\*\*</sup>The Commission in its meeting held on 22.12.2011 and 13.02.2012 has decided not to sanction General Development Grant to DUs coming under category "c" of Tandon Committee.

### **APPENDIX-XIV**

## List of Delhi Colleges & Hostel and BHU Colleges Getting Maintenance Grants from UGC: 2012-2013

A. L	A. LIST OF DELHI COLLEGES BEING ASSISTED BY UGC				
Categ	Category 1: Delhi University Maintained Colleges (100% Maintenance Grant by UGC)				
1.	College of Vocational Studies				
2.	Deshbandhu College (Day)*				
3.	Dyal Singh College (Day)				
4.	Kirori Mal College*				
5.	Miranda House*				
6.	Ram Lal Anand College (Day)				
Categ	ory 2: Evening Colleges (100% Maintenance Grant by UGC)				
7.	Dyal Singh College (University Maintained)				
8.	Ramamnujan College (University Maintained)				
9.	Moti Lal Nehru College (Delhi Admn.)				
10.	P.G.D.A.V. College (Trust)				
11.	Ram Lal Anand College (University Maintained)				
12.	Shaheed Bhagat Singh College (Delhi Admn)				
13.	Shyam Lal College (Delhi Admn)				
14.	Satyawati Co-Educational College (Delhi Admn)				
15.	Sri Aurbindo College (Delhi Admn)				
16.	Zakir Hussain PG College (Trust)				
Categ	ory 3: Delhi Administration Colleges (95% Maintenance Grant by UGC and 5% by Delhi Administration)				
17.	Bharati College				
18.	Delhi College of Arts & Commerce				
19.	Vivekanand College				
20.	Gargi College*				
21.	Kalindi College*				
22.	Kamla Nehru College*				
23.	Lakshmi Bai College*				
24.	Maitreyi College*				

25.	Moti Lal Nehru College (Day)*
26.	Rajdhani College*
27.	Satyawati Co-Educational College (Day)*
28.	Shaheed Bhagat Singh College (Day)*
29.	Shivaji College*
30.	Shyama Prasad Mukherjee College for Women*
31.	Sri Arubindo College (Day)*
32.	Swami Shardhanand College*
Categ	ory 4: Trust Colleges (95% Maintenance Grant by UGC and 5% by Trust)
33.	Shri Guru Gobind Singh College of Commerce
34.	Institute of Home Economics
35.	Lady Irwin College
36.	Shri Ram College of Commerce
37.	St. Stephen's College
38.	Zakir Hussain College (Day)
39.	Atma Ram Sanatan Dharma College*
40.	Daulat Ram College*
41.	Hans Raj College*
42.	Hindu College*
43.	Indraprastha College for Women*
44.	Janki Devi Memorial College*
45.	Jesus & Mary College*
46.	Lady Shri Ram College for Women*
47.	Mata Sundri College for Women*
48.	P.G.D.A.V. College (Day)*
49.	Ramjas College*
50.	Shyam Lal College (Day)*
51.	S.G.T.B. Khalsa College (Day)*
52.	Sri Guru Nanak Dev Khalsa College
53.	Sri Venkateswara College*
B. LI	ST OF HOSTELS OF DELHI COLLEGES BEING ASSISTED BY UGC
1.	Daulat Ram College
2.	Hans Raj College
3.	Hindu College

4.	I.P. College for Women
5.	Kirori Mal College
6.	Lady Shri Ram College for Women
7.	Lady Irwin College
8.	Miranda House
9.	Ramjas College
10.	St. Stephen's College
11.	Shri Ram College of Commerce
12.	Zakir Hussain College (Day)
C. LI	ST OF BHU COLLEGES GETTING MAINTENANCE GRANT FROM UGC
1.	Arya Mahila Degree College, Varanasi (U.P.)
2.	D.A.V. Degree College, Varanasi (U.P.)
3.	Vasanta Kanya Mahavidyalaya, Kamachha, Varanasi (U.P.)
4.	Vasanta College for Women, Rajghat Fort, Varanasi (U.P.)
D. LI	ST OF DELHI GOVT. COLLEGES GETTING ONLY PLAN GRANTS FROM UGC
1.	Acharya Narendra Dev College
2.	Bhagini Nivedita College
3.	Bhaskaracharya College of Applied Science
4.	Keshav Mahavidyalaya
5.	Shaheed Raj Guru College of Applied Science for Women
6.	Maharaja Agrasen College
7.	Bhim Rao Ambedkar College
8.	Durgabai Deshmukh College of Special Education
9.	Deen Dayal Upadhyaya College
10.	Aditi Mahavidyalaya
11.	Sukhdev College for applied Sciences

<sup>\*</sup> Extended Colleges having enrolment 1000 and above receive 100% maintenance grant and 95%, if the enrolment is less than 1000 students.

## **APPENDIX-XV**

## State-wise List of Approved 427 Autonomous Colleges as on 31.03.2013

S.No.	Name of State / University	No. of Autonomous Colleges
	ANDHRA PRADESH	
1.	Andhra University	15
2.	Achraya Nagarjuna University	13
3.	Osmania University	18
4.	Sri Krishnadevarya University	01
5.	Kakatiya University	02
6.	Jawaharwarlal Nehru Technological University, Hyderabad	04
7.	Jawaharwarlal Nehru Technological University, Anantpur	06
8.	Jawahararlal Nehru Technological University, Kakinda, A.P.	05
9.	Sri Venkateswara University, Tirupathi	03
10.	Krishna University, Machilipatnam	02
11.	Rayalaseema University, Kurnool	03
	SUB TOTAL	72
	CHHATTISGARH	
1.	Guru Ghasidas University	04
2.	Pt. Ravi Shankar University	06
	SUB TOTAL	10
	GUJARAT	
1.	Bhavnagar University	01
2.	Saurashtra University, Rajkot	01
	SUB TOTAL	02
	HIMACHAL PRADESH	
1.	Himachal University	05
	SUB TOTAL	05
	JHARKHAND	
1.	Rachi University	05
	SUB TOTAL	05

S.No.	Name of State / University	No. of Autonomous Colleges
	NAGALAND	
1.	Nagaland University	01
	SUB TOTAL	01
	KARNATAKA	
1.	Banglore University	11
2.	Mysore University	07
3.	Mangalore University	07
4.	Karnataka University	02
5.	Kuvempu University	02
6.	Visvesvaraya Technological University	17
7.	Rani Channamma University, Belgaum	02
8.	Davangere University	01
	SUB TOTAL	49
	MADHYA PRADESH	
1.	A.P. Singh University	04
2.	Barkatullah University	06
3.	Devi Ahilya University	08
4.	Dr. Hari Singh Gaur University	03
5.	Jiwaji University	03
6.	Rani Durgawati University	07
7.	Vikram University	02
8.	Rajiv Gandhi Proudhogiki Viswavidyalaya, Bhopal	01
	SUB TOTAL	34
	MAHARASTRA	
1.	S.N.D.T. Women's University	01
2.	Dr. Babasaheb Ambedkar University	02
3.	Shivaji University	03
4.	Pune University	05
5.	Swami Ramanand Teerth Marathwada University	02
6.	University of Mumbai	06
7.	Sant Gadge Baba Amravati University	04
8.	Rashtrasant Tukdoji Maharaj, Nagpur Univ.	03
	SUB TOTAL	26

S.No.	Name of State / University	No. of Autonomous Colleges
	ORISSA	
1.	Bherhampur University	06
2.	Sambalpur University	08
3.	Utkal University	16
4.	North Orissa University	03
5.	Fakir Mohan University	02
6.	Biju Patnaik University of Technology	02
	SUB TOTAL	37
	RAJASTHAN	
1.	University of Rajasthan	02
2.	Jai Narain Vyas University (Jodhpur)	01
	SUB TOTAL	03
	TAMIL NADU	
1.	Bharthiar University	21
2.	Bharathidasan University	21
3.	Mother Teresa Women's University	02
4.	Madras University	25
5.	Madurai Kamraj University	25
6.	Manonmaniam Sundaranar Univ.	08
7.	Periyar University	05
8.	Alagappa University	01
9.	Anna University	29
10.	Thiruvalluvar University	08
11.	Tamil Nadu State Physical Education & Sport University	01
12.	Tamil Nadu Teacher Edu. Univ., Chennai	07
	SUB TOTAL	153
	PONDICHERY	
1.	Pondichery University	02
	SUB TOTAL	02
	UTTAR PRADESH	
1.	Allahabad University	01
2.	U.P. Technical Univ, Lucknow	01
3.	V.B.S. Purvanchal University, Jaunpur	01

S.No.	Name of State / University	No. of Autonomous Colleges
4.	University of Lucknow	01
5.	Mahatama Gandhi Kashi Vidyapeeth Varanasi	01
6.	Dr. Bhim Rao Ambedkar University, Agra	01
7.	Gautam Buddh Technical Univ, Lucknow	05
	SUB TOTAL	11
	WEST BENGAL	
1.	Calcutta University	04
2.	West Bengal University of Technology, Kolkata	03
	SUB TOTAL	07
	UTTRAKHAND	
1.	H.N.B. Garhwal University, Srinagar	01
2.	Uttarakhand Technical University, Dehradun, Uttrakhand	03
	SUB TOTAL	04
	BIHAR	
1.	B.N. Mandal University, Madhipura	01
	SUB TOTAL	01
	PUNJAB	
1.	Punjabi University, Patiala	01
2.	Punjab Technical University, Jaladhar	01
3.	Punjab University, Chandigarh	01
	SUB TOTAL	03
	JAMMU & KASHMIR	
1.	University of Jammu	01
2.	University of Kashmir	01
	SUB TOTAL	02
	TOTAL	427

No. of States : 19
No. of Universities : 80
No. of Colleges : 427

## **APPENDIX-XVI**

## State-wise List of Academic Staff Colleges: 2012-2013

S.No.	State / University
	ANDHRA PRADESH
1)	Andhra University, Waltair, Vishakhapatnam
2)	University of Hyderabad, Hyderabad
3)	Osmania University, Hyderabad
4)	Sri Venkateshwara University, Tirupati
5)	Jawaharlal Nehru Technological University, Hyderabad
6)	Maulana Azad National Urdu University, Hyderabad
	ASSAM
7)	Gauhati University, Gopinath Bardoloi Nagar Guwahati
	BIHAR
8)	B.R.A. Bihar University, Muzaffarpur, Bihar
9)	Patna University, Bari Path,Dariyapur,Patna
	CHATTISGARH
10)	Pt. Ravishankar Shukla University, Raipur
11)	Guru Ghasidas University GGU Campus,Bilaspur
	DELHI
12)	University of Delhi, Delhi
13)	Jamia Millia Islamia, New Delhi
14)	Jawaharlal Nehru University,New Delhi
	GOA
15)	Goa University, Teleigao Plateau ,Goa
	GUJARAT
16)	Gujarat University,Nairangpura,Ahmedabad
17)	Saurashtra University ,Rajkot
18)	Sardal Patel University, Vallabh Vidyanagar
	HARYANA
19)	Kurukshetra University,Kurukshetra

S.No.	State / University
20)	BPS Mahila Vishwavidyalaya, Sonipat
21)	Guru Jambheswar University of Science & Technology, Hisar
	HIMANCHAL PRADESH
22)	Himachal Pradesh University, Shimla
	JHARKHAND
23)	Ranchi University, Morabadi Campus, Ranchi
	JAMMU AND KASHMIR
24)	University of Jammu, Jammu
25)	University of Kashmir, Hazarat Bal, Srinagar
	KARNATAKA
26)	Bangalore University ,Bangalore
27)	Karnatak University ,Dharwad
28)	University of Mysore, Mysore
	KERALA
29)	University of Calicut, Calicut
30)	University of Kerala,, Kariavattom
31)	Kannur University, Kannur
	MADHYA PRADESH
32)	Devi Ahilya Vishwavidyalaya, Indore
33)	Dr. H.S. Gour Vishwavidyalaya, Sagar
34)	Rani Durgawati vishwavidyalaya, Jabalpur
35)	Laxmibai National Institute of Physical Education, Gwalior
	MAHARASTRA
36)	Dr. B.A. Marathwada University, Aurangabad
37)	University of Mumbai, Vidya Nagari, Mumbai
38)	Nagpur University, Amba Vihar ,Nagpur
39)	University of Pune, Ganesh Khind, Pune
40)	Sant Gadge Baba Amravati University, Amravati
	MANIPUR
41)	Manipur University, Canchipur , Imphal
	MEGHALAYA
42)	North-Eastern Hill University, Shillong

S.No.	State / University
	MIZORAM
43)	Mizom University, Aizawl
	ORISSA
44)	Utkal University, Vani Vihar, Bhubaneshwar
45)	Sambalpur University, Jyoti Vihar, Sambalpur
	PUDUCHERRY
46)	Pondicherry University, Lawspet, Pondicherry
	PUNJAB
47)	Guru Nanak Dev University, Amritsar
48)	Panjab University, Chandigarh
49)	Punjabi University Patiala
	RAJASTHAN
50)	Jai Narayan Vyas University, Jodhpur
51)	University of Rajasthan, Jaipur
52)	Maharshi Dayanand Saraswati University, Ajmer
	TAMIL NADU
53)	Bharathiar University, Coimbatore
54)	Bharathidasan University, Tiruchirapalli
55)	University of Madras, Chepauk, Chennai
56)	Madurai Kamaraj University,Palkalai Nagar, Madurai
	UTTAR PRADESH
57)	Aligarh Muslim University, Aligarh
58)	University of Allahabad, Allahabad
59)	Banaras Hindu University, Varanasi
60)	D.D.U. Gorakhpur University,Gorakhpur
61)	University of Lucknow, Lucknow
	UTTARANCHAL
62)	Kumaun University, Nainital
	WEST BENGAL
63)	University of Burdwan , Burdwan
64)	University of Calcutta, Calcutta
65)	Jadavpur University, Calcutta
66)	North Bengal University Siliguri ,Darjeeling

## **APPENDIX-XVII**

## List of UGC-NET Subjects: 2012-2013

S.No.	Subject Code	Name of the Subject
1	01	Economics
2	02	Political Science
3	03	Philosophy
4	04	Psychology
5	05	Sociology
6	06	History
7	07	Anthropology
8	08	Commerce
9	09	Education
10	10	Social Work
11	11	Defence and Strategic Studies
12	12	Home Science
13	14	Public Administration
14	15	Population Studies
15	16	Music
16	17	Management
17	18	Maithili
18	19	Bengali
19	20	Hindi
20	21	Kannada
21	22	Malayalam
22	23	Oriya
23	24	Punjabi
24	25	Sanskrit
25	26	Tamil
26	27	Telugu

S.No.	Subject Code	Name of the Subject
27	28	Urdu
28	29	Arabic
29	30	English
30	31	Linguistics
31	32	Chinese
32	33	Dogri
33	34	Nepali
34	35	Manipuri
35	36	Assamese
36	37	Gujarati
37	38	Marathi
38	39	French
39	40	Spanish
40	41	Russian
41	42	Persian
42	43	Rajasthani
43	44	German
44	45	Japanese
45	46	Adult Education/Continuing Education/Andragogy/Non-Formal Education
46	47	Physical Education
47	49	Arab Culture and Islamic Studies
48	50	Indian Culture
49	55	Labour Welfare/Personnel Management/Industrial Relations/Labour and Social Welfare/Human Resource Management
50	58	Law
51	59	Library and Information Science
52	60	Buddhist, Jaina, Gandhian and Peace Studies
53	62	Comparative Study of Religious
54	63	Mass Communication and Journalism
55	65	Performing Arts - Dance/Drama/Theatre
56	66	Museology & Conservation
57	67	Archaeology
58	68	Criminology

S.No.	Subject Code	Name of the Subject						
59	70	Tribal and Regional Language/Literature						
60	71	Folk Literature						
61	72	Comparative Literature						
62	73	anskrit Traditional Subjects (including Jyotisha/Sidhanta Jyotisha/Navya Vyakarna/Vyakarna/Mimamsa/Navya Nyaya/Sankhya nga/Tulanatmaka Darsana/Shukla Yajurveda/Madhva Vedanta/Dharma Sastra/Sahitya/Purana-itihasa/Agama/Advaita ndanta).						
63	74	Women Studies						
64	79	Visual Arts (including Drawing & Painting/Sculpture/Graphics/ Applied Art/History of Art)						
65	80	Geography						
66	81	Social Medicine & Community Health						
67	82	Forensic Science						
68	83	Pali						
69	84	Kashmiri						
70	85	Konkani						
71	87	Computer Science and Applications						
72	88	Electronic Science						
73	89	Environmental Science						
74	90	International and Area Studies						
75	91	Prakrit						
76	92	Human Rights and Duties						
77	93	Tourism Administration and Management						
78	94	Bodo						

### **APPENDIX-XVIII**

## List of Science Subjects covered under the Joint CSIR-UGC NET (2012-2013)

S.No	Subject
1.	Chemical Sciences
2.	Earth, Atmospheric, Ocean & Planetary Sciences
3.	Life Sciences
4.	Mathematical Sciences
5.	Physical Sciences

## **APPENDIX-XIX**

## List of Coordinating Institutions for UGC-NET 2012-2013

Centre Code	Name of the Centres
01	Aligarh Muslim University, Aligarh – 202 002
02	University of Allahabad, Allahabad – 211 002
03	Andhra University, Visakhapatnam – 530 003
04	Rajiv Gandhi University, Itanagar – 791 111
05	Banaras Hindu University, Varanasi – 221 005
06	Bangalore University, Bangalore – 560 056
07	M.P. Bhoj Open University,Govindpura, Bhopal – 462023
08	Berhampur University, Berhampur – 760 007
09	Bharathiar University, Coimbatore – 641 046
10	Bharathidasan University, Tiruchirapalli – 620 024
11	University of Burdwan, Burdwan – 713 104
12	University of Calcutta, Kolkata – 700 073
13	University of Calicut, Kozhikode – 673 635
14	Ch. Charan Singh University, Meerut – 250 005
15	Chhatrapati Shahu Ji Maharaj University, Kanpur – 208 024
16	Cochin University of Science and Technology, Kochi – 682 022
17	Guru Gobind Singh Indraprastha University, New Delhi- 110075 (for June 2012 UGC-NET)
18	Kirori Mal College, University of Delhi – 110007 (for December 2012 UGC-NET)
19	Devi Ahilya Vishwavidyalaya , Indore – 452 001
20	Dr. B. S. A. Marathwada University, Aurangabad – 431 004
21	Gauhati University, Guwahati – 781 014

Centre Code	Name of the Centres
22	Goa University, Goa – 403 203
23	Deendayal Upadhyaya Gorakhpur University, Gorakhpur–273 009
24	Gujarat University, Ahmedabad – 380 009
25	Gulbarga University, Gulbarga – 585 106
26	Guru Nanak Dev University, Amritsar – 143 005
27	Himachal Pradesh University, Shimla – 171 005
28	University of Jammu, Jammu (Tawi) – 180 006.
29	Jai Narain Vyas University, Jodhpur – 342 001
30	Jiwaji University, Gwalior – 474 011
31	Karnatak University, Dharwad – 580 003
32	University of Kashmir, Srinagar – 190 006
33	University of Kerala, Thiruvananthapuram – 695 034
34	Kurukshetra University, Kurukshetra – 132 119
35	University of Lucknow, Lucknow – 226 007
36	M.S. University of Baroda, Vadodara – 390 002
37	University of Madras, Chennai – 600 005
38	Madurai Kamraj University, Madurai – 625 021
39	Mangalore University, Mangalore – 574 199
40	Manipur University, Imphal – 795 003
41	Mohanlal Sukhadia University, Udaipur – 313 001
42	University of Mumbai, Mumbai – 400 032
43	Nagarjuna University, Guntur – 522 510
44	Nagpur University, Nagpur – 440 001
45	North Bengal University, Darjeeling – 734 430
46	North Eastern Hill University, Shillong – 793 022
47	Osmania University, Hyderabad – 500 007

Centre Code	Name of the Centres
48	Pt. Ravishankar Shukla University, Raipur – 492 010
49	Panjab University, Chandigarh – 160 014
50	Patna University, Patna – 800 005
51	University of Pune, Pune – 411 007
52	University of Rajasthan, Jaipur – 302 004
53	Ranchi University, Ranchi – 834 008
54	Rani Durgavati Vishwavidyalaya, Jabalpur – 482 001
55	H.N. Bahuguna Garhwal University, Srinagar-246 174
56	Sambalpur University, Sambalpur – 768 019
57	Saurashtra University, Rajkot – 360 005
58	Sri Venkateswara University, Tirupati – 517 502
59	Tilka Manjhi Bhagalpur University, Bhagalpur – 812 007
60	Tripura University, Agartala – 799 004
61	Utkal University, Bhubaneswar – 751 004
62	Dr. Bhim Rao Ambedkar University, Agra – 282 004
63	Maharshi Dayanand Saraswati University, Ajmer – 305 009
64	Mizoram University, Mizoram, Post Box No.190, Aizawl –796012
65	Nagaland University, P.B.341, Lumani, Kohima –797 001
66	Jawaharlal Nehru Rajkeeya Mahavidyalaya, Andaman & Nicobar Islands, Port Blair – 744 104
66	Awadhesh Pratap Singh University, Rewa – 486 003
67	Assam University, Silchar – 788 011. (Assam)
68	Dibrugarh University, Dibrugarh – 786 004
69	Sikkim University, 6 <sup>th</sup> Mile, Samdur, P.O. Tadong-737 102. (Gangtok, Sikkim)
70	Tezpur University, Tezpur – 784 028
71	Maharaja Ganga Singh University, Bikaner, Rajasthan
72	Maharshi Dayanand University, Rohtak - 124001

Centre Code	Name of the Centres
73	Punjabi University, Patiala – 147002
74	University of Mysore, Crawford Hall, Mysore – 570005
75	Doon University, Motharawala Road, Kedarpur, P.O.Ajabpur Kalan, Dehradun
76	Kumaun University, Nainital - 263001
77	Pondicherry University, Puducherry- 605014

(Institutions from Sr. Nos. 75 to 77 were introduced from Dec. 2012 UGC-NET)

#### **APPENDIX-XX**

# Statement Showing the Grants Paid to Universities During the Year 2012-13 (Major Head-wise) Under Non-plan

SI. No.	University		EMMRCs & CEC		IUC(s) other than CEC  Sector 05			Maintenance Grants to Deemed University Sector 07			
INO.			Sector 04								
			Pension	Non-salary	Salary	Pension	Non-salary	Salary	Pension	Non-salary	Salary
	CENTRAL UNIVERSITIES										
1	Alizada Muslim University, Alizada	НО									
1	Aligarh Muslim University, Aligarh	RO									
2	Allahabad University, Allahabad	НО									
2	Alialianau Oliiveisity, Alialianau	RO									
3	Assam University, Silchar	НО									
J	Assam omversity, onema	RO									
4	Baba Saheb Bhimrao Ambedkar University,	НО									
	Lucknow	RO									
5	Banaras Hindu University, Varanasi	НО									
		RO									
6	Delhi University, Delhi	НО									
	,,	RO									
7	Dr. HS Gour University, Sagar	НО	3.84	8.96	19.21						
		RO									
8	Guru Ghasidas University, Bilaspur	НО									
		RO									
9	HNB Garhwal University, Srinagar	НО									
		RO									
10	Hyderabad University, Hyderabad	HO									
		RO									
11	Jamia Millia Islamia , New Delhi	HO									
		RO									
12	Jawahar Lal Nehru University, New Delhi	HO									
		RO									
13	Mahatma Gandhi Antarrashtriya Hindi Vishwav Vidyalaya, Wardha	HO									
	Vidyalaya, Wardha RO										

Grant Total (Pension +		Total			enance Grant ral Univers			enance Gra HU Colleg		Maintenance Grants to Delhi Colleges Sector 08 (i)		
Non-salary + Salary)					Sector 09		i)	ector 08 (i	S	i)	ector 08 (	S
<b>,</b> ,	Salary	Non-salary	Pension	Salary	Non-salary	Pension	Salary	Non-salary	Pension	Salary	Non-salary	Pension
62696.84	51876.75	2650.00	8170.09	51876.75	2650.00	8170.09						
0.00	0.00	0.00	0.00									
17926.68	13546.13	1125.00	3255.55	13546.13	1125.00	3255.55						
0.00	0.00	0.00	0.00									
2394.03	1609.03	550.00	235.00	1609.03	550.00	235.00						
0.00	0.00	0.00	0.00									
1524.10	990.22	450.00	83.88	990.22	450.00	83.88						
0.00	0.00	0.00	0.00									
63753.06	51388.80	3100.00	9264.26	51388.80	3100.00	9264.26						
0.00	0.00	0.00	0.00									
33633.29	23245.05	4800.00	5588.24	23245.05	4800.00	5588.24						
0.00	0.00	0.00	0.00									
4000.01	3176.40	363.13	460.48	3157.19	354.17	456.64						
0.00	0.00	0.00	0.00									
1219.62	846.42	300.00	73.20	846.42	300.00	73.20						
0.00	0.00	0.00	0.00									
2830.31	2125.50	500.00	204.81	2125.50	500.00	204.81						
0.00	0.00	0.00	0.00									
14783.76	11880.75	1850.00	1053.01	11880.75	1850.00	1053.01						
0.00	0.00	0.00	0.00									
18994.49	15992.09	1650.00	1352.40	15992.09	1650.00	1352.40						
0.00	0.00	0.00	0.00									
20680.63	14735.68	3007.25	2937.70	14735.68	3007.25	2937.70						
0.00	0.00	0.00	0.00									
1315.12	800.24	450.00	64.88	800.24	450.00	64.88						
0.00	0.00	0.00	0.00									

SI.				Sector 04			Sector 05			Sector 07	
No.	University		Pension	Non-salary	Salary	Pension	Non-salary	Salary	Pension	Non-salary	Salary
14	Manipur University, Imphal	НО	16.39	38.25	81.95						
14	wanipui oniversity, inipilai	RO									
15	Maulana Azad National Urdu University, Hyderabad	НО									
10	ividulalia Azau Natioliai Oldu Oliiveisity, Tiyuelabau	RO									
16	Mizoram University, Aizwal	НО									
10	Mizorani Onivolsity, Aizwai	RO									
17	Nagaland University, Kohima	НО									
.,	ragaiana omrorotty, tomina	RO									
18	North Eastern Hill University, Shillong	НО									
		RO									
19	Pondicherry University, Pondicherry	НО									
		RO									
20	Rajiv Gandhi University, Itanagar	НО									
	, ,,	RO									
21	Tezpur University, Tezpur	НО									
		RO									
22	The English & Foreign Language University,	НО	21.17	49.39	105.84						
	Hyderabad	RO									
23	Tripura University, Agartala	НО									
	,,,,,	RO									
24	Visva Bharati, Shantiniketan	НО									
	·	RO									
	Total	НО	41.40	96.60	207.00	0.00	0.00	0.00	0.00	0.00	0.00
		RO	0.00	0.00	0.00	0.00	0.00	0.00	0.00	0.00	0.00
	Grand Total		41.40	96.60	207.00	0.00	0.00	0.00	0.00	0.00	0.00
	DEEMED UNIVERSITIES										
1	Avinashilingam Institue for Home Science and	НО							298.02	392.78	3012.45
	Higher Education, Coimbatore	RO									
2	Dayalbagh Educational Institue, Agra	НО							92.19	199.02	1573.61
2	Dayaibagii cuucatiollal ilistitue, Ayra	RO									
2	Gandhigram Rural Institute Dindigul	НО							295.47	436.66	2929.70
3	Gandhigram Rural Institue, Dindigul	RO									
1	Guiarat Vidyanaath Ahmadahad	НО							171.17	388.10	2279.30
4	Gujarat Vidyapeeth, Ahmedabad	RO									
5	Curulud Kangri Viahusuiduolossa Hardissar	НО							177.51	530.06	2122.84
Ú	Gurukul Kangri Vishwavidyalaya, Hardiwar	RO									

Se	Sector 08 (i)			ector 08 (i	ii)	:	Sector 09			Total		
Pension	Non-salary	Salary	Pension	Non-salary	Salary	Pension	Non-salary	Salary	Pension	Non-salary	Salary	Grant Total
						468.28	318.75	3146.58	484.67	357.00	3228.53	4070.20
									0.00	0.00	0.00	0.00
						166.92	450.00	1378.93	166.92	450.00	1378.93	1995.85
									0.00	0.00	0.00	0.00
						182.79	750.00	4019.76	182.79	750.00	4019.76	4952.55
									0.00	0.00	0.00	0.00
						265.36	650.00	3977.65	265.36	650.00	3977.65	4893.01
									0.00	0.00	0.00	0.00
						1409.41	1592.08	10603.36	1409.41	1592.08	10603.36	13604.85
									0.00	0.00	0.00	0.00
						365.82	1100.00	5271.20	365.82	1100.00	5271.20	6737.02
									0.00	0.00	0.00	0.00
						103.52	600.00	1721.34	103.52	600.00	1721.34	2424.86
									0.00	0.00	0.00	0.00
						106.47	600.00	2035.00	106.47	600.00	2035.00	2741.47
									0.00	0.00	0.00	0.00
						484.59	500.00	2740.88	505.76	549.39	2846.72	3901.87
									0.00	0.00	0.00	0.00
						185.50	450.00	1809.68	185.50	450.00	1809.68	2445.18
									0.00	0.00	0.00	0.00
						2681.83	908.75	11410.66	2681.83	908.75	11410.66	15001.24
									0.00	0.00	0.00	0.00
0.00	0.00	0.00	0.00	0.00	0.00	39160.15	28706.00	240308.89	39201.55	28802.60	240515.89	308520.04
0.00	0.00	0.00	0.00	0.00	0.00	0.00	0.00	0.00	0.00	0.00	0.00	0.00
0.00	0.00	0.00	0.00	0.00	0.00	39160.15	28706.00	240308.89	39201.55	28802.60	240515.89	308520.04
									298.02		3012.45	3703.25
									0.00	0.00	0.00	0.00
									92.19	199.02	1573.61	1864.82
									0.00	0.00	0.00	0.00
									295.47	436.66	2929.70	3661.83
									0.00	0.00	0.00	0.00
									171.17	388.10	2279.30	2838.57
									0.00	0.00	0.00	0.00
									177.51	530.06	2122.84	2830.41
									0.00	0.00	0.00	0.00

SI.	I INIVARSITY			Sector 04			Sector 05			Sector 07	
No.	University		Pension	Non-salary	Salary	Pension	Non-salary	Salary	Pension	Non-salary	Salary
6	Jamia Hamdard, New Delhi	НО							6.26	22.41	771.33
O	Janna namuaru, New Denn	RO									
7	Rashtriya Sanskrit Vidyapeeth, Tirupati	НО							85.08	452.80	1147.46
,	nashtiya balishit viuyapeetii, Tiiupati	RO									
8	Sri Chandrasekharendra Saraswati Vishwa	НО							0.11	0.40	6.49
	Mahavidyalaya, Kanchipuram	RO									
9	Sari Lal Bahadur Shastri Rashtriya Sanskrit	НО							131.29	267.64	1340.80
	Vidyapeeth, New Delhi	RO									
10	Tata institue of Social Sciences, Mumbai	НО							427.51	1195.50	3979.23
		RO									
	Total	H0	0.00	0.00	0.00	0.00	0.00	0.00	1684.61	3885.37	19163.21
	0 17.1	HO	0.00	0.00	0.00	0.00	0.00	0.00	0.00	0.00	0.00
	Grand Total RO		0.00	0.00	0.00	0.00	0.00	0.00	0.00	0.00	0.00
	INTER UNIVERSITIES CENTRES										
1	Consortium for Education Communication, New Delhi	НО	72.33	126.93	282.65						
	New Delhi	RO									
2	INFLIBNET Centre, Ahmedabad	НО				56.24	131.22	281.18			
	,	RO									
3	Inter University Accelerator Centre, New Delhi	НО				99.18	741.75	1726.27			
	,	RO									
4	Inter University Centre for Astronomy and	НО				38.91	466.18	1051.12			
	Astrophysics, Pune	RO									
5	N.A.A.C. Rajaji Nagar, Bangalore	Н0				12.57	150.64	339.65			
		RO				04.00	400.40	000.00			
6	UGC DAE Consortium for Scientific Research Indore	HO BO				34.06	408.12	920.22			
		R0 <b>H0</b>	72.33	126.93	282.65	240.95	1897.91	4318.43	0.00	0.00	0.00
	Total	RO	0.00	0.00	0.00	0.00	0.00	0.00	0.00	0.00	0.00
	Grand Total	NU	72.33	126.93	282.65	240.95	1897.91	4318.43	0.00	0.00	0.00
			12.00	120.00	202.03	270.03	1037.31	7010.40	0.00	0.00	0.00
	STATE UNIVERSITIES										
	ANDHRA PRADESH										
1	Osmania University, Hyderabad	Н0	9.23	21.53	46.13						
		RO		6.76							
	Total	HO	9.23	21.53	46.13	0.00	0.00	0.00	0.00	0.00	0.00
	0 17.1	RO	0.00	0.00	0.00	0.00	0.00	0.00	0.00	0.00	0.00
	Grand Total		9.23	21.53	46.13	0.00	0.00	0.00	0.00	0.00	0.00

(\ III Lakii												
		Total			Sector 09		i)	ector 08 (i	Sc	i)	ector 08 (	S
Grant Total	Salary	Non-salary	Pension	Salary	Non-salary	Pension	Salary	Non-salary	Pension	Salary	Non-salary	Pension
800.00	771.33	22.41	6.26									
0.00	0.00	0.00	0.00									
1685.34	1147.46	452.80	85.08									
0.00	0.00	0.00	0.00									
7.00	6.49	0.40	0.11									
0.00	0.00	0.00	0.00									
1739.73	1340.80	267.64	131.29									
0.00	0.00	0.00	0.00									
5602.24	3979.23	1195.50	427.51									
24733.19	19163.21	3885.37	1684.61	0.00	0.00	0.00	0.00	0.00	0.00	0.00	0.00	0.00
0.00	0.00	0.00	0.00	0.00	0.00	0.00	0.00	0.00	0.00	0.00	0.00	0.00
0.00	0.00	0.00	0.00	0.00	0.00	0.00	0.00	0.00	0.00	0.00	0.00	0.00
481.91	282.65	126.93	72.33									
0.00	0.00	0.00	0.00									
468.64	281.18	131.22	56.24									
0.00	0.00	0.00	0.00									
2567.20	1726.27	741.75	99.18									
0.00	0.00	0.00	0.00									
1556.20	1051.12	466.18	38.91									
0.00	0.00	0.00	0.00									
502.86	339.65	150.64	12.57									
0.00	0.00	0.00	0.00									
1362.40	920.22	408.12	34.06									
0.00	0.00	0.00	0.00									
6939.21	4601.08	2024.85	313.28	0.00	0.00	0.00	0.00	0.00	0.00	0.00	0.00	0.00
0.00	0.00	0.00	0.00	0.00	0.00	0.00	0.00	0.00	0.00	0.00	0.00	0.00
6939.21	4601.08	2024.85	313.28	0.00	0.00	0.00	0.00	0.00	0.00	0.00	0.00	0.00
76.89	46.13	21.53	9.23									
0.00	0.00	0.00	0.00									
76.89	46.13	21.53	9.23	0.00	0.00	0.00	0.00	0.00	0.00	0.00	0.00	0.00
0.00	0.00	0.00	0.00	0.00	0.00	0.00	0.00	0.00	0.00	0.00	0.00	0.00
76.89	46.13	21.53	9.23	0.00	0.00	0.00	0.00	0.00	0.00	0.00	0.00	0.00

SI.				Sector 04			Sector 05			Sector 07	
No.	University		Pension	Non-salary	Salary	Pension	Non-salary	Salary	Pension	Non-salary	Salary
	GUJARAT										
4	0:	НО	12.08	28.18	60.40						
1	Gujarat University Ahmedabad	RO									
	Total	НО	12.08	28.18	60.40	0.00	0.00	0.00	0.00	0.00	0.00
	Total	RO	0.00	0.00	0.00	0.00	0.00	0.00	0.00	0.00	0.00
	Grand Total		12.08	28.18	60.40	0.00	0.00	0.00	0.00	0.00	0.00
	JAMMU & KASHMIR										
4	W 1 ' 11' ' ' 0'	НО	35.67	37.43	109.65						
1	Kashmir University Srinagar	RO									
	Tatal	НО	35.67	37.43	109.65	0.00	0.00	0.00	0.00	0.00	0.00
	Total	RO	0.00	0.00	0.00	0.00	0.00	0.00	0.00	0.00	0.00
	Grand Total		35.67	37.43	109.65	0.00	0.00	0.00	0.00	0.00	0.00
	KARNATKA										
1	Mysore University, Mysore	НО	12.21	28.50	61.06						
1	Mysore University, Mysore	RO									
	Total	НО	12.21	28.50	61.06	0.00	0.00	0.00	0.00	0.00	0.00
	IOTAI	RO	0.00	0.00	0.00	0.00	0.00	0.00	0.00	0.00	0.00
	Grand Total		12.21	28.50	61.06	0.00	0.00	0.00	0.00	0.00	0.00
	KERALA										
1	Caliant Hainavaite Vanhilada	НО	24.97	17.94	64.36						
1	Calicut University Kozhikode	RO									
	Tatal	НО	24.97	17.94	64.36	0.00	0.00	0.00	0.00	0.00	0.00
	Total	RO	0.00	0.00	0.00	0.00	0.00	0.00	0.00	0.00	0.00
	Grand Total		24.97	17.94	64.36	0.00	0.00	0.00	0.00	0.00	0.00
	MADHYA PRADESH										
1	Davi Ahilya University Const	НО	17.04	39.76	85.20						
1	Devi Ahilya UniversitySagar	RO									
	Total	НО	17.04	39.76	85.20	0.00	0.00	0.00	0.00	0.00	0.00
	TULAI	RO	0.00	0.00	0.00	0.00	0.00	0.00	0.00	0.00	0.00
	Grand Total		17.04	39.76	85.20	0.00	0.00	0.00	0.00	0.00	0.00
	MAHARASHTRA										
1	Pune University, Pune	НО	16.73	39.03	83.64						
ı	rune oniversity, rune	RO									
	Total	НО	16.73	39.03	83.64	0.00	0.00	0.00	0.00	0.00	0.00
	TULAT	RO	0.00	0.00	0.00	0.00	0.00	0.00	0.00	0.00	0.00
	Grand Total		16.73	39.03	83.64	0.00	0.00	0.00	0.00	0.00	0.00

(K III Lakiis												
		Total			Sector 09		ii)	ector 08 (	Sc	i)	ector 08 (	s
Grant Total	Salary	Non-salary	Pension									
100.66	60.40	28.18	12.08									
0.00	0.00	0.00	0.00									
100.66	60.40	28.18	12.08	0.00	0.00	0.00	0.00	0.00	0.00	0.00	0.00	0.00
0.00	0.00	0.00	0.00	0.00	0.00	0.00	0.00	0.00	0.00	0.00	0.00	0.00
100.66	60.40	28.18	12.08	0.00	0.00	0.00	0.00	0.00	0.00	0.00	0.00	0.00
182.75	109.65	37.43	35.67									
0.00	0.00	0.00	0.00									
182.75	109.65	37.43	35.67	0.00	0.00	0.00	0.00	0.00	0.00	0.00	0.00	0.00
0.00	0.00	0.00	0.00	0.00	0.00	0.00	0.00	0.00	0.00	0.00	0.00	0.00
182.75	109.65	37.43	35.67	0.00	0.00	0.00	0.00	0.00	0.00	0.00	0.00	0.00
101.77	61.06	28.50	12.21									
0.00	0.00	0.00	0.00									
101.77	61.06	28.50	12.21	0.00	0.00	0.00	0.00	0.00	0.00	0.00	0.00	0.00
0.00	0.00	0.00	0.00	0.00	0.00	0.00	0.00	0.00	0.00	0.00	0.00	0.00
101.77	61.06	28.50	12.21	0.00	0.00	0.00	0.00	0.00	0.00	0.00	0.00	0.00
107.27	64.36	17.94	24.97									
	0.00	0.00	0.00	0.00								
107.27	64.36	17.94	24.97	0.00	0.00	0.00	0.00	0.00	0.00	0.00	0.00	0.00
0.00	0.00	0.00	0.00	0.00	0.00	0.00	0.00	0.00	0.00	0.00	0.00	0.00
107.27	64.36	17.94	24.97	0.00	0.00	0.00	0.00	0.00	0.00	0.00	0.00	0.00
142.00	85.20		17.04									
0.00	0.00	0.00	0.00									
142.00	85.20	39.76	17.04	0.00	0.00	0.00	0.00	0.00	0.00	0.00	0.00	0.00
0.00	0.00	0.00	0.00	0.00	0.00	0.00	0.00	0.00	0.00	0.00	0.00	0.00
142.00	85.20	39.76	17.04	0.00	0.00	0.00	0.00	0.00	0.00	0.00	0.00	0.00
139.41	83.64	39.03	16.73									
0.00	0.00	0.00	0.00									
139.41	83.64	39.03	16.73	0.00	0.00	0.00	0.00	0.00	0.00	0.00	0.00	0.00
0.00	0.00	0.00	0.00	0.00	0.00	0.00	0.00	0.00	0.00	0.00	0.00	0.00
139.41	83.64	39.03	16.73	0.00	0.00	0.00	0.00	0.00	0.00	0.00	0.00	0.00

SI.	SI. University			Sector 04			Sector 05			Sector 07	
No.	University		Pension	Non-salary	Salary	Pension	Non-salary	Salary	Pension	Non-salary	Salary
	PUNJAB										
1	Punjabi University Patiala	НО	5.70	13.31	28.51						
'	r unjabi oniversity r atlala	RO									
	Total	НО	5.70	13.31	28.51	0.00	0.00	0.00	0.00	0.00	0.00
	Total	RO	0.00	0.00	0.00	0.00	0.00	0.00	0.00	0.00	0.00
	Grand Total		5.70	13.31	28.51	0.00	0.00	0.00	0.00	0.00	0.00
	RAJASTHAN										
1	Jai Narain Vyas University Jodhpur		19.00	44.34	95.00						
'	Jai warain vyas oniversity Jounpui	RO									
	Total	НО	19.00	44.34	95.00	0.00	0.00	0.00	0.00	0.00	0.00
	lutai	RO	0.00	0.00	0.00	0.00	0.00	0.00	0.00	0.00	0.00
	Grand Total		19.00	44.34	95.00	0.00	0.00	0.00	0.00	0.00	0.00
	TAMIL NADU										
1	Anna University, chennai	НО	3.24	7.56	16.20						
'	Anna University, Chemia	RO									
2	Madurai Varrai Hairavaito Madurai	НО	36.98	28.28	97.88						
2	Madurai Kamraj University Madurai	RO									
	Total	НО	40.22	35.84	114.08	0.00	0.00	0.00	0.00	0.00	0.00
	lotal	RO	0.00	0.00	0.00	0.00	0.00	0.00	0.00	0.00	0.00
	Grand Total		40.22	35.84	114.08	0.00	0.00	0.00	0.00	0.00	0.00
	Grand Total	НО	192.85	305.85	748.05	0.00	0.00	0.00	0.00	0.00	0.00
	Glatiu Total	RO	0.00	0.00	0.00	0.00	0.00	0.00	0.00	0.00	0.00
	Total		192.85	305.85	748.05	0.00	0.00	0.00	0.00	0.00	0.00
	Total Central Univ		41.40	96.60	207.00	0.00	0.00	0.00	0.00	0.00	0.00
	Total Deemed Univ		0.00	0.00	0.00	0.00	0.00	0.00	1684.61	3885.37	19163.21
	Total Non-Univ./Instt.		0.00	0.00	0.00	0.00	0.00	0.00	0.00	0.00	0.00
	Total IUC		72.33	126.93	282.65	240.95	1897.91	4318.43	0.00	0.00	0.00
	Total State Universities		192.85	305.85	748.05	0.00	0.00	0.00	0.00	0.00	0.00
	SUM		306.58	529.38	1237.69	240.95	1897.91	4318.43	1684.61	3885.37	19163.21

										(\ III Lakiis)		
S	ector 08 (	i)	Se	ector 08 (i	ii)		Sector 09	)		Total		
Pension	Non-salary	Salary	Pension	Non-salary	Salary	Pension	Non-salary	Salary	Pension	Non-salary	Salary	Grant Total
									5.70	13.31	28.51	47.52
									0.00	0.00	0.00	0.00
0.00	0.00	0.00	0.00	0.00	0.00	0.00	0.00	0.00	5.70	13.31	28.51	47.52
0.00	0.00	0.00	0.00	0.00	0.00	0.00	0.00	0.00	0.00	0.00	0.00	0.00
0.00	0.00	0.00	0.00	0.00	0.00	0.00	0.00	0.00	5.70	13.31	28.51	47.52
									19.00	44.34	95.00	158.34
									0.00	0.00	0.00	0.00
0.00	0.00	0.00	0.00	0.00	0.00	0.00	0.00	0.00	19.00	44.34	95.00	158.34
0.00	0.00	0.00	0.00	0.00	0.00	0.00	0.00	0.00	0.00	0.00	0.00	0.00
0.00	0.00	0.00	0.00	0.00	0.00	0.00	0.00	0.00	19.00	44.34	95.00	158.34
									3.24	7.56	16.20	27.00
									0.00	0.00	0.00	0.00
									36.98	28.28	97.88	163.14
									0.00	0.00	0.00	0.00
0.00	0.00	0.00	0.00	0.00	0.00	0.00	0.00	0.00	40.22	35.84	114.08	190.14
0.00	0.00	0.00	0.00	0.00	0.00	0.00	0.00	0.00	0.00	0.00	0.00	0.00
0.00	0.00	0.00	0.00	0.00	0.00	0.00	0.00	0.00	40.22	35.84	114.08	190.14
0.00	0.00	0.00	0.00	0.00	0.00	0.00	0.00	0.00	192.85	305.85	748.05	1246.75
0.00	0.00	0.00	0.00	0.00	0.00	0.00	0.00	0.00	0.00	0.00	0.00	0.00
0.00	0.00	0.00	0.00	0.00	0.00	0.00	0.00	0.00	192.85	305.85	748.05	1246.75
0.00	0.00	0.00	0.00	0.00	0.00	39160.15	28706.00	240308.89	39201.55	28802.60	240515.89	308520.04
0.00	0.00	0.00	0.00	0.00	0.00	0.00	0.00	0.00	1684.61	3885.37	19163.21	24733.19
0.00	0.00	0.00	0.00	0.00	0.00	0.00	0.00	0.00	0.00	0.00	0.00	0.00
0.00	0.00	0.00	0.00	0.00	0.00	0.00	0.00	0.00	313.28	2024.85	4601.08	6939.21
0.00	0.00	0.00	0.00	0.00	0.00	0.00	0.00	0.00	192.85	305.85	748.05	1246.75
0.00	0.00	0.00	0.00	0.00	0.00	39160.15	28706.00	240308.89	41392.29	35018.67	265028.23	341439.19

## **APPENDIX-XX** (Contd.)

# Statement Showing the Grants Paid to Colleges During the Year 2012-13 (Major Head-wise) Under Non-plan

SI.	University		EM	MRCs & C	CEC	IUC(s)	other tha	n CEC		enance Gr ned Unive	
			:	Sector 04			Sector 05			Sector 07	
			Pension	Non-salary	Salary	Pension	Non-salary	Salary	Pension	Non-salary	Salary
	CENTRAL UNIVERSITIES										
1	Danasa Hindu Hairrasitu Varanasi	НО									
1	Banaras Hindu University, Varanasi	RO									
2	Delhi University, Delhi	НО									
2	Delili Olliversity, Delili	RO									
	Total	НО	0.00	0.00	0.00	0.00	0.00	0.00	0.00	0.00	0.00
	Total	RO	0.00	0.00	0.00	0.00	0.00	0.00	0.00	0.00	0.00
	Grand Total		0.00	0.00	0.00	0.00	0.00	0.00	0.00	0.00	0.00
	STATE UNIVERSITIES										
1	Calcutta University, Kolkata	НО		39.11	31.78	106.34					
	Calcutta University, Nukata	RO									
	Total	НО	39.11	31.78	106.34	0.00	0.00	0.00	0.00	0.00	0.00
	lotai	RO	0.00	0.00	0.00	0.00	0.00	0.00	0.00	0.00	0.00
	Grand Total		39.11	31.78	106.34	0.00	0.00	0.00	0.00	0.00	0.00
	Total Central Univ		0.00	0.00	0.00	0.00	0.00	0.00	0.00	0.00	0.00
	Total Deemed Univ		0.00	0.00	0.00	0.00	0.00	0.00	0.00	0.00	0.00
	Total Non-Univ./Instt.		0.00	0.00	0.00	0.00	0.00	0.00	0.00	0.00	0.00
	Total IUC		0.00	0.00	0.00	0.00	0.00	0.00	0.00	0.00	0.00
	Total State Universities		39.11	31.78	106.34	0.00	0.00	0.00	0.00	0.00	0.00
	SUM		39.11	31.78	106.34	0.00	0.00	0.00	0.00	0.00	0.00

(7)												(₹ in Lakhs)
De	enance Gr elhi Colleg	ges	В	enance Gra HU Colleg	es	Cent	enance Gra		Total			Grant Total (Pension + Non-salary +
S	ector 08 (	(i)	S	ector 08 (i	ii)		Sector 09					Salary)
Pension	Non-salary	Salary	Pension	Non-salary	Salary	Pension	Non-salary	Salary	Pension	Non-salary	Salary	
			366.14	70.00	2308.66				366.14	70.00	2308.66	2744.81
									0.00	0.00	0.00	0.00
20489.95	2381.59	91499.12				413.06	250.00	4884.40	20903.01	2631.59	96383.52	119918.12
									0.00	0.00	0.00	0.00
20489.95	2381.59	91499.12	366.14	70.00	2308.66	413.06	250.00	4884.40	.40 21269.15 2701.59 98692.1		98692.18	122662.93
0.00	0.00	0.00	0.00	0.00	0.00	0.00	0.00	0.00	0.00	0.00	0.00	0.00
20489.95	2381.59	91499.12	366.14	70.00	2308.66	413.06	250.00	4884.40	21269.15	2701.59	98692.18	122662.93
									39.11	31.78	106.34	177.23
									0.00	0.00	0.00	0.00
0.00	0.00	0.00	0.00	0.00	0.00	0.00	0.00	0.00	39.11	31.78	106.34	177.23
0.00	0.00	0.00	0.00	0.00	0.00	0.00	0.00	0.00	0.00	0.00	0.00	0.00
0.00	0.00	0.00	0.00	0.00	0.00	0.00	0.00	0.00	39.11	31.78	106.34	177.23
20489.95	2381.59	91499.12	366.14	70.00	2308.66	413.06	250.00	4884.40	21269.15	2701.59	98692.18	122662.93
0.00	0.00	0.00	0.00	0.00	0.00	0.00	0.00	0.00	0.00	0.00	0.00	0.00
0.00	0.00	0.00	0.00	0.00	0.00	0.00	0.00	0.00	0.00	0.00	0.00	0.00
0.00	0.00	0.00	0.00	0.00	0.00	0.00	0.00	0.00	0.00	0.00	0.00	0.00
0.00	0.00	0.00	0.00	0.00	0.00	0.00	0.00	0.00	39.11	31.78	106.34	177.23
20489.95	2381.59	91499.12	366.14	70.00	2308.66	413.06	250.00	4884.40	21308.26	2733.38	98798.52	122840.16

## **APPENDIX-XX**

# Summary (Non-Plan) 2012-2013

				(₹ iı	ı lakhs)			(\ III Lakiis)
Particulars	Administ- rative Charges	EMMRC & CEC	Inter University Centres other than CEC	Block Grants to Deemed University	Block Grants to Delhi Colleges	Block Grants to BHU Colleges	Block Grants to Central University	TOTAL
	1	4	5	7	8 (i)	8 (ii)	9	
CENTRAL UNIVERSITIES								
Central Univ.		345.00					308175.04	308520.04
Deemed Univ.				24733.19				24733.19
Inter Univ.Centers		481.91	6457.30					6939.21
State Univs.		1246.75						1246.75
National Imp. Instt.								0.00
Total	0.00	2073.66	6457.30	24733.19	0.00	0.00	308175.04	341439.19
COLLEGES								
Delhi Colleges					114370.66			114370.66
BHU Colleges						2744.81		2744.81
Central Univ.							5547.46	5547.46
State Colleges		177.23						177.23
Total		177.23	0.00	0.00	114370.66	2744.81	5547.46	122840.16
Grand Total (Universities & Colleges)		2250.89	6457.30	24733.19	114370.66	2744.81	313722.50	464279.34
NON-UNIVERSITIES							0.00	
Administrative Charges (Head Office)	5825.37							5825.37
Administrative Charges (Regional Centers)	487.05							487.05
Grand Total :-	6312.42	2250.89	6457.30	24733.19	114370.66	2744.81	313722.50	470591.76

# **APPENDIX-XXI**

### **APPENDIX-XXI**

# Statement Showing the Grants Paid to Universities During the Year 2012-13 (Major Head-wise) Under General Plan

				Sector 1			Sector 2	2		Sector 3		_5	ector 4	
SI. No.	University		31	35	36	31	35	36	31	35	36	31	35	36
	CENTRAL UNIVERSITIE	S												
1	Aligarh Muslim University, Aligarh	НО	2275.99	9990.45	1530.00	46.68			1304.09	41.46		179.90	64.54	
'	Allyani musiiii viiiveisity, Allyani	RO												
2	Allahabad University, Allahabad	НО	281.17	1654.20	146.25	13.80			180.58	1.55		75.65	37.85	
L	Alianaua Villeosity, Alianauau	RO												
3	Assam University, Silchar	НО	1590.31	1910.05	904.50				66.37	0.00		38.07	16.58	
Ü	rissum omrosity, onchai	RO												
4	Baba Saheb Bhimrao Ambedkar University,	НО	641.99	3914.47	670.00	121.89	334.00		84.55	69.75		15.74	1.50	
	Lucknow	RO												
5	Banaras Hindu University, Varanasi	НО	1400.85	12889.43	730.00	19.29			1796.08	1948.35		294.34	136.95	
Ů	bundas minus omitosity, ruranasi	RO												
6	Central University of Bihar, Patna	НО	178.95	1211.25	710.00				23.75	0.00		4.27	2.50	
·	ountrai omvostry or omar, ratha	RO												
7	Central University of Gujarat, Gandhinagar	НО	253.75	2411.25	510.00				22.44	0.00		5.58		
,	ontai onvoint or adjarat, adminingar	RO												
8	Central University of Haryana, Gurgaon	НО	42.82	2011.25	510.00				15.21	0.00				
Ů	outiful outflower of the fund, durigating	RO												
9	Central University of Himachal Pradesh(HP)	НО	353.75	1011.25	1210.00				35.85	0.00		3.36	1.10	
,		RO												
10	Central University of Jammu & Kashmir,	НО	237.83	2442.03	410.00									
	Jammu	RO												
11	Central University of Kashmir, Srinagar	НО	94.80	733.18	122.50				0.30	0.00				
	out the state of t	RO												
12	Central University of Jharkhand, Ranchi	НО	254.68	3811.25	1010.00				2.39	0.00		10.05	7.70	
_	, , , , , , , , , , , , , , , , , , , ,	RO												
13	Central University of Kerala, Trivendrum	НО	425.35	3911.25	1060.00				4.44	0.00				
,0	on total of the state of the st	RO												
14	Central University of Kranataka, Gulbarga	НО	182.34	2013.65	385.00				9.20	0.00		18.49	7.30	
	onitology of Manatana, Galbarya	RO												

														(₹ in Lakhs)
:	Sector !	5	:	Sector (	5	:	Sector	7	Sector 8	Sector 9		Total		Grand Total
31	35	36	31	35	36	31	35	36	(31+35+36)	(31+35+36)	31	35	36	(31+35+36)
6.55											3813.22	10096.45	1530.00	15439.67
											0.00	0.00	0.00	0.00
											551.21	1693.60	146.25	2391.06
											0.00	0.00	0.00	0.00
											1694.75	1926.63	904.50	4525.88
											0.00	0.00	0.00	0.00
											864.17	4319.72	670.00	5853.89
											0.00	0.00	0.00	0.00
67.52											3578.08	14974.73	730.00	19282.81
											0.00	0.00	0.00	0.00
											206.97	1213.75	710.00	2130.72
											0.00	0.00	0.00	0.00
											281.77	2411.25	510.00	3203.02
											0.00	0.00	0.00	0.00
											58.03	2011.25	510.00	2579.28
											0.00	0.00	0.00	0.00
											392.96	1012.35	1210.00	2615.31
											0.00	0.00	0.00	0.00
											237.83	2442.03	410.00	3089.86
											0.00	0.00	0.00	0.00
											95.10	733.18	122.50	950.78
											0.00	0.00	0.00	0.00
											267.12	3818.95	1010.00	5096.07
											0.00	0.00	0.00	0.00
											429.79	3911.25	1060.00	5401.04
											0.00	0.00	0.00	0.00
											210.02	2020.95	385.00	2615.97
											0.00	0.00	0.00	0.00

SI.			5	Sector 1		5	Sector 2	2		Sector 3		5	Sector 4	
No.	University		31	35	36	31	35	36	31	35	36	31	35	36
		НО	10.00	2011.25	510.00				2.33	0.00				
15	Central University of Orissa, Kalighat	RO												
10	0 . 111	НО	286.15	2411.25	410.00				0.00	0.00		6.43	6.15	
16	Central University of Punjab, Bathinda	RO												
17	Control University of Deigether Jainey	НО	810.00	8211.25	2010.00				8.37	0.00		4.79	2.50	
17	Central University of Rajasthan, Jaipur	RO												
18	Central University of Tamil Nadu, Tiruvarur	НО	510.22	7519.89	2010.00									
10	Central University of Tallill Nadu, Filovatur	RO												
19	Delhi University, Delhi	НО	2478.39	4750.28	1948.75	25.24			1966.89	149.93		198.09	100.15	
10	Daili Ciliversity, Deilii	RO												
20	Dr. HS Gour University, Sagar	НО	149.46	1245.45	245.00				98.78	1.55		21.52	9.05	
20	Di. No dour omnostry, ougur	RO												
21	Guru Ghasidas University, Bilaspur	НО	731.82	5563.92	1020.00				33.44	47.28		92.36	64.84	
21	dura dinasidas dinversity, Dinaspui	RO												
22	HNB Garhwal University, Srinagar	НО	236.39	5028.35	1120.00	11.70			24.38	20.15		24.89	3.15	
22	Tilan dalilwal diliversity, dililagai	RO												
23	Hyderabad University, Hyderabad	НО	883.73	6678.24	1230.00	7.51			605.79	348.97		85.69	46.05	
20	Tiyaciabau Olifersity, Tiyaciabau	RO												
24	Indira Gandhi National Open University,	НО							20.07	0.00		5.63	0.73	
	New Delhi	RO												
25	Indira Gandhi National Tribal University,	НО	752.90	8807.50	1520.00				4.50	0.00		1.98	3.50	
	Amakantak	RO												
26	Indian Maritime University, Tamilnadu	НО												
20	maian markine omroisity, rammaaa	RO												
27	Jamia Millia Islamia , New Delhi	НО	646.28	6214.78	1685.00	28.14			466.48	37.98		147.25	81.15	
-/	Valina inima totalina , nori Bolin	RO												
28	Jawahar Lal Nehru University, New Delhi	НО	1178.76	1047.40	198.75				2583.37	18.60		88.35	37.20	
	ontotally, nor point	RO												
29	Mahatma Gandhi Antarrashtriya Hindi	НО	608.05	2632.85	1020.00				75.97	10.85		7.44	4.03	
	Vishwav Vidyalaya, Wardha	RO												
30	Manipur University, Imphal	НО	2246.41	1877.49	1237.93	3.43			211.20	4.27		82.35	37.33	
30		RO												
31	Maulana Azad National Urdu University,	НО	174.03	3941.02	1030.00	4.38			103.35	2.71		4.85	2.90	
	Hyderabad	RO												
32	Mizoram University, Aizwal	НО	1863.83	3905.92	1065.00				84.05	28.68		18.90	7.40	
JZ.	microsic Villosicy, richial	RO												
33	Nagaland University, Kohima	НО	167.48	412.76	103.75				0.00	0.00		16.30	1.85	
		RO												

		Total		Sector 9	Sector 8	7	Sector :			Sector 6	· ·		Sector 5	,
Grand Total (31+35+36)														
(31+35+36)	36	35	31	(31+35+36)	(31+35+36)	36	35	31	36	35	31	36	35	31
2533.58	510.00	2011.25	12.33											
0.00	0.00	0.00	0.00											
3119.98	410.00	2417.40	292.58											
0.00	0.00	0.00	0.00											
11046.91	2010.00	8213.75	823.16											
0.00	0.00	0.00	0.00											
10070.65	2010.00	7549.65	511.00						0.00	29.76	0.78			
0.00	0.00	0.00	0.00											
11648.72	1948.75	5000.35	4699.61											31.00
0.00	0.00	0.00	0.00											
1770.80	245.00	1256.05	269.75											
0.00	0.00	0.00	0.00											
7564.66	1020.00	5681.85	862.81						0.00	5.81	5.19			
0.00	0.00	0.00	0.00											
6469.01	1120.00	5051.65	297.36											
0.00	0.00	0.00	0.00											
9922.35	1230.00	7079.07	1613.28						0.00	5.81	5.36			25.19
0.00	0.00	0.00	0.00											
26.43	0.00	0.73	25.70											
0.00	0.00	0.00	0.00											
11090.38	1520.00	8811.00	759.38											
0.00	0.00	0.00	0.00											
0.00	0.00	0.00	0.00											
0.00	0.00	0.00	0.00											
9347.86	1685.00	6333.90	1328.96											40.81
0.00	0.00	0.00	0.00											
5242.08	198.75	1110.95	3932.38						0.00	7.75	13.56			68.33
0.00	0.00	0.00	0.00											
4384.00	1020.00	2672.53	691.47						0.00	24.80	0.00			
0.00	0.00	0.00	0.00											
5732.00	1237.93	1924.90	2569.17						0.00	5.81	5.27			20.50
0.00	0.00	0.00	0.00											
5360.57	1030.00	3968.95	361.62						0.00	22.32	0.00			75.00
0.00	0.00	0.00	0.00											
6996.71	1065.00	3964.93	1966.78						0.00	22.94	0.00			
0.00	0.00	0.00	0.00											
702.14	103.75	414.61	183.78											
0.00	0.00	0.00	0.00											

SI.			:	Sector 1	l	;	Sector 2	2	;	Sector 3	3	5	Sector 4	
No.	University		31	35	36	31	35	36	31	35	36	31	35	36
24	Marth Castorn Uil University Chillenn	НО	558.08	611.46	153.75	11.90			450.70	5.43		42.82	14.95	
34	North Eastern Hill University, Shillong	RO												
35	Davidation Heimarian Davidation	НО	1289.61	4533.97	1605.00				345.19	75.18		229.26	149.29	
35	Pondicherry University, Pondicherry	RO												
00	D. O. H. H	НО	386.27	3714.56	66.25	14.70			279.00	209.25		8.65	2.60	
36	Rajiv Gandhi University, Itanagar	RO												
07	07112 11 2 2 2 2 2 4 1	НО	2172.60	2206.32	1304.50				18.45	0.00				
37	Sikkim University, Gangtok	RO												
00	- "	НО	2608.14	4201.09	956.75				61.14	47.74		57.44	44.85	
38	Tezpur University, Tezpur	RO												
39	The English & Foreign Language	НО	357.50	3522.50	820.00				145.10	0.00		8.52	8.30	
	University, Hyderabad	RO												
		НО	662.03	846.62	367.00	4.02			9.10	15.50		26.31	9.50	
40	Tripura University, Agartala	RO												
		НО	160.07	383.60	83.75				105.66	0.00		73.17	31.90	
41	Visva Bharati, Shantiniketan	RO												
		НО	30142.78	142194.66	33629.43	312.69	334.00	0.00	11248.57	3085.16	0.00	1898.42	945.39	0.00
	Total	RO	0.00	0.00	0.00	0.00	0.00	0.00	0.00	0.00	0.00	0.00	0.00	0.00
	Grand Total		30142.78	142194.66	33629.43	312.69	334.00	0.00	11248.57	3085.16	0.00	1898.42	945.39	0.00
	DEEMED UNIVERSITIES	3												
1	Avinashilingam Institue for Home Science and Higher	НО	109.47	143.25	0.00				24.10	0.00		72.64	14.25	
	Education, Coimbatore	RO												
		НО	77.57	129.05	0.00	29.08			61.00	58.71		58.05	31.20	
2	Banasthali Vidyapeeth, Banasthali	RO												
		НО	371.33	11.03	0.00				2.17	65.10		93.70	53.49	
3	Birla Instute of Technology, Mesra Ranchi	RO												
		НО	62.61	79.13	0.00	0.95			25.02	38.75		24.36	18.05	
4	Birla institue of Technology and Science, Pilani	RO												
		НО	29.00	49.00	0.00							0.89	0.00	
5	Central Instute of Higher Tibetan Studies, Varansi	RO												
		НО	0.00	95.80	0.00									
6	Chennai Mathematical Instt., Siruseri (TN)	RO												
		НО	413.39	101.34	0.00				61.43	16.28		41.90	13.70	
7	Dayalbagh Educational Institue, Agra	RO												
8	Deccan College Post Graduate and Research	НО	28.08	40.00	0.00				10.18	0.00		2.81	1.75	
U	Institue, Pune	RO												

	Sector 5 Sector 6							c	c . o		<b>-</b>		(\ III Lakiis)	
:	Sector :		3	ector (		;	Sector 7	/	Sector 8	Sector 9		Total		Grand Total
31	35	36	31	35	36	31	35	36	(31+35+36)	(31+35+36)	31	35	36	(31+35+36)
											1063.50	631.83	153.75	1849.08
											0.00	0.00	0.00	0.00
19.87			4.24	5.81	0.00						1888.17	4764.25	1605.00	8257.42
											0.00	0.00	0.00	0.00
											688.62	3926.41	66.25	4681.28
											0.00	0.00	0.00	0.00
											2191.05	2206.32	1304.50	5701.87
											0.00	0.00	0.00	0.00
											2726.72	4293.68	956.75	7977.15
											0.00	0.00	0.00	0.00
											511.12	3530.80	820.00	4861.92
											0.00	0.00	0.00	0.00
											701.46	871.62	367.00	1940.08
											0.00	0.00	0.00	0.00
5.49											344.39	415.50	83.75	843.64
											0.00	0.00	0.00	0.00
360.27	0.00	0.00	34.41	130.82	0.00	0.00	0.00	0.00	0.00	0.00	43997.14	146690.02	33629.43	224316.59
0.00	0.00	0.00	0.00	0.00	0.00	0.00	0.00	0.00	0.00	0.00	0.00	0.00	0.00	0.00
360.27	0.00	0.00	34.41	130.82	0.00	0.00	0.00	0.00	0.00	0.00	43997.14	146690.02	33629.43	224316.59
		'												
9.05											215.26	157.50	0.00	372.76
											0.00	0.00	0.00	0.00
											225.71	218.96	0.00	444.67
											0.00	0.00	0.00	0.00
											467.20	129.61	0.00	596.81
											0.00	0.00	0.00	0.00
											112.94	135.93	0.00	248.87
											0.00	0.00	0.00	0.00
											29.89	49.00	0.00	78.89
											0.00	0.00	0.00	0.00
											0.00	95.80	0.00	95.80
											0.00	0.00	0.00	0.00
11.70											528.41	131.31	0.00	659.72
											0.00	0.00	0.00	0.00
											41.06	41.75	0.00	82.81
											0.00	0.00	0.00	0.00
											- 0.03	- 5.53		5.00

SI.			S	Sector 1		5	ector 2	2	5	Sector 3		5	Sector 4	
No.	University		31	35	36	31	35	36	31	35	36	31	35	36
•	O HI D II I D II I	НО	106.95	112.54	0.00	8.00			45.99	58.51		88.50	38.88	
9	Gandhigram Rural Institue, Dindigul	RO												
10	Califability of Dallain O Farmania Dana	НО	44.00	74.00	0.00							2.60	1.10	
10	Gokhale Instute of Politics & Economics, Pune	RO												
11	Gujarat Vidyapeeth, Ahmedabad	НО	48.00	86.00	0.00				7.03	0.00		1.91	0.80	
"	Oujarat Yiuyapeetii, Ailiileuabau	RO												
12	Gurukul Kangri Vishwavidyalaya, Hardiwar	НО	107.98	1052.00	0.00				34.91	0.00		17.30	1.20	
12	dilukui kungn visiwaviayalaya, malawai	RO												
13	Indian Instt. Of Science, Bangalore	НО	287.16	118.46	0.00				261.47	408.02				
		RO												
14	Indian Agricultural Res. Instt., Pusa	НО										2.90	0.00	
	•	RO												
15	Indian School of Mines, Dhanbad	НО	10.47	18.78	0.00				22.16	48.83		80.28	89.44	
		RO												
16	Instt. Of Chemical Technology, Mumbai	НО	932.63	118.68	0.00				85.88	0.00		9.21	22.75	
	w.	RO												
17	Jain Vishva bharati Institue, Ladnun(RAJ)	НО	57.83	103.28	0.00				14.95	0.00		6.90	2.50	
		RO												
18	Jamia Hamdard, New Delhi	Н0	161.99	171.00	0.00	122.19	565.50		123.26	0.00		79.42	43.30	
		RO	0.05	0.00	0.00	40.50			0.00	0.00				
19	Janaardan Rai Nagar Rajasthan Vidyapeeth, Udaipur	НО	6.35	0.00	0.00	19.52			6.69	0.00				
		RO	40.00	250.00	0.00				10.04	0.00				
20	Rama Krishna Mission Vivekananda Education & Research Institue, Howarh	HO BO	40.00	250.00	0.00				12.94	0.00				
		RO	E2 E7	00.00	0.00				00.57	0.00		10.07	3.25	
21	Rashtriya Sanskrit Vidyapeeth, Tirupati	HO RO	53.57	86.00	0.00				63.57	0.00		13.37	3.20	
00		HO	62.49	102.06	0.00				55.99	0.00				
22	Shri Lal Bahadur Shastri Rashtriya Sanskrit Vidyapeeth, New Delhi	RO	JZ.TJ	102.00	0.00				33.00	0.00				
		НО	96.31	143.00	0.00				27.27	0.00		1.16	1.15	
23	Sri Sathya Sai Institue of Higher Learning, Anatapur	RO	00.01	110.00	5.00				LILI	0.00		1.10	1.10	
		НО	841.23	689.76	0.00	4.57			81.43	18.21				
24	Tata institue of Social Sciences,Mumbai	RO	JE0	300.70	5.00									
		НО	53.91	36.43	0.00				11.22	22.48		86.21	89.67	
25	Thapar Institue of Engineering & technology,Patiala	RO		21.12					2					
		НО	1.56	2.69	0.00				7.21	34.10		1.66	0.25	
26	Tilak Maharashtra Vidyapeeth Bhavan, Pune	RO												
		НО	4003.90	3813.24	0.00	184.32	565.50	0.00	1045.86	768.99	0.00	685.75	426.72	0.00
	Total :	RO	0.00	0.00	0.00	0.00	0.00	0.00	0.00	0.00	0.00	0.00	0.00	0.00

Grand Total		Total		Sector 9	Sector 8	<b>'</b>	Sector 7	5		Sector 6	\$		Sector 5	:
(31+35+36)	36	35	31	(31+35+36)	(31+35+36)	36	35	31	36	35	31	36	35	31
486.79	0.00	209.93	276.86											27.40
0.00	0.00	0.00	0.00											
155.17	0.00	75.10	80.07											33.47
0.00	0.00	0.00	0.00											
143.74	0.00	86.80	56.94											
0.00	0.00	0.00	0.00											
1213.38	0.00	1053.20	160.18											
0.00	0.00	0.00	0.00											
1075.11	0.00	526.48	548.63											
0.00	0.00	0.00	0.00											
2.90	0.00	0.00	2.90											
0.00	0.00	0.00	0.00											
269.95	0.00	157.04	112.91											
0.00	0.00	0.00	0.00											
1260.07	0.00	223.50	1036.57			0.00	46.50	3.50	0.00	35.57	5.35			
0.00	0.00	0.00	0.00											
196.75	0.00	117.07	79.68							0.00	11.29	0.00		
0.00	0.00	0.00	0.00											
1274.41	0.00	779.80	494.61											7.75
0.00	0.00	0.00	0.00											
42.02	0.00	0.00	42.02											9.46
0.00	0.00	0.00	0.00											
302.94	0.00	250.00	52.94											
0.00	0.00	0.00	0.00											
219.76	0.00	89.25	130.51											
0.00	0.00	0.00	0.00											
231.09	0.00	112.60	118.49						0.00	10.54	0.00			
0.00	0.00	0.00	0.00											
318.89	0.00	190.65	128.24			0.00	46.50	3.50						
0.00	0.00	0.00	0.00											
1822.64	0.00	795.97	1026.67			0.00	88.00	12.00	0.00	0.00	3.10			84.34
0.00	0.00	0.00	0.00											
299.91	0.00	148.57	151.34											
0.00	0.00	0.00	0.00											
54.21	0.00	42.85	11.36						0.00	5.81	0.94			
0.00	0.00	0.00	0.00											
11950.06	0.00	5818.66	6131.40	0.00	0.00	0.00	192.29	19.00	0.00	51.93	9.39	0.00	0.00	183.17
0.00	0.00	0.00	0.00	0.00	0.00	0.00	0.00	0.00	0.00	0.00	0.00	0.00	0.00	0.00

SI.			5	Sector 1		5	Sector 2	2	5	Sector 3	3	5	Sector 4	
No.	University		31	35	36	31	35	36	31	35	36	31	35	36
	INTER UNIVERSITY CEI	NTRI	ES											
		НО	32.85	45.90					113.15	158.10				
1	Consortium for Education Communication, New Delhi	RO												
		НО	3297.22	4.39					0.00	743.50				
2	INFLIBNET Centre, Ahmedabad	RO												
		НО	269.50	405.00					946.49	1395.00				
3	Inter University Accelerator Centre, New Delhi	RO												
4	Inter University Centre for Astronomy and	НО	226.60	313.40					781.40	1078.60				
	Astrophysics, Pune	RO												
		НО	16.05	12.58					55.88	42.43				
5	N.A.A.C. Rajaji Nagar, Bangalore	RO												
		НО	59.00	54.00					201.00	186.00				
6	UGC DAE Consortium for Scientific Research, Indore	RO												
		НО	3901.22	835.26	0.00	0.00	0.00	0.00	2097.92	3603.63	0.00	0.00	0.00	0.00
	Total	RO	0.00	0.00	0.00	0.00	0.00	0.00	0.00	0.00	0.00	0.00	0.00	0.00
	Grand Total		3901.22	835.26	0.00	0.00	0.00	0.00	2097.92	3603.63	0.00	0.00	0.00	0.00
	STATE UNIVERSITY													
	ANDHRA PRADESH													
		НО	163.63	159.12					62.41	0.00		87.64	15.30	
1	Acharya Nagarjuna University, Guntur	RO												
		НО	304.53	506.24		32.14			274.52	146.47		210.73	54.12	
2	Andhra University, Waltair	RO												
		НО							5.27	0.00		3.86	2.00	
3	ANG Ranga Agricultural , University, Hyderabad	RO												
		НО	66.72	108.96					11.80	10.66		24.16	11.53	
4	Dravidian University	RO												
		НО	252.35	404.18					81.66	47.66		29.50	12.00	
5	Jawaharlal Nehru Tech. Hyderabad	RO												
		НО	239.36	188.04					67.53	24.80		116.35	36.10	
6	Kakatiya University, Warangal	RO												
7	National Academy of Legal Studies & Res.	НО	63.46	63.24								2.33	0.00	
	University of Law	RO												
		НО	861.97	945.05					797.92	1982.45		224.64	78.20	
8	Osmania University, Hyderabad	RO												
•	Date I Till His III I I I I I I I I I I I I I I I I I	НО	85.63	80.63					6.28	0.00		14.83	7.00	
9	Potti Sreeramulu Telugu University, Hyderabad	RO												

(\ III Lakiis)											Sector 5 Sec			
Grand Total		Total		Sector 9	Sector 8		Sector 7	5		ector 6	S		ector 5	
(31+35+36)	36	35	31	(31+35+36)	(31+35+36)	36	35	31	36	35	31	36	35	31
350.00	0.00	204.00	146.00											
0.00	0.00	0.00	0.00											
15427.32	0.00	763.00	14664.32			0.00	0.00	10.00	0.00	15.11	11357.10			
0.00	0.00	0.00	0.00			0.00	0.00	10.00	0.00	10.11	11307.10			
3015.99	0.00	1800.00	1215.99											
0.00	0.00	0.00	0.00											
2400.00	0.00	1392.00	1008.00											
0.00	0.00	0.00	0.00											
126.93	0.00	55.00	71.93											
0.00	0.00	0.00	0.00											
500.00	0.00	240.00	260.00											
0.00	0.00	0.00	0.00											
21820.24	0.00	4454.00	17366.24	0.00	0.00	0.00	0.00	10.00	0.00	15.11	11357.10	0.00	0.00	0.00
0.00	0.00	0.00	0.00	0.00	0.00	0.00	0.00	0.00	0.00	0.00	0.00	0.00	0.00	0.00
21820.24	0.00	4454.00	17366.24	0.00	0.00	0.00	0.00	10.00	0.00	15.11	11357.10	0.00	0.00	0.00
495.96	0.00	179.46	316.50			0.00	0.00	1.54	0.00	5.04	1.28			
0.00	0.00	0.00	0.00			5.55	0.00		5.55	0.0.	20			
1636.44	0.00	706.82	929.62											107.71
0.00	0.00	0.00	0.00											107.71
11.13	0.00	2.00	9.13											
0.00	0.00	0.00	0.00						0.00	F.04	44.00			
253.74	0.00	136.18	117.56						0.00	5.04	14.88			
0.00	0.00	0.00	0.00											
839.26	0.00	471.59	367.67						0.00	7.75	4.15			
0.00	0.00	0.00	0.00											
672.18	0.00	248.94	423.24											
0.00	0.00	0.00	0.00											
129.03	0.00	63.24	65.79											
0.00	0.00	0.00	0.00											
4911.04	0.00	3005.70	1905.34											20.81
0.00	0.00	0.00	0.00											
194.37	0.00	87.63	106.75											
0.00	0.00	0.00	0.00											

SI.			5	Sector 1		5	Sector 2	2	5	Sector 3	3	5	Sector 4	
No.	University		31	35	36	31	35	36	31	35	36	31	35	36
10	alikil bulli i k	НО	307.83	426.42					23.38	0.00		44.43	8.80	
10	Shri Krishna Devaraya University, Anantapur	RO												
11	Cai Dadamarai Makila Waka Timarai	НО	166.09	249.10		31.51			18.22	3.88		45.78	11.15	
11	Sri Padmavati Mahila Vish., Tirupati	RO												
10	Sri Venkateshwara University, Tirupati	НО	405.50	205.32		22.80			308.74	8.99		209.66	58.51	
12	ori venkatesnwara university, Tirupati	RO												
13	Dr. Bhimrao Ambedkar Open University, Hyderabad	НО	1.99	0.75								3.17	0.75	
13	DI. DIIIIIITAU AIIIDEUKAT OPEH VIIIVEISILY, NYUETADAU	RO												
14	INTIL Acceptant	НО	25.59	20.61								8.87	3.10	
14	JNTU, Anantput	RO												
10	Veri Verene Heir Verlee	НО	13.42	27.66					6.21	0.00		65.33	30.37	
15	Yogi Vemana Univ., Kadapa	RO												
10	Talancas Halo Missaakad	НО										8.33	6.25	
16	Telangana Univ., Nizamabad	RO												
17	INTIL W.C I.	НО	127.47	211.69								4.79	5.10	
17	JNTU, Kakinada	RO												
10	Makatana Candki Haimanian Nakanda	НО	16.20	0.00										
18	Mahatma Gandhi University, Nalgonda	RO												
19	Damodaram Sanjivayya National Law Univ.,	НО	0.00	56.25										
	Visakhapatnam	RO												
	Total	НО	3101.75	3653.25	0.00	86.44	0.00	0.00	1663.93	2224.90	0.00	1104.40	340.28	0.00
	lotal	RO	0.00	0.00	0.00	0.00	0.00	0.00	0.00	0.00	0.00	0.00	0.00	0.00
	Grand Total		3101.75	3653.25	0.00	86.44	0.00	0.00	1663.93	2224.90	0.00	1104.40	340.28	0.00
	ASSAM													
1	Dibrugarh University, Dibrugarh	НО	161.77	556.21		6.45			96.13	69.75		92.23	41.17	
'	Dibitugatii Oliiveisity, Dibitugatii	RO												
2	Guwahati University, Guwahati	НО	300.69	570.84					118.74	37.98		86.96	39.73	
2	duwanati dinversity, dawanati	RO												
	Total	НО	462.46	1127.05	0.00	6.45	0.00	0.00	214.87	107.73	0.00	179.19	80.90	0.00
	IVIAI	RO	0.00	0.00	0.00	0.00	0.00	0.00	0.00	0.00	0.00	0.00	0.00	0.00
	Grand Total		462.46	1127.05	0.00	6.45	0.00	0.00	214.87	107.73	0.00	179.19	80.90	0.00
	BIHAR													
1	B.N.Mandal University, Madhepura	НО	80.63	81.13								0.75	0.18	
1	S.T. Malical Chiversity, maunepula	RO												
2	Baba Saheb Bhim Rao Ambedkar, Bihar University,	НО	184.56	174.80					53.72	1.55		7.03	0.00	
	Muzaffurpur	RO												

	Sector 5	5	S	Sector 6		٤	Sector 7	7	Sector 8	Sector 9		Total		Constant
31	35	36	31	35	36	31	35	36	(31+35+36)	(31+35+36)	31	35	36	Grand Total (31+35+36)
2.26			5.81	5.81	0.00						383.71	441.03	0.00	824.74
											0.00	0.00	0.00	0.00
											261.59	264.12	0.00	525.71
											0.00	0.00	0.00	0.00
22.48			8.45	7.75	0.00						977.61	280.57	0.00	1258.19
											0.00	0.00	0.00	0.00
											5.16	1.50	0.00	6.66
											0.00	0.00	0.00	0.00
											34.46	23.71	0.00	58.17
											0.00	0.00	0.00	0.00
											84.96	58.03	0.00	142.99
											0.00	0.00	0.00	0.00
											8.33	6.25	0.00	14.58
											0.00	0.00	0.00	0.00
											132.27	216.79	0.00	349.06
											0.00	0.00	0.00	0.00
											16.20	0.00	0.00	16.20
											0.00	0.00	0.00	0.00
											0.00	56.25	0.00	56.25
											0.00	0.00	0.00	0.00
153.25	0.00	0.00	34.57	31.39	0.00	1.54	0.00	0.00	0.00	0.00	6145.88	6249.82	0.00	12395.70
0.00	0.00	0.00	0.00	0.00	0.00	0.00	0.00	0.00	0.00	0.00	0.00	0.00	0.00	0.00
153.25	0.00	0.00	34.57	31.39	0.00	1.54	0.00	0.00	0.00	0.00	6145.88	6249.82	0.00	12395.70
7.75											364.33	667.13	0.00	1031.46
											0.00	0.00	0.00	0.00
8.04			7.13	7.75	0.00						521.56	656.29	0.00	1177.85
											0.00	0.00	0.00	0.00
15.79	0.00	0.00	7.13	7.75	0.00	0.00	0.00	0.00	0.00	0.00	885.89	1323.42	0.00	2209.31
0.00	0.00	0.00	0.00	0.00	0.00	0.00	0.00	0.00	0.00	0.00	0.00	0.00	0.00	0.00
15.79	0.00	0.00	7.13	7.75	0.00	0.00	0.00	0.00	0.00	0.00	885.89	1323.42	0.00	2209.31
											81.38	81.31	0.00	162.68
											0.00	0.00	0.00	0.00
											245.31	176.35	0.00	421.66
											0.00	0.00	0.00	0.00

SI.			5	Sector 1		5	Sector 2	2	5	Sector 3	3	5	Sector 4	
No.	University		31	35	36	31	35	36	31	35	36	31	35	36
0		НО	86.25	116.75					3.61	0.00		0.07	0.00	
3	Jai Prakash Vishwavidhyala, Chapra	RO												
	V.C.Darkharan Carabaia Hairanian Darkharan	НО	176.92	357.42										
4	K.S.Darbhanga Sanskrit University, Darbhanga	RO												
5	L.N.Mithila University, Darbhanga	НО	110.63	111.13					12.68	0.00		5.42	0.30	
J	L.N.MILINIA UNIVERSITY, DAIDINANYA	RO												
6	Magadh University, Bodh Gaya	НО	123.98	132.33					2.81	69.75				
U	Wagaun University, Duun Gaya	RO												
7	Patna University, Patna	НО	121.03	109.98					196.00	1.55		14.30	8.40	
,	Tatila Ulliversity, Fatila	RO												
8	T.M.Bhagalpur University, Bhagalpur	НО	110.63	118.13					13.03	0.00		5.22	2.70	
0	T.M.Dilayaiput Olliversity, Dilayaiput	RO												
9	Veer Kunwar Singh University, Arrah	НО	65.62	87.83					2.26	0.00		1.58	0.30	
J	veer Kunwar Singii Oliiversity, Affan	RO												
10	Chanakaya National Law Univ.,	НО	262.50	262.50										
10	Chanakaya National Law Oniv.,	RO												
	Total	НО	1322.73	1551.98	0.00	0.00	0.00	0.00	284.12	72.85	0.00	34.37	11.88	0.00
	i utai	RO	0.00	0.00	0.00	0.00	0.00	0.00	0.00	0.00	0.00	0.00	0.00	0.00
	Grand Total		1322.73	1551.98	0.00	0.00	0.00	0.00	284.12	72.85	0.00	34.37	11.88	0.00
	CHHATTISGARH													
1	Hidyatullah National Law University	НО	64.10	201.55										
'	mayatanan National Law Only 6131ty	RO												
2	Indira Kala Sangeet Vish., Raipur	НО	71.23	205.81					7.91	0.00				
2	muna Kala Vangeet 11311., Italpui	RO												
3	Pt. Ravi Shankar Shukla University, Raipur	НО	161.30	109.03					71.33	1.55		34.21	23.50	
J	r t. Havi Ollankai Ollakia Olliversity, Halpui	RO												
	Total	НО	296.63	516.38	0.00	0.00	0.00	0.00	79.23	1.55	0.00	34.21	23.50	0.00
	Total	RO	0.00	0.00	0.00	0.00	0.00	0.00	0.00	0.00	0.00	0.00	0.00	0.00
	Grand Total		296.63	516.38	0.00	0.00	0.00	0.00	79.23	1.55	0.00	34.21	23.50	0.00
	DELHI													
1	Guru Gobind Singh Indraprastha Univ, N. Delhi	НО	84.89	81.12					27.83	27.90		66.49	38.07	
'	Cara Counte Orngii illuraprastita Ullit, N. Dellii	RO												
2	ational Law Univ., Dwarka	НО	57.15	54.40					7.60	0.00				
_	The state of the s	RO												
3	Bharat Ratna Dr. B.R. Ambedkar University, Delhi	НО							13.45	0.00				
J	January, Jeni	RO												

(\ III Lakiis)														
Grand Total		Total		Sector 9	Sector 8	,	Sector 7	:	5	Sector 6	5	5	Sector 5	:
(31+35+36)	36	35	31	(31+35+36)	(31+35+36)	36	35	31	36	35	31	36	35	31
210.56	0.00	116.75	93.81											3.88
0.00	0.00	0.00	0.00											
534.33	0.00	357.42	176.92											
0.00	0.00	0.00	0.00											
240.15	0.00	111.43	128.73											
0.00	0.00	0.00	0.00											
328.87	0.00	202.08	126.79											
0.00	0.00	0.00	0.00											
451.26	0.00	119.93	331.33											
0.00	0.00	0.00	0.00											
249.71	0.00	120.83	128.88											
0.00	0.00	0.00	0.00											
163.91	0.00	93.17	70.74						0.00	5.04	1.28			
0.00	0.00	0.00	0.00											
525.00	0.00	262.50	262.50											
0.00	0.00	0.00	0.00											
3288.13	0.00	1641.75	1646.38	0.00	0.00	0.00	0.00	0.00	0.00	5.04	1.28	0.00	0.00	3.88
0.00	0.00	0.00	0.00	0.00	0.00	0.00	0.00	0.00	0.00	0.00	0.00	0.00	0.00	0.00
3288.13	0.00	1641.75	1646.38	0.00	0.00	0.00	0.00	0.00	0.00	5.04	1.28	0.00	0.00	3.88
265.65	0.00	201.55	64.10											
0.00	0.00	0.00	0.00											
284.94	0.00	205.81	79.13											
0.00	0.00	0.00	0.00											
416.65	0.00	141.83	274.82						0.00	7.75	7.98			
0.00	0.00	0.00	0.00											
967.24	0.00	549.18	418.05	0.00	0.00	0.00	0.00	0.00	0.00	7.75	7.98	0.00	0.00	0.00
0.00	0.00	0.00	0.00	0.00	0.00	0.00	0.00	0.00	0.00	0.00	0.00	0.00	0.00	0.00
967.24	0.00	549.18	418.05	0.00	0.00	0.00	0.00	0.00	0.00	7.75	7.98	0.00	0.00	0.00
327.06	0.00	147.86	179.20						0.00	0.78	0.00			
0.00	0.00	0.00	0.00											
119.15	0.00	54.40	64.75											
0.00	0.00	0.00	0.00											
13.45	0.00	0.00	13.45											
0.00	0.00	0.00	0.00											

SI.				Sector 1			Sector 2	2		Sector 3			Sector 4	
No.	University		31	35	36	31	35	36	31	35	36	31	35	36
	Total	НО	142.04	135.52	0.00	0.00	0.00	0.00	48.88	27.90	0.00	66.49	38.07	0.00
	l Utal	RO	0.00	0.00	0.00	0.00	0.00	0.00	0.00	0.00	0.00	0.00	0.00	0.00
	Grand Total		142.04	135.52	0.00	0.00	0.00	0.00	48.88	27.90	0.00	66.49	38.07	0.00
	GUJARAT													
ī	Bhavnagar University Bhavnagar	НО	149.38	306.48					2.05	0.00		34.77	7.30	
'	Dilavilagai Oliiveisity Dilavilagai	RO												
2	Colored Heimanies Manualakad	НО	196.50	150.02					66.29	1.55		39.37	4.00	
2	Gujarat University Ahmedabad	RO												
2	M.C. Hairraider of Davids Validary (Vintel)	НО	403.31	292.77		18.25			89.64	45.35		164.21	78.00	
3	M.S. University of Baroda, Vadodara (Kutch)	RO												
	N d O C all C S D a	НО	104.08	124.99					20.23	0.00		19.09	6.14	
4	North Gujarat University Patan	RO												
_	0.1.0.101.5.800	НО	485.05	340.64		3.88			131.30	76.72		85.35	37.65	
5	Sardar Patel University Vallabh	RO												
		НО	210.13	362.62					42.90	1.55		34.72	17.76	
6	Saurashtra University Rajkot	RO												
		НО	187.61	151.20					5.61	0.00		19.65	5.85	
7	South Gujarat University Surat	RO												
		НО	0.22	7.74								0.60	1.39	
8	Dharmsigh Desai Univ., Nadiad	RO												
		НО	67.59	78.32										
9	Gujarat National Law University, Banaskantha	RO												
		НО	1803.87	1814.77	0.00	22.13	0.00	0.00	358.03	125.18	0.00	397.75	158.08	0.00
	Total	RO	0.00	0.00	0.00	0.00	0.00	0.00	0.00	0.00	0.00	0.00	0.00	0.00
	Grand Total		1803.87	1814.77	0.00	22.13	0.00	0.00	358.03	125.18	0.00	397.75	158.08	0.00
	GOA													
		НО	189.20	138.14		15.94			71.25	57.35		16.04	9.83	
1	Goa University Goa	RO												
		НО	189.20	138.14	0.00	15.94	0.00	0.00	71.25	57.35	0.00	16.04	9.83	0.00
	Total	RO	0.00	0.00	0.00	0.00	0.00	0.00	0.00	0.00	0.00	0.00	0.00	0.00
	Grand Total		189.20	138.14	0.00	15.94	0.00	0.00	71.25	57.35	0.00	16.04	9.83	0.00
	HARYANA													
		НО	88.22	97.46					35.65	62.00		10.06	6.67	
1	Bhagat Phool Singh Mahila Vishwavidyalay, Sonepat	RO												
		НО							22.88	0.00		7.50	4.88	
2	Ch. Charan Singh Haryana Agril. University, Hissar	RO												
		110												

	Sector 5	5	5	Sector 6	5		Sector 7	,	Sector 8	Sector 9		Total		Count Tabel
31	35	36	31	35	36	31	35	36	(31+35+36)	(31+35+36)	31	35	36	Grand Total (31+35+36)
0.00	0.00	0.00	0.00	0.78	0.00	0.00	0.00	0.00	0.00	0.00	257.41	202.26	0.00	459.67
0.00	0.00	0.00	0.00	0.00	0.00	0.00	0.00	0.00	0.00	0.00	0.00	0.00	0.00	0.00
0.00	0.00	0.00	0.00	0.78	0.00	0.00	0.00	0.00	0.00	0.00	257.41	202.26	0.00	459.67
											186.19	313.78	0.00	499.97
											0.00	0.00	0.00	0.00
											302.16	155.57	0.00	457.73
											0.00	0.00	0.00	0.00
13.97											689.39	416.12	0.00	1105.51
											0.00	0.00	0.00	0.00
7.75											151.15	131.13	0.00	282.28
											0.00	0.00	0.00	0.00
10.54											716.12	455.01	0.00	1171.13
											0.00	0.00	0.00	0.00
1.55						6.71	6.71	0.00			296.01	388.63	0.00	684.64
											0.00	0.00	0.00	0.00
20.00											232.86	157.05	0.00	389.91
											0.00	0.00	0.00	0.00
			0.78	26.66	0.00						1.60	35.79	0.00	37.39
											0.00	0.00	0.00	0.00
			2.06	37.28	0.00						69.65	115.60	0.00	185.25
											0.00	0.00	0.00	0.00
53.81	0.00	0.00	2.84	63.94	0.00	6.71	6.71	0.00	0.00	0.00	2645.13	2168.68	0.00	4813.81
0.00	0.00	0.00	0.00	0.00	0.00	0.00	0.00	0.00	0.00	0.00	0.00	0.00	0.00	0.00
53.81	0.00	0.00	2.84	63.94	0.00	6.71	6.71	0.00	0.00	0.00	2645.13	2168.68	0.00	4813.81
40.84											333.27	205.32	0.00	538.59
											0.00	0.00	0.00	0.00
40.84	0.00	0.00	0.00	0.00	0.00	0.00	0.00	0.00	0.00	0.00	333.27	205.32	0.00	538.59
0.00	0.00	0.00	0.00	0.00	0.00	0.00	0.00	0.00	0.00	0.00	0.00	0.00	0.00	0.00
40.84	0.00	0.00	0.00	0.00	0.00	0.00	0.00	0.00	0.00	0.00	333.27	205.32	0.00	538.59
			1.28	5.04	0.00						135.21	171.17	0.00	306.38
											0.00	0.00	0.00	0.00
											30.38	4.88	0.00	35.26
											0.00	0.00	0.00	0.00

SI.				Sector 1		5	Sector 2	2	5	Sector 3		5	Sector 4	
No.	University		31	35	36	31	35	36	31	35	36	31	35	36
3	Deen Bandhu Chhotu Ram University of Sc. And	НО	109.77	105.71					23.41	60.45		50.84	43.85	
	Tech., Murthal	RO												
	C	НО	105.63	140.59					145.51	37.98		87.85	64.65	
4	Guru Jambheswar University, Hissar	RO												
-	V-III - III V-III -	НО	370.94	314.53		31.24			203.89	5.43		91.93	40.26	
5	Kurukshetra University, Kurukshetra	RO												
	MILELIA Describilità de la Distri	НО	174.58	484.21		14.63			306.82	145.70		194.45	112.02	
6	Maharishi Dayanand University, Rohtak	RO												
-	01 D 111111 1 2 01	НО	78.07	89.06					2.07	0.00		49.45	15.22	
7	Ch. Devi lal University Sirsa	RO												
	Tatal	НО	927.20	1231.56	0.00	45.87	0.00	0.00	740.23	311.55	0.00	492.08	287.55	0.00
	Total	RO	0.00	0.00	0.00	0.00	0.00	0.00	0.00	0.00	0.00	0.00	0.00	0.00
	Grand Total		927.20	1231.56	0.00	45.87	0.00	0.00	740.23	311.55	0.00	492.08	287.55	0.00
	HIMACHAL PRADESH													
1	Himachal Pradesh University, Shimla	НО	230.19	547.02					582.59	15.35		13.11	4.80	
1	minacinal Fradesii Ulliversity, Sillillia	RO												
2	IIT Advance Caudice Chimle	НО							0.00	58.13				
2	IIT Advance Studies, Shimla	RO												
2	Ilimaalad Daadaal Maiski Walaa Dalamaa	НО										31.63	6.90	
3	Himachal Pradesh Krishi Vishv., Palampur	RO												
4	Y.S. Parmar University of Horticulture and Forestry,	НО										26.19	8.10	
	Nauni	RO												
	Total	НО	230.19	547.02	0.00	0.00	0.00	0.00	582.59	73.48	0.00	70.93	19.80	0.00
	Total	RO	0.00	0.00	0.00	0.00	0.00	0.00	0.00	0.00	0.00	0.00	0.00	0.00
	Grand Total		230.19	547.02	0.00	0.00	0.00	0.00	582.59	73.48	0.00	70.93	19.80	0.00
	JAMMU & KASHMIR													
1	Jammu University, Jammu	НО	210.78	312.45		6.08			352.83	81.57		54.71	22.45	
'	Janning Oniversity, Janning	RO												
2	Value Hairania Cairana	НО	264.28	2008.75		20.50			187.49	1.55		99.52	41.87	
2	Kashmir University Srinagar	RO												
2	Char a Kashmir Ilnin of Ai C-i O Tt C-i	НО	28.93	0.00								27.81	0.70	
3	Sher-e-Kashmir Univ. of Agri. Sci. & Tech. Srinagar	RO												
	Chri Mara Waishan Davi III i W. e. V	НО	70.07	156.26					8.33	0.00		23.39	13.30	
4	Shri Mata Vaishno Devi Uni.(Katra)	RO												
c	Daha Chulam Chah D. J. H.;;;	НО	63.19	63.15										
5	Baba Ghulam Shah Bad. Univ.	RO												

Grand Total		Total		Sector 9	Sector 8	7	Sector 7		5	Sector 6	5	5	Sector 5	:
(31+35+36)	36	35	31	(31+35+36)	(31+35+36)	36	35	31	36	35	31	36	35	31
445.95	0.00	259.85	186.10						0.00	49.84	2.08			
0.00	0.00	0.00	0.00											
582.20	0.00	243.22	338.99											
0.00	0.00	0.00	0.00											
1061.11	0.00	360.21	700.90											2.90
0.00	0.00	0.00	0.00											
1448.41	0.00	749.68	698.74						0.00	7.75	8.26			
0.00	0.00	0.00	0.00											
279.39	0.00	147.72	131.67						0.00	43.44	2.08			
0.00	0.00	0.00	0.00											
4158.71	0.00	1936.72	2221.98	0.00	0.00	0.00	0.00	0.00	0.00	106.06	13.70	0.00	0.00	2.90
0.00	0.00	0.00	0.00	0.00	0.00	0.00	0.00	0.00	0.00	0.00	0.00	0.00	0.00	0.00
4158.71	0.00	1936.72	2221.98	0.00	0.00	0.00	0.00	0.00	0.00	106.06	13.70	0.00	0.00	2.90
1405.09	0.00	567.17	837.92											12.03
0.00	0.00	0.00	0.00											
58.13	0.00	58.13	0.00											
0.00	0.00	0.00	0.00											
38.53	0.00	6.90	31.63											
0.00	0.00	0.00	0.00											
34.29	0.00	8.10	26.19											
0.00	0.00	0.00	0.00											
1536.04	0.00	640.30	895.74	0.00	0.00	0.00	0.00	0.00	0.00	0.00	0.00	0.00	0.00	12.03
0.00	0.00	0.00	0.00	0.00	0.00	0.00	0.00	0.00	0.00	0.00	0.00	0.00	0.00	0.00
1536.04	0.00	640.30	895.74	0.00	0.00	0.00	0.00	0.00	0.00	0.00	0.00	0.00	0.00	12.03
1060.60	0.00	416.47	644.13											19.72
0.00	0.00	0.00	0.00											
2656.58	0.00	2059.92	596.67						0.00	7.75	4.33			20.54
0.00	0.00	0.00	0.00											
57.44	0.00	0.70	56.74											
0.00	0.00	0.00	0.00											
277.66	0.00	174.60	103.06						0.00	5.04	1.28			
0.00	0.00	0.00	0.00											
126.34	0.00	63.15	63.19											
0.00	0.00	0.00	0.00											

SI.			5	Sector 1		5	Sector 2	2	5	Sector 3	3	٤	Sector 4	
No.	University		31	35	36	31	35	36	31	35	36	31	35	36
		НО	637.26	2540.61	0.00	26.58	0.00	0.00	548.65	83.12	0.00	205.43	78.32	0.00
	Total	RO	0.00	0.00	0.00	0.00	0.00	0.00	0.00	0.00	0.00	0.00	0.00	0.00
	Grand Total		637.26	2540.61	0.00	26.58	0.00	0.00	548.65	83.12	0.00	205.43	78.32	0.00
	JHARKHAND													
1	n altilitation by the	НО	240.21	228.20					30.61	1.55		47.28	17.28	
1	Ranchi University Ranchi	RO												
2	Sidhu Kanhu Murmu University, Dumka	НО	75.63	256.13					2.05	0.00				
2	Siunu kannu murmu omversity, dumka	RO												
3	Vinobha Bhave University, Hazaribagh	НО	100.40	275.58					26.10	0.00		4.70	1.70	
J	VIIIODIIA DIIAVE OIIIVEISILY, MAZAMBAYII	RO												
	Total	НО	416.24	759.90	0.00	0.00	0.00	0.00	58.76	1.55	0.00	51.98	18.98	0.00
	lutai	RO	0.00	0.00	0.00	0.00	0.00	0.00	0.00	0.00	0.00	0.00	0.00	0.00
	Grand Total		416.24	759.90	0.00	0.00	0.00	0.00	58.76	1.55	0.00	51.98	18.98	0.00
	KARNATKA													
1	Bangalore University Bangalore	НО	272.94	203.68		32.49			225.83	31.78		103.97	41.86	
'	Dailyalore Olliversity Dailyalore	RO												
2	Davangere University, Davangere	НО	150.07	470.13										
	Durangoro omrosity, Darangoro	RO												
3	Gulbarga University Gulbarga	НО	160.99	271.61					38.23	0.00		93.01	25.16	
Ů	Calburga Chirototty Calburga	RO												
4	Kannada University, Hampi	НО	69.79	68.25		14.78			37.96	0.00		6.68	1.60	
·	Kumuu Siirisisti, Tumpi	RO												
5	Karnatak University Dharwad	НО	317.92	684.19		29.39			274.51	1838.69		112.96	20.70	
·		RO												
6	Karnataka State Women's University, Bijapur	НО	135.50	206.17		3.88			2.56	0.00		4.54	1.25	
		RO												
7	Karnataka State Law University, Hubli	НО	0.00	56.25										
	"	RO												
8	Kuvempu University, Shimoga	НО	110.35	122.18					3.38	0.00		58.19	14.46	
		RO												
9	Mangalore University, Mangalore	НО	122.32	158.09		19.13			52.72	76.73		27.07	13.85	
	, ,,	RO												
10	Mysore University, Mysore	НО	231.16	200.67					216.85	42.93		109.13	53.86	
	. ,	RO												
11	National Law School of India University, Bangalore	НО	62.50	70.00					2.05	0.00		0.50	0.30	
	·	RO												

Company		Sector 5		c	Saatar 6			Cootor -	7	Cootor O	Saatar O		Total		(\ III Lakiis)
March   Marc															
March   Marc	31	35	36	31	35	36	31	35	36	(31+35+36)	(31+35+36)	31	35	36	(31+35+36)
	40.27	0.00	0.00	5.61	12.79	0.00	0.00	0.00	0.00	0.00	0.00	1463.79	2714.84	0.00	4178.63
	0.00	0.00	0.00	0.00	0.00	0.00	0.00	0.00	0.00	0.00	0.00	0.00	0.00	0.00	0.00
	40.27	0.00	0.00	5.61	12.79	0.00	0.00	0.00	0.00	0.00	0.00	1463.79	2714.84	0.00	4178.63
1												318.10	247.03	0.00	565.13
												0.00	0.00	0.00	0.00
131/20   277.28   0.00												77.68	256.13	0.00	333.80
												0.00	0.00	0.00	0.00
1888   1888												131.20	277.28	0.00	408.48
0.00												0.00	0.00	0.00	0.00
0.00	0.00	0.00	0.00	0.00	0.00	0.00	0.00	0.00	0.00	0.00	0.00	526.98	780.43	0.00	1307.41
635.23   277.31   0.00   912.54	0.00	0.00	0.00	0.00	0.00	0.00	0.00	0.00	0.00	0.00	0.00	0.00	0.00	0.00	0.00
0.00	0.00	0.00	0.00	0.00	0.00	0.00	0.00	0.00	0.00	0.00	0.00	526.98	780.43	0.00	1307.41
0.00															
15007 470.13 0.00 620.18												635.23	277.31	0.00	912.54
1783												0.00	0.00	0.00	0.00
292.23   296.77   0.00   588.99												150.07	470.13	0.00	620.19
0.00												0.00	0.00	0.00	0.00
128.22   69.85   0.00   189.07												292.23	296.77	0.00	588.99
0.00												0.00	0.00	0.00	0.00
1.28   1.50   0.00   1.28   5.04   0.00												129.22	69.85	0.00	199.07
1.28   5.04   0.00												0.00	0.00	0.00	0.00
1.28       5.04       0.00       147.75       212.46       0.00       360.20         0.00       0.00       0.00       0.00       0.00       0.00       0.00         0.00       0.00       0.00       0.00       0.00       0.00       0.00         171.92       136.64       0.00       0.00       0.00       0.00       0.00         4.84       226.08       248.67       0.00       474.74         0.00       0.00       0.00       0.00       0.00       0.00         15.00       572.15       297.47       0.00       889.61         0.00       0.00       0.00       0.00       0.00         17.83       82.88       70.30       0.00       153.18				8.03	15.50	0.00						742.81	2559.08	0.00	3301.89
0.00												0.00	0.00	0.00	0.00
0.00   56.25   0.00   56.25   0.00				1.28	5.04	0.00						147.75	212.46	0.00	360.20
0.00       0.00       0.00       0.00       0.00         171.92       138.64       0.00       308.56         0.00       0.00       0.00       0.00       0.00         4.84       226.08       248.67       0.00       474.74         0.00       0.00       0.00       0.00       0.00         15.00       572.15       297.47       0.00       869.61         0.00       0.00       0.00       0.00       0.00         17.83       82.88       70.30       0.00       153.18												0.00	0.00	0.00	0.00
171.92       136.64       0.00       308.56         0.00       0.00       0.00       0.00       0.00         4.84       226.08       248.67       0.00       474.74         0.00       0.00       0.00       0.00       0.00         15.00       572.15       297.47       0.00       869.61         0.00       0.00       0.00       0.00       0.00         17.83       82.88       70.30       0.00       153.18												0.00	56.25	0.00	56.25
4.84       0.00       0.00       0.00       0.00       0.00       474.74         0.00       0.00       0.00       0.00       0.00       0.00       0.00         15.00       572.15       297.47       0.00       869.61         0.00       0.00       0.00       0.00       0.00         17.83       82.88       70.30       0.00       153.18												0.00	0.00	0.00	0.00
4.84       226.08       248.67       0.00       474.74         0.00       0.00       0.00       0.00       0.00         15.00       572.15       297.47       0.00       869.61         0.00       0.00       0.00       0.00       0.00         17.83       82.88       70.30       0.00       153.18												171.92	136.64	0.00	308.56
15.00     0.00     0.00     0.00     0.00       15.01     572.15     297.47     0.00     869.61       0.00     0.00     0.00     0.00     0.00       17.83     82.88     70.30     0.00     153.18												0.00	0.00	0.00	0.00
15.00     572.15     297.47     0.00     869.61       0.00     0.00     0.00     0.00     0.00       17.83     82.88     70.30     0.00     153.18	4.84											226.08	248.67	0.00	474.74
17.83     0.00     0.00     0.00     0.00       20.00     0.00     0.00     0.00       30.00     0.00     0.00       40.00     0.00     0.00       50.00     0.00     0.00       153.18												0.00	0.00	0.00	0.00
17.83     82.88     70.30     0.00     153.18	15.00											572.15	297.47	0.00	869.61
												0.00	0.00	0.00	0.00
0.00 0.00 0.00	17.83											82.88	70.30	0.00	153.18
												0.00	0.00	0.00	0.00

SI.				Sector 1		5	Sector 2	2		Sector 3	3		Sector 4	
No.	University		31	35	36	31	35	36	31	35	36	31	35	36
10	University of Assignatural Coloness Depositors	НО										13.79	3.20	
12	University of Agricultural Sciences, Bangalore	RO												
13	Tumkur Univ., Tumkur	НО	9.21	6.25								12.82	11.65	
13	Tulikul Viliy., Tulikul	RO												
14	Rani Chnnamma University,Belagavi	НО	0.00	56.25										
14	Naill Cillillaillilla Ulliversity, Delayavi	RO												
15	University of Agricultural Sciences, Dharwad	НО							10.94	0.00		15.29	1.95	
10	Oliversity of Agricultural Sciences, Dilaiwau	RO												
	Total	НО	1642.76	2573.70	0.00	99.66	0.00	0.00	865.02	1990.12	0.00	557.96	189.84	0.00
	l Utdi	RO	0.00	0.00	0.00	0.00	0.00	0.00	0.00	0.00	0.00	0.00	0.00	0.00
	Grand Total		1642.76	2573.70	0.00	99.66	0.00	0.00	865.02	1990.12	0.00	557.96	189.84	0.00
	KERALA													
1	Calicut University Kozhikode	НО	236.46	209.33					82.08	36.43		37.75	9.60	
	Outloat Outloanly Rozinkout	RO												
2	Cochin University of Sci. & Tech. Kochi	НО	220.54	196.12		18.41			87.95	22.48		58.97	9.58	
2	Occini Oniversity of Oci. & Feeli. Rocin	RO												
3	Kannur University	НО	167.79	177.82					69.20	24.80		8.66	4.35	
·	Rumur Omrosity	RO												
4	Kerala Agricultural University, Thrissur	НО							2.43	0.00				
·	Rolling Ngilvariara Olimorty, Tillioval	RO												
5	Kerala University Thiruvanathapuram	НО	415.39	171.60					644.31	23.44		98.75	16.35	
·	Rosala Silitorotty Tilliaranathaparani	RO												
6	Mahatma Gandhi University Thrissur	НО	154.93	119.61					173.55	30.61		53.30	20.06	
·	manatina danam omrototy rimoda	RO												
7	Sri Sankaracharya University of Sanskrit, Kalady	НО	168.39	314.41					63.62	0.00		23.77	15.86	
	,,,	RO												
	Total	НО	1363.49	1188.88	0.00	18.41	0.00	0.00	1123.13	137.76	0.00	281.20	75.80	0.00
		RO	0.00	0.00	0.00	0.00	0.00	0.00	0.00	0.00	0.00	0.00	0.00	0.00
	Grand Total		1363.49	1188.88	0.00	18.41	0.00	0.00	1123.13	137.76	0.00	281.20	75.80	0.00
	MADHY A PRADESH													
1	Awadesh Pratap Singh Rewa	НО	104.38	145.61					4.10	0.00				
		RO												
2	Barkatullah Vishwa-Vidyalaya Bhopal	НО	182.44	125.16		13.64			17.98	0.00		9.06	0.00	
	, , ,	RO												
3	Devi Ahilya UniversitySagar	НО	122.00	105.33					84.62	1.55		9.36	14.01	
	, , , ,	RO												

														(\ III Lakiis)
	Sector 5	5	5	Sector 6	5	5	Sector 7		Sector 8	Sector 9		Total		Grand Total
31	35	36	31	35	36	31	35	36	(31+35+36)	(31+35+36)	31	35	36	(31+35+36)
											13.79	3.20	0.00	16.99
											0.00	0.00	0.00	0.00
											22.03	17.90	0.00	39.93
											0.00	0.00	0.00	0.00
											0.00	56.25	0.00	56.25
											0.00	0.00	0.00	0.00
											26.22	1.95	0.00	28.17
											0.00	0.00	0.00	0.00
37.67	0.00	0.00	9.31	20.54	0.00	0.00	0.00	0.00	0.00	0.00	3212.38	4774.20	0.00	7986.58
0.00	0.00	0.00	0.00	0.00	0.00	0.00	0.00	0.00	0.00	0.00	0.00	0.00	0.00	0.00
37.67	0.00	0.00	9.31	20.54	0.00	0.00	0.00	0.00	0.00	0.00	3212.38	4774.20	0.00	7986.58
7.75			6.15	7.75	0.00						370.19	263.10	0.00	633.29
											0.00	0.00	0.00	0.00
0.28			5.35	7.75	0.00						391.51	235.92	0.00	627.43
											0.00	0.00	0.00	0.00
			2.14	10.85	0.00						247.78	217.82	0.00	465.60
											0.00	0.00	0.00	0.00
											2.43	0.00	0.00	2.43
											0.00	0.00	0.00	0.00
7.75											1166.20	211.39	0.00	1377.59
											0.00	0.00	0.00	0.00
			5.81	5.81	0.00						387.59	176.09	0.00	563.68
											0.00	0.00	0.00	0.00
			9.79	5.04	0.00						265.57	335.31	0.00	600.88
											0.00	0.00	0.00	0.00
15.78	0.00	0.00	29.24	37.20	0.00	0.00	0.00	0.00	0.00	0.00	2831.27	1439.64	0.00	4270.91
0.00	0.00	0.00	0.00	0.00	0.00	0.00	0.00	0.00	0.00	0.00	0.00	0.00	0.00	0.00
15.78	0.00	0.00	29.24	37.20	0.00	0.00	0.00	0.00	0.00	0.00	2831.27	1439.64	0.00	4270.91
											108.48	145.61	0.00	254.08
											0.00	0.00	0.00	0.00
											223.11	125.16	0.00	348.27
											0.00	0.00	0.00	0.00
											215.98	120.89	0.00	336.87
											0.00	0.00	0.00	0.00

SI.				Sector 1		5	Sector 2	2	5	Sector 3		5	Sector 4	
No.	University		31	35	36	31	35	36	31	35	36	31	35	36
		НО	178.90	380.94					8.95	0.00		21.20	7.45	
4	Jiwaji University, Gwalior	RO												
	M0.01: 1 . 0 . 1 . 1"   1 . 1 . 1 . 1 . 1 . 1 . 1 . 1 . 1 . 1	НО	70.63	71.13					4.10	0.00		6.46	1.85	
5	MG Chitrakoot Gramodya Vishwavidyalaya, Bhopal	RO												
0	N.C. II L Di I	НО	64.00	283.95										
6	National Law Instt., Bhopal	RO												
7	Rani Durgavati Vish. Jabalpur	НО	163.37	144.28					107.34	2.80		21.22	13.50	
7	nanı Durgavatı visn. Jadaipur	RO												
0	Vilean University Ulivin	НО	138.45	531.75										
8	Vikram University, Ujjain	RO												
9	Rajiv Gandhi Proudyogiki Vishvidyalaya	НО	71.50	72.00								2.64	5.50	
ช	najiv danuni Fiduuyoyiki visiiviuyalaya	RO												
	Total	НО	1095.66	1860.13	0.00	13.64	0.00	0.00	227.08	4.35	0.00	69.93	42.31	0.00
	I Utdi	RO	0.00	0.00	0.00	0.00	0.00	0.00	0.00	0.00	0.00	0.00	0.00	0.00
	Grand Total		1095.66	1860.13	0.00	13.64	0.00	0.00	227.08	4.35	0.00	69.93	42.31	0.00
	MAHARASHTRA													
1	SGB Amravati UniversityAmravati	НО	139.52	155.92		14.22			39.62	72.08		44.37	14.77	
'	oud Amiavati omvasityAmiavati	RO												
2	Dr. Baba Saheb Ambedkar Tech. University, Lonere	НО	91.42	73.86								47.86	20.60	
2	DI. Dana Callen Allineakar Fech. Chirestry, Louisie	RO												
3	Dr.BR Ambedkar Marath. University Aurangabad	НО	228.06	467.54		16.19			152.02	22.48		46.32	20.65	
·	Dr. Di Amboukui Muluti. Omfolsky Aufungubu	RO												
4	Mumbai University Mumbai	НО	292.68	237.19					92.52	26.85		8.31	1.80	
7	Mullibal Ciliversity Mullibal	RO												
5	North Maharashtra University Jalgaon	НО	210.29	153.55					26.11	31.00		98.32	30.85	
·	and an analysis of the state of	RO												
6	Pune University, Pune	НО	570.50	266.40		32.03			1015.58	83.84		132.38	50.18	
·		RO												
7	RTM Nagpur University, Nagpur	НО	212.77	162.17					137.42	1.55		51.85	47.92	
·		RO												
8	S.N.D.T Women's University Mumbai	НО	195.53	177.75		34.03			9.09	17.83		24.76	6.00	
	The state of the s	RO												
9	Shivaji University, Kolhapur	НО	246.23	185.87		18.70			116.00	184.11		134.14	88.82	
	,,,	RO												
10	Swami RTM University, Nanded	НО	104.50	187.72					15.49	20.15		18.39	21.25	
	,	RO												

	Sector 5	5	S	Sector 6		5	Sector 7	,	Sector 8	Sector 9		Total		Crand Tabal
31	35	36	31	35	36	31	35	36	(31+35+36)	(31+35+36)	31	35	36	Grand Total (31+35+36)
7.75											216.79	388.39	0.00	605.18
											0.00	0.00	0.00	0.00
0.25											81.43	72.98	0.00	154.40
											0.00	0.00	0.00	0.00
											64.00	283.95	0.00	347.95
											0.00	0.00	0.00	0.00
											291.93	160.58	0.00	452.51
											0.00	0.00	0.00	0.00
											138.45	531.75	0.00	670.20
											0.00	0.00	0.00	0.00
											74.14	77.50	0.00	151.64
											0.00	0.00	0.00	0.00
8.00	0.00	0.00	0.00	0.00	0.00	0.00	0.00	0.00	0.00	0.00	1414.30	1906.79	0.00	3321.09
0.00	0.00	0.00	0.00	0.00	0.00	0.00	0.00	0.00	0.00	0.00	0.00	0.00	0.00	0.00
8.00	0.00	0.00	0.00	0.00	0.00	0.00	0.00	0.00	0.00	0.00	1414.30	1906.79	0.00	3321.09
4.51											242.25	242.77	0.00	485.02
											0.00	0.00	0.00	0.00
			1.28	5.04	0.00						140.56	99.50	0.00	240.06
											0.00	0.00	0.00	0.00
											442.59	510.66	0.00	953.25
											0.00	0.00	0.00	0.00
48.92											442.42	265.85	0.00	708.27
											0.00	0.00	0.00	0.00
											334.73	215.40	0.00	550.13
											0.00	0.00	0.00	0.00
			10.77	7.75	0.00	7.50	0.00	0.00			1768.76	408.17	0.00	2176.93
											0.00	0.00	0.00	0.00
											402.04	211.64	0.00	613.68
											0.00	0.00	0.00	0.00
14.01											277.43	201.57	0.00	479.00
											0.00	0.00	0.00	0.00
20.52			7.18	7.75	0.00						542.77	466.55	0.00	1009.32
											0.00	0.00	0.00	0.00
											138.38	229.12	0.00	367.50
											0.00	0.00	0.00	0.00

SI.				Sector 1		5	Sector 2	2	5	Sector 3		5	Sector 4	
No.	University		31	35	36	31	35	36	31	35	36	31	35	36
11	Calanus Ilaiyasaitu Calanus	НО	0.00	250.00										
11	Solapur University, Solapur	RO												
	Tutal	НО	2291.50	2317.95	0.00	115.18	0.00	0.00	1603.85	459.89	0.00	606.71	302.84	0.00
	Total	RO	0.00	0.00	0.00	0.00	0.00	0.00	0.00	0.00	0.00	0.00	0.00	0.00
	Grand Total		2291.50	2317.95	0.00	115.18	0.00	0.00	1603.85	459.89	0.00	606.71	302.84	0.00
	ORISSA													
1	D. J H D. J	НО	131.80	349.24					11.75	25.03		14.90	8.50	
1	Berhampur University, Berhampur	RO												
0	FIRML III S NI	НО	68.20	67.50		4.13			1.28	0.00		4.49	1.95	
2	Fakir Mohan University, Balasore	RO												
	W 4 0 . W	НО	68.05	68.46					7.35	0.00		12.52	5.15	
3	North Orissa University Baripada	RO												
		НО	74.36	352.46					29.74	0.00		42.09	24.83	
4	Ravanshaw University, Cuttack	RO												
		НО	175.33	154.09					68.69	6.44		18.56	3.45	
5	Sambalpur University, Sambalpur	RO												
		НО	79.58	86.62					2.79	27.13				
6	Sri Jagannath Sanskrit Vish., Puri	RO												
		НО										17.89	7.20	
7	Orissa Univ. of Agriculture & Tech., Bhubaneswar	RO												
		НО	144.63	135.20					54.08	48.05		46.78	18.75	
8	Utkal University, Bhubanswar	RO												
		НО	741.95	1213.58	0.00	4.13	0.00	0.00	175.69	106.65	0.00	157.24	69.83	0.00
	Total	RO	0.00	0.00	0.00	0.00	0.00	0.00	0.00	0.00	0.00	0.00	0.00	0.00
	Grand Total		741.95	1213.58	0.00	4.13	0.00	0.00	175.69	106.65	0.00	157.24	69.83	0.00
	PUNJAB													
		НО	576.45	1033.29					894.67	2079.48		152.64	73.45	
1	Guru Nanak Dev University, Amritsar	RO												
		НО	1.74	0.00					64.00	0.00		228.16	56.98	
2	Punjab Agricultural University, Ludhiana	RO												
		НО	12063.24	345.73		0.57			967.99	233.19		123.05	46.03	
3	Punjab University Chandigah	RO												
		НО										59.18	25.45	
4	Guru Angad Dev Veterinary & Animal Sc. Univ.,	RO												
		НО	274.30	480.14		18.29			294.67	58.51		120.07	67.58	
5	Punjabi University Patiala	RO												
		110												

Sector 9         Total         Grand Total (31+35+36)           (31+35+36)         31         35         36         (31+35+36)           0.00         250.00         0.00         250.00           0.00         0.00         0.00         0.00           0.00         4731.94         3101.21         0.00         7833.15           0.00         4731.94         3101.21         0.00         7833.15           158.46         382.78         0.00         541.23           0.00         0.00         0.00         0.00           78.10         69.45         0.00         147.55           0.00         0.00         0.00         0.00           89.20         78.65         0.00         167.85           0.00         0.00         0.00         0.00	0.00 0.00 4731.94 0.00 4731.94 158.46 0.00 78.10	(31+35+36) 0.00 0.00	(31+35+36) 0.00 0.00		35 0.00	31	36	Sector 6	31	36	Sector 5	31
(31+35+36)       31       35       36       (31+35+36)         0.00       250.00       0.00       250.00         0.00       0.00       0.00       0.00         0.00       4731.94       3101.21       0.00       7833.15         0.00       0.00       0.00       0.00       7833.15         158.46       382.78       0.00       541.23         0.00       0.00       0.00       0.00         78.10       69.45       0.00       147.55         0.00       0.00       0.00       0.00         89.20       78.65       0.00       167.85	0.00 0.00 4731.94 0.00 4731.94 158.46 0.00 78.10	0.00	0.00	0.00			36	35	31	36	35	31
0.00     0.00     0.00     0.00       0.00     4731.94     3101.21     0.00     7833.15       0.00     0.00     0.00     0.00     0.00       0.00     4731.94     3101.21     0.00     7833.15       158.46     382.78     0.00     541.23       0.00     0.00     0.00     0.00       78.10     69.45     0.00     147.55       0.00     0.00     0.00     0.00       89.20     78.65     0.00     167.85	0.00 4731.94 0.00 4731.94 158.46 0.00 78.10	0.00	0.00		0.00							
0.00     4731.94     3101.21     0.00     7833.15       0.00     0.00     0.00     0.00     0.00       0.00     4731.94     3101.21     0.00     7833.15       158.46     382.78     0.00     541.23       0.00     0.00     0.00     0.00       78.10     69.45     0.00     147.55       0.00     0.00     0.00     0.00       89.20     78.65     0.00     167.85	4731.94 0.00 4731.94 158.46 0.00 78.10	0.00	0.00		0.00							
0.00         0.00         0.00         0.00           0.00         4731.94         3101.21         0.00         7833.15           158.46         382.78         0.00         541.23           0.00         0.00         0.00         0.00           78.10         69.45         0.00         147.55           0.00         0.00         0.00         0.00           89.20         78.65         0.00         167.85	0.00 4731.94 158.46 0.00 78.10	0.00	0.00		0.00							
0.00     4731.94     3101.21     0.00     7833.15       158.46     382.78     0.00     541.23       0.00     0.00     0.00     0.00       78.10     69.45     0.00     147.55       0.00     0.00     0.00     0.00       89.20     78.65     0.00     167.85	4731.94 158.46 0.00 78.10			0.00		7.50	0.00	20.54	19.23	0.00	0.00	87.96
158.46 382.78 0.00 541.23 0.00 0.00 0.00 0.00 78.10 69.45 0.00 147.55 0.00 0.00 0.00 0.00 89.20 78.65 0.00 167.85	158.46 0.00 78.10	0.00	0.00		0.00	0.00	0.00	0.00	0.00	0.00	0.00	0.00
0.00     0.00     0.00       78.10     69.45     0.00     147.55       0.00     0.00     0.00     0.00       89.20     78.65     0.00     167.85	0.00 78.10			0.00	0.00	7.50	0.00	20.54	19.23	0.00	0.00	87.96
0.00     0.00     0.00       78.10     69.45     0.00     147.55       0.00     0.00     0.00     0.00       89.20     78.65     0.00     167.85	0.00 78.10											
78.10     69.45     0.00     147.55       0.00     0.00     0.00     0.00       89.20     78.65     0.00     167.85	78.10											
0.00         0.00         0.00         0.00           89.20         78.65         0.00         167.85												
89.20 78.65 0.00 167.85												
	0.00											
0.00 0.00 0.00 0.00	89.20						0.00	5.04	1.28			
	0.00											
147.46 382.33 0.00 529.79	147.46						0.00	5.04	1.28			
0.00 0.00 0.00 0.00	0.00											
262.58 163.98 0.00 426.56	262.58											
0.00 0.00 0.00 0.00	0.00											
82.37 113.75 0.00 196.12	82.37											
0.00 0.00 0.00 0.00	0.00											
17.89 7.20 0.00 25.09	17.89											
0.00 0.00 0.00 0.00	0.00											
245.50 202.00 0.00 447.50	245.50											
0.00 0.00 0.00 0.00	0.00											
0.00 1081.56 1400.13 0.00 2481.69	1081.56	0.00	0.00	0.00	0.00	0.00	0.00	10.08	2.56	0.00	0.00	0.00
0.00 0.00 0.00 0.00	0.00	0.00	0.00	0.00	0.00	0.00	0.00	0.00	0.00	0.00	0.00	0.00
0.00 1081.56 1400.13 0.00 2481.69	1081.56	0.00	0.00	0.00	0.00	0.00	0.00	10.08	2.56	0.00	0.00	0.00
1630.84 3193.97 0.00 4824.81	1630.84						0.00	7.75	7.08			
0.00 0.00 0.00	0.00											
293.90 56.98 0.00 350.88	293.90											
0.00 0.00 0.00 0.00	0.00											
13154.85 624.96 0.00 13779.81	13154.85											
0.00 0.00 0.00 0.00	0.00											
59.18 25.45 0.00 84.63	59.18											
0.00 0.00 0.00 0.00	0.00											
718.35 606.24 0.00 1324.59	718.35											11.02
0.00 0.00 0.00 0.00	0.00											

SI.				Sector 1		5	Sector 2	2	5	Sector 3		5	Sector 4	
No.	University		31	35	36	31	35	36	31	35	36	31	35	36
	TI D'' O HINZ III' (I DZI	НО	72.70	144.19								0.50	0.50	
6	The Rajiv Gandhi National Univ. of Law, Patiala	RO												
	Taal	НО	12988.43	2003.35	0.00	18.86	0.00	0.00	2221.33	2371.19	0.00	683.60	269.99	0.00
	Total	RO	0.00	0.00	0.00	0.00	0.00	0.00	0.00	0.00	0.00	0.00	0.00	0.00
	Grand Total		12988.43	2003.35	0.00	18.86	0.00	0.00	2221.33	2371.19	0.00	683.60	269.99	0.00
	RAJASTHAN													
1	Jai Narain Vyas University Jodhpur	НО	185.09	567.44		23.94			110.18	3.10		46.27	7.35	
'	Jai warami vyas vinversity Jounpur	RO												
2	Maharshi Dayanand Saraswati Uni. Ajmer	НО	115.50	120.77					35.79	1.55		8.70	2.50	
2	manaisiii Dayananu Salaswati Olii. Ajiilei	RO												
2	Makes 1-1 Califordia Hairocciae Hilainea	НО	142.45	306.17		14.73			150.88	0.00		31.82	17.09	
3	Mohan Lal Sukhadia University Udaipur	RO												
	Delegation Haliconia, Johns	НО	401.92	299.20					1444.47	18.76		161.28	28.23	
4	Rajasthan University Jaipur	RO												
-	Wie III Son See Wie	НО							15.56	0.00				
5	Kota University, Kota	RO												
c	Making Line Halmania, Lillians	НО	64.00	64.00								3.70	0.50	
6	National Law University, Jodhpur	RO												
	Total	НО	908.96	1357.57	0.00	38.67	0.00	0.00	1756.89	23.41	0.00	251.77	55.67	0.00
	ludi	RO	0.00	0.00	0.00	0.00	0.00	0.00	0.00	0.00	0.00	0.00	0.00	0.00
	Grand Total		908.96	1357.57	0.00	38.67	0.00	0.00	1756.89	23.41	0.00	251.77	55.67	0.00
	TAMIL NADU													
1	Alagappa University, Karaikudi	НО	165.07	156.61		16.29			56.10	72.46		82.53	32.00	
ı	Alayappa Diliversity, Katalkuul	RO												
2	Anna University, Chennai	НО	469.15	387.20		1.76			110.56	314.43		120.89	82.93	
	Anna Omreisity, offemal	RO												
3	Annamalai University, Annamalainagar	НО	500.68	262.52					62.38	140.66		609.14	205.83	
J	Amamalai Omversity, Amamalamagai	RO												
4	Bharthiar University Coimbatore	НО	408.42	335.56		20.08			181.44	2.28		69.73	41.05	
4	Dirai ciridi. Oliiversicy. Goliillagrafe	RO												
Ę	Bharthidesan University Tiruchirapalli	НО	288.43	182.78					45.38	26.35		131.81	45.35	
5	onarthiuesan university fifuchirapani	RO												
c	Madrae University Channel	НО	406.03	170.96		4.35			278.27	44.56		142.74	30.30	
6	Madras University Chennai	RO												
7	Madurai Kamraj University Madurai	НО	447.98	205.66		18.42			433.36	177.86		154.22	77.67	
7	mauurdi Kaliiraj Viiiversity Madurai	RO												

5	Sector 5	5	5	Sector 6	5	9	Sector 7	7	Sector 8	Sector 9		Total		C IT L
31	35	36	31	35	36	31	35	36	(31+35+36)	(31+35+36)	31	35	36	Grand Total (31+35+36)
			0.78	27.90	0.00						73.98	172.59	0.00	246.57
											0.00	0.00	0.00	0.00
11.02	0.00	0.00	7.86	35.65	0.00	0.00	0.00	0.00	0.00	0.00	15931.10	4680.17	0.00	20611.28
0.00	0.00	0.00	0.00	0.00	0.00	0.00	0.00	0.00	0.00	0.00	0.00	0.00	0.00	0.00
11.02	0.00	0.00	7.86	35.65	0.00	0.00	0.00	0.00	0.00	0.00	15931.10	4680.17	0.00	20611.28
5.68											371.17	577.89	0.00	949.06
											0.00	0.00	0.00	0.00
											159.99	124.82	0.00	284.81
											0.00	0.00	0.00	0.00
											339.88	323.26	0.00	663.14
											0.00	0.00	0.00	0.00
22.94											2030.61	346.18	0.00	2376.79
											0.00	0.00	0.00	0.00
											15.56	0.00	0.00	15.56
											0.00	0.00	0.00	0.00
											67.70	64.50	0.00	132.20
											0.00	0.00	0.00	0.00
28.62	0.00	0.00	0.00	0.00	0.00	0.00	0.00	0.00	0.00	0.00	2984.91	1436.65	0.00	4421.56
0.00	0.00	0.00	0.00	0.00	0.00	0.00	0.00	0.00	0.00	0.00	0.00	0.00	0.00	0.00
28.62	0.00	0.00	0.00	0.00	0.00	0.00	0.00	0.00	0.00	0.00	2984.91	1436.65	0.00	4421.56
											319.99	261.07	0.00	581.07
											0.00	0.00	0.00	0.00
											702.35	784.56	0.00	1486.91
											0.00	0.00	0.00	0.00
6.97											1179.17	609.01	0.00	1788.18
											0.00	0.00	0.00	0.00
8.05											687.71	378.89	0.00	1066.60
											0.00	0.00	0.00	0.00
			8.91	7.75	0.00						474.54	262.23	0.00	736.77
											0.00	0.00	0.00	0.00
19.14											850.52	245.83	0.00	1096.34
											0.00	0.00	0.00	0.00
4.52											1058.52	461.19	0.00	1519.71
											0.00	0.00	0.00	0.00

No.   Prince (Prince	SI.				Sector 1		5	Sector 2	2		Sector 3	3		Sector 4	
Mathematic Statement University, Trinolate   100   222.74   101.20   1.02   1.02   1.00   1		University		31	35	36	31	35	36	31	35	36	31	35	36
Notice   Part   Part	0	Manager Control III in the Time In F	НО	154.84	174.86					123.05	113.54		56.00	16.20	
Marke Texas Reconsist University, Science   100   11426   11	ď	Manonmaniam Sundaranar University, Tiruneiveii	RO												
Peripa University Sales	0	Makes Torre Wester's Heisenia Vedelleral	НО	233.74	181.28		14.24			1.00	0.00		8.91	7.35	
Purple University Salem   Final Purple University Salem   Fi	9	Mother Teresa Women's University, Addalkanai	RO												
10   10   10   10   10   10   10   10	10	D. S. H. S. S. O. L.	НО	138.05	114.26					33.92	0.00		84.73	33.00	
Matericlysteps   Enclosures	IU	renyar university baiem	RO												
Tamil University, Thanjewar	11	Sri Chandrasekharendra Saraswathi Viswa	НО												
Tamillode Agricultural University, Cainchatero   Fig.		Mahavidyalaya, Kanchipuram	RO												
RO	40	T	НО	84.93	172.03					23.29	27.90		10.69	2.00	
Taminata Agricultural University Endinature   Ro   Ro   Ro   Ro   Ro   Ro   Ro   R	12	Tamil University, Thanjavur	RO												
14   Tamilradu Dr. Ambedir Law University   HD   83.20   88.97	40	T. T. I. A. S. B. 1811 S. A. S. A. S.	НО	8.55	12.33					7.86	37.20		198.13	56.65	
Taminadu Dr. Ambedat Law University   RO	13	Tamilnadu Agricultural University, Coimbatore	RO												
Tamin Madu Physical EDN. 8. Sparts Univ.   Ho   0.00   58.03   Ro   Ro   Ro   Ro   Ro   Ro   Ro   R			НО	63.20	68.97								3.42	1.60	
Total   Made Physical EDN. & Sports Univ.   R0	14	Tamilnadu Dr. Ambedar Law University	RO												
R0			НО	0.00	56.03										
Total	15	Tamil Nadu Physical EDN. & Sports Univ.	RO												
RO			НО	0.94	0.00								2.50	0.05	
Total   RO   0.00   0	16	Tamilnadu Dr. M.G.R. Medical University, Chennai	RO												
Ro			НО	3370.01	2481.04	0.00	75.13	0.00	0.00	1356.60	957.25	0.00	1675.44	631.97	0.00
UTTAR PRADESH		Total	RO	0.00	0.00	0.00	0.00	0.00	0.00	0.00	0.00	0.00	0.00	0.00	0.00
Ho   97.28   118.02   2.89   0.00   9.78   4.42		Grand Total		3370.01	2481.04	0.00	75.13	0.00	0.00	1356.60	957.25	0.00	1675.44	631.97	0.00
Bundelkhand University Jhansi   R0		UTTAR PRADESH													
R0	1	Destruction to the second	НО	97.28	118.02					2.89	0.00		9.78	4.42	
Ch. Charan Singh, Meerut   R0   R0	- 1	Bundelknand University Jnansi	RO												
RO	2	Ch Charan Circh Magnet	НО	140.57	208.38					92.29	0.00		16.14	2.90	
Ch. Shahuji Maharaj University Kanpur	2	un. unaran oniyin, Meerut	RO												
RO	2	Ch Chahuii Maharri II-iiit V	НО	89.84	69.87								5.76	1.30	
D.D.U Gorakhpur University, Gorakhpur   RO	3	un. onanuji manaraj University Kanpur	RO												
R0		DDHO H. H. Y. O. H.	НО	145.62	92.12					192.62	1.55		70.72	24.85	
Dr. Bhim Rao Ambedkar University, Agra   RO	4	D.D.O Gorakhpur University, Gorakhpur	RO												
R0			НО	123.09	100.25					34.01	0.00				
6 Dr. RML Avadh University, Faizabad  RO  HO 210.41 274.10 4.10 0.00 0.54 0.00  7 Jagadguru Rambhadracharya Handicapped University	5	Ur. Bhim Kao Ambedkar University, Agra	RO												
R0			НО	204.50	184.86					3.62	0.00		11.06	1.50	
7 Jagadguru Rambhadracharya Handicapped University	6	Dr. KML Avadh University, Faizabad	RO												
/ Jagadguru Kambhadracharya Handicapped University			НО	210.41	274.10					4.10	0.00		0.54	0.00	
RO RO	7	Jagadguru Rambhadracharya Handicapped University	RO												

Grand Total		Total		Sector 9	Sector 8	7	Sector		5	Sector 6	5	5	Sector 5	
(31+35+36)	36	35	31	(31+35+36)	(31+35+36)	36	35	31	36	35	31	36	35	31
702.26	0.00	312.35	389.91						0.00	7.75	6.01			50.00
0.00	0.00	0.00	0.00											
446.52	0.00	188.63	257.90											
0.00	0.00	0.00	0.00											
418.06	0.00	158.11	259.96						0.00	10.85	3.26			
0.00	0.00	0.00	0.00											
0.00	0.00	0.00	0.00											
0.00	0.00	0.00	0.00											
325.41	0.00	201.93	123.48						0.00	0.00	4.57			
0.00	0.00	0.00	0.00											
320.71	0.00	106.18	214.53											
0.00	0.00	0.00	0.00											
158.12	0.00	90.72	67.40						0.00	20.15	0.78			
0.00	0.00	0.00	0.00											
56.03	0.00	56.03	0.00											
0.00	0.00	0.00	0.00											
3.48	0.00	0.05	3.43											
0.00	0.00	0.00	0.00											
10706.16	0.00	4116.77	6589.39	0.00	0.00	0.00	0.00	0.00	0.00	46.50	23.54	0.00	0.00	88.68
0.00	0.00	0.00	0.00	0.00	0.00	0.00	0.00	0.00	0.00	0.00	0.00	0.00	0.00	0.00
10706.16	0.00	4116.77	6589.39	0.00	0.00	0.00	0.00	0.00	0.00	46.50	23.54	0.00	0.00	88.68
246.21	0.00	130.19	116.03						0.00	7.75	6.08			
0.00	0.00	0.00	0.00											
460.28	0.00	211.28	249.00											
0.00	0.00	0.00	0.00											
166.77	0.00	71.17	95.60											
0.00	0.00	0.00	0.00											
538.33	0.00	118.52	419.81											10.85
0.00	0.00	0.00	0.00											
257.36	0.00	100.25	157.11											
0.00	0.00	0.00	0.00											
405.53	0.00	186.36	219.17											
0.00	0.00	0.00	0.00											
495.46	0.00	279.14	216.33						0.00	5.04	1.28			
0.00	0.00	0.00	0.00											

SI.			5	Sector 1		5	Sector 2	2	5	Sector 3	3	5	Sector 4	
No.	University		31	35	36	31	35	36	31	35	36	31	35	36
		НО	193.18	343.39					1321.89	21.52		103.58	30.70	
8	Lucknow University Lucknow	RO												
0	MC V-L: Vilanda V	НО	82.81	70.63								0.48	0.25	
9	MG Kashi Vidyapith, Varanasi	RO												
10	MJP Rohilkhand University, Bareilly	НО	102.94	91.56					5.63	0.00		20.86	8.62	
10	MJI NOINKIIANU ONIVEISILY, DALENIY	RO												
11	S Sanskrit Vishvvidyalaya, Varanasi	НО	86.50	68.50					13.97	0.00		3.23	0.55	
11	S Saliskilt vislivviuyalaya, valallasi	RO												
12	V.B.S. Purvanchal University, Jaunpur	НО	97.36	168.89								12.93	6.87	
12	V.D.S. I UIVANCIIAI ONIVEISITY, JAUNPUI	RO												
13	Chandra Shekhar Azad University of Agriculture &	НО							4.10	0.00				
	Technology, Kanpur	RO												
14	Dr. Ram Manohar Lohiya National Law Univ.	НО	45.00	45.00										
.,	Dr. Halli Marional Colling National Caw Ollin.	RO												
15	Khwaja Moinuddin Chishti Urdu Arbi-Farsi Univ.,	НО	0.00	250.00										
13	Kiiwaja Mumauum omanti otaa Aturraisi ome.,	RO												
	Total	НО	1619.09	2085.55	0.00	0.00	0.00	0.00	1675.13	23.07	0.00	255.07	81.96	0.00
	rotur	RO	0.00	0.00	0.00	0.00	0.00	0.00	0.00	0.00	0.00	0.00	0.00	0.00
	Grand Total		1619.09	2085.55	0.00	0.00	0.00	0.00	1675.13	23.07	0.00	255.07	81.96	0.00
	UTTARANCHAL (UTTRAKHAND)													
1	GB Pant Agricultural University, Pantnagar	НО	8.41	2.00					81.37	0.00		13.60	4.65	
		RO												
2	Kumaun University, Nainital	НО	213.80	148.46					152.62	84.68		45.51	16.85	
		RO												
3	Doon University	НО	94.52	200.18					3.10	30.23		14.34	8.20	
	,	RO												
4	Uttrakhand Sanskrit Univ., Hardwar	НО	0.00	56.25										
		RO												
	Total	НО	316.73	406.89	0.00	0.00	0.00	0.00	237.08	114.90	0.00	73.45	29.70	0.00
		RO	0.00	0.00	0.00	0.00	0.00	0.00	0.00	0.00	0.00	0.00	0.00	0.00
	Grand Total		316.73	406.89	0.00	0.00	0.00	0.00	237.08	114.90	0.00	73.45	29.70	0.00
	WEST BENGAL													
1	Bengal Engg. & Sc. University,	НО	335.80	312.32					1.46	0.00		39.86	17.40	
		RO												
2	Bidhan Chandra Krishi Vish., Mohanpur	НО							2.07	0.00		5.62	0.50	
	,	RO												

5	Sector 5	5	5	Sector 6	5	5	Sector 7	7	Sector 8	Sector 9		Total		C LT.L
31	35	36	31	35	36	31	35	36	(31+35+36)	(31+35+36)	31	35	36	Grand Total (31+35+36)
7.75											1626.40	395.61	0.00	2022.00
											0.00	0.00	0.00	0.00
											83.29	70.88	0.00	154.17
											0.00	0.00	0.00	0.00
											129.43	100.18	0.00	229.60
											0.00	0.00	0.00	0.00
											103.70	69.05	0.00	172.75
											0.00	0.00	0.00	0.00
											110.29	175.76	0.00	286.05
											0.00	0.00	0.00	0.00
											4.10	0.00	0.00	4.10
											0.00	0.00	0.00	0.00
											45.00	45.00	0.00	90.00
											0.00	0.00	0.00	0.00
											0.00	250.00	0.00	250.00
											0.00	0.00	0.00	0.00
18.60	0.00	0.00	7.36	12.79	0.00	0.00	0.00	0.00	0.00	0.00	3575.25	2203.36	0.00	5778.61
0.00	0.00	0.00	0.00	0.00	0.00	0.00	0.00	0.00	0.00	0.00	0.00	0.00	0.00	0.00
18.60	0.00	0.00	7.36	12.79	0.00	0.00	0.00	0.00	0.00	0.00	3575.25	2203.36	0.00	5778.61
											103.37	6.65	0.00	110.02
											0.00	0.00	0.00	0.00
											411.93	249.99	0.00	661.92
											0.00	0.00	0.00	0.00
			0.78	27.90	0.00						112.74	266.50	0.00	379.24
											0.00	0.00	0.00	0.00
											0.00	56.25	0.00	56.25
											0.00	0.00	0.00	0.00
0.00	0.00	0.00	0.78	27.90	0.00	0.00	0.00	0.00	0.00	0.00	628.04	579.39	0.00	1207.43
0.00	0.00	0.00	0.00	0.00	0.00	0.00	0.00	0.00	0.00	0.00	0.00	0.00	0.00	0.00
0.00	0.00	0.00	0.78	27.90	0.00	0.00	0.00	0.00	0.00	0.00	628.04	579.39	0.00	1207.43
						19.38	19.38	0.00			396.50	349.09	0.00	745.59
											0.00	0.00	0.00	0.00
											7.69	0.50	0.00	8.19
											0.00	0.00	0.00	0.00

SI.				Sector 1	L		Sector 2	2		Sector 3	3		Sector 4	
No.	University		31	35	36	31	35	36	31	35	36	31	35	36
		НО	172.41	304.37					135.02	220.90		60.96	30.25	
3	Burdwan University, Burdwan	RO												
	01 11 17.11	НО	790.08	538.12		19.64			773.93	89.82		138.84	38.05	
4	Calcutta University, Kolkata	RO												
	Indiana Hairraita Wallada	НО	475.36	410.70		31.24			445.72	211.31		127.32	63.11	
5	Jadavpur University, Kolkata	RO												
e.	Kalyani University, Kalyani	НО	318.32	267.14					62.31	24.41		57.90	33.81	
6	Kalyani University, Kalyani	RO												
7	North Bengal University, Darjeeling	НО	198.49	130.14		20.11			155.62	30.23		33.09	20.10	
,	North Dengal University, Darjeening	RO												
8	Rabindra Bharti University, Kolkata	НО	129.42	135.67					31.84	27.90		19.12	5.00	
Ü	naumara bilarti omversity, kokata	RO												
9	The W.B. National University of Juridicial, Kolkatta	НО	63.87	154.21								3.45	2.00	
·	The H.D. Haddia officially of Gardina, Rokatta	RO												
10	Vidya Sagar University, Midnapore	НО	178.17	148.09		15.61			40.12	30.23		24.92	25.62	
	Taylo Sagar Canada, para manapata	RO												
11	Presidency University, Kolkata	НО	288.13	396.48					10.77	39.53		17.73	6.45	
		RO												
12	West Bengal University of Technology, Kolkatta	НО	174.94	165.76								12.37	8.55	
	V 1 VI	RO												
	Total	НО	3124.98	2962.98	0.00	86.59	0.00	0.00	1658.85	674.32	0.00	541.20	250.84	0.00
		RO	0.00	0.00	0.00	0.00	0.00	0.00	0.00	0.00	0.00	0.00	0.00	0.00
	Grand Total		3124.98	2962.98	0.00	86.59	0.00	0.00	1658.85	674.32	0.00	541.20	250.84	0.00
	Grand Total	H0	38993.12	34467.81	0.00	673.69	0.00	0.00	17551.22	9950.04	0.00	7806.42	3067.93	0.00
		RO	0.00	0.00	0.00	0.00	0.00	0.00	0.00	0.00	0.00	0.00	0.00	0.00
	Total		38993.12	34467.81	0.00	673.69	0.00	0.00	17551.22	9950.04	0.00	7806.42	3067.93	0.00
	7.10.181		004	440403.05	00000	0/2.27	00.00		44072 75	2007.15		4000.00	0.07-00	
	Total Central Univ			142194.66	33629.43	312.69	334.00	0.00	11248.57	3085.16	0.00	1898.42	945.39	0.00
	Total Deemed Univ		4003.90	3813.24	0.00	184.32	565.50	0.00	1045.86	768.99	0.00	685.75	426.72	0.00
	Total Non-Univ./Instt.		14.19	1238.55	0.00	0.00	0.00	0.00	6614.80	0.00	0.00	245.17	128.22	0.00
	Total IUC		3901.22	835.26	0.00	0.00	0.00	0.00	2097.92	3603.63	0.00	0.00	0.00	0.00
	Total State Universities		38993.12	34467.81	0.00	673.69	0.00	0.00	17551.22	9950.04	0.00	7806.42	3067.93	0.00
	Total Online payments		77055 01	400545 51	00000	4470 71	000		1080.98	0.00	0.00	40005 70	4500.00	
	SUM		77055.21	182549.51	33629.43	1170.71	899.50	0.00	39639.35	17407.81	0.00	10635.76	4568.26	0.00

														(\ III Lakiis)
5	Sector 5		S	Sector 6	5	S	Sector 7	7	Sector 8	Sector 9		Total		Grand Total
31	35	36	31	35	36	31	35	36	(31+35+36)	(31+35+36)	31	35	36	(31+35+36)
0.40											368.79	555.52	0.00	924.31
											0.00	0.00	0.00	0.00
32.41											1754.89	665.99	0.00	2420.88
											0.00	0.00	0.00	0.00
9.44											1089.07	685.12	0.00	1774.19
											0.00	0.00	0.00	0.00
10.85			0.00	6.20	0.00						449.37	331.56	0.00	780.93
											0.00	0.00	0.00	0.00
7.75			5.33	12.01	0.00						420.39	192.48	0.00	612.87
											0.00	0.00	0.00	0.00
											180.38	168.57	0.00	348.95
											0.00	0.00	0.00	0.00
			1.28	5.04	0.00						68.60	161.25	0.00	229.85
											0.00	0.00	0.00	0.00
											258.81	203.93	0.00	462.74
											0.00	0.00	0.00	0.00
											316.63	442.45	0.00	759.08
											0.00	0.00	0.00	0.00
			1.28	5.04	0.00						188.59	179.35	0.00	367.94
											0.00	0.00	0.00	0.00
60.84	0.00	0.00	7.88	28.29	0.00	19.38	19.38	0.00	0.00	0.00	5499.72	3935.80	0.00	9435.52
0.00	0.00	0.00	0.00	0.00	0.00	0.00	0.00	0.00	0.00	0.00	0.00	0.00	0.00	0.00
60.84	0.00	0.00	7.88	28.29	0.00	19.38	19.38	0.00	0.00	0.00	5499.72	3935.80	0.00	9435.52
679.93	0.00	0.00	180.87	474.96	0.00	35.13	26.08	0.00	0.00	0.00	65920.37	47986.83	0.00	113907.20
0.00	0.00	0.00	0.00	0.00	0.00	0.00	0.00	0.00	0.00	0.00	0.00	0.00	0.00	0.00
679.93	0.00	0.00	180.87	474.96	0.00	35.13	26.08	0.00	0.00	0.00	65920.37	47986.83	0.00	113907.20
360.27	0.00	0.00	34.41	130.82	0.00	0.00	0.00	0.00	0.00	0.00	43997.14	146690.02	33629.43	224316.59
183.17	0.00	0.00	9.39	51.93	0.00	19.00	192.29	0.00	0.00	0.00	6131.40	5818.66	0.00	11950.06
5.13	0.00	0.00	0.78	32.24	0.00	0.00	0.00	0.00	0.00	0.00	6880.08	1399.00	0.00	8279.08
0.00	0.00	0.00	11357.10	15.11	0.00	10.00	0.00	0.00	0.00	0.00	17366.24	4454.00	0.00	21820.24
679.93	0.00	0.00	180.87	474.96	0.00	35.13	26.08	0.00	0.00	0.00	65920.37	47986.83	0.00	113907.20
											1080.98	0.00	0.00	1080.98
1228.50	0.00	0.00	11582.54	705.06	0.00	64.13	218.37	0.00	0.00	0.00	141376.21	206348.52	33629.43	381354.16

## **APPENDIX-XXI** (Contd.)

# Statement Showing the Grants Paid to Colleges During the Year 2012-13 (Major Head-wise) Under General Plan

SI.				Sector 1			Sector 2			Sector 3	
No.	University		31	35	36	31	35	36	31	35	36
	CENTRAL UNIVERSITIES										
1	Allahabad University, Allahabad	НО	19.70	159.59		2.33	0.00	0.00	67.92	17.39	
'	Alialianan Olliveisity, Alialianan	RO									
2	Assam University, Silchar	НО	0.14	0.00							
	Account Chiverency, Chemia	RO									
3	Banaras Hindu University, Varanasi	НО	2.84	81.12					9.74		
Ü	Danards Timua Oniversity, Varantasi	RO									
4	Delhi University, Delhi	НО	358.45	351.53	1330.00	6.07	0.00	0.00	204.89	35.50	
7	Denn Omversity, Denn	RO									
5	Guru Ghasidas University, Bilaspur	НО							6.00		
J	duru dilasidas diliversity, bilaspui	RO									
c	LIMD Carbonal University Crimeres	НО	0.66	185.08	0.00	2.29	1.16	0.00	18.36		
6	HNB Garhwal University, Srinagar	RO									
7	Maniana Hairaniaa Jambal	НО	82.65	46.20	0.00	2.33	0.00	0.00	6.86	9.30	
7	Manipur University, Imphal	RO									
•	A41 11 2 2 A1 1	НО	2.26	1.20	0.00						
8	Mizoram University, Aizwal	RO									
•	N. I. III. S. K.I.	НО	2.10	0.00	0.00						
9	Nagaland University, Kohima	RO									
		НО	8.55	3.38	0.00				7.75	11.63	
10	North Eastern Hill University, Shillong	RO									
		НО	22.35	3.10	0.00				48.19		
11	Pondicherry University, Pondicherry	RO									
		НО	6.49	6.30	0.00				12.40	18.60	
12	Rajiv Gandhi University, Itanagar	RO									
		НО									
13	Tripura University, Agartala	RO									
		НО	506.18	837.50	1330.00	13.01	1.16	0.00	382.11	92.41	0.00
	Total	RO	0.00	0.00	0.00	0.00	0.00	0.00	0.00	0.00	0.00
	Grand Total		506.18	837.50	1330.00	13.01	1.16	0.00	382.11	92.41	0.00

									(र in Lakns)
	Sector 4			Sector 5			Total		Grand Total
31	35	36	31	35	36	31	35	36	(31+35+36)
16.71	5.60					106.66	182.58	0.00	289.24
						0.00	0.00	0.00	0.00
13.58	4.70		0.47			14.18	4.70	0.00	18.88
						0.00	0.00	0.00	0.00
9.94	3.30		9.77			32.28	84.42	0.00	116.70
						0.00	0.00	0.00	0.00
357.79	83.80		1.62			928.82	470.83	1330.00	2729.65
						0.00	0.00	0.00	0.00
0.29						6.29	0.00	0.00	6.29
						0.00	0.00	0.00	0.00
39.86	10.05					61.18	196.29	0.00	257.48
						0.00	0.00	0.00	0.00
61.89	23.32		8.55			162.27	78.82	0.00	241.09
						0.00	0.00	0.00	0.00
3.72	4.00		3.38			9.36	5.20	0.00	14.56
						0.00	0.00	0.00	0.00
			7.25			9.35	0.00	0.00	9.35
						0.00	0.00	0.00	0.00
1.00	0.00					17.30	15.00	0.00	32.30
						0.00	0.00	0.00	0.00
41.40	20.15		12.06			123.99	23.25	0.00	147.24
						0.00	0.00	0.00	0.00
6.32	2.00					25.20	26.90	0.00	52.10
						0.00	0.00	0.00	0.00
4.67	3.75					4.67	3.75	0.00	8.42
						0.00	0.00	0.00	0.00
557.17	160.67	0.00	43.08	0.00	0.00	1501.55	1091.74	1330.00	3923.29
0.00	0.00	0.00	0.00	0.00	0.00	0.00	0.00	0.00	0.00
557.17	160.67	0.00	43.08	0.00	0.00	1501.55	1091.74	1330.00	3923.29

SI.				Sector 1			Sector 2			Sector 3	
No.	University		31	35	36	31	35	36	31	35	36
	DEEMED UNIVERSITIES										
1	Bharti Vidyapeeth, Pune	НО									
0		RO HO									
2	Deccan College Post Graduate and Research Institute, Pune	RO									
	7.1	НО	0.00	0.00	0.00	0.00	0.00	0.00	0.00	0.00	0.00
	Total	RO	0.00	0.00	0.00	0.00	0.00	0.00	0.00	0.00	0.00
	STATE UNIVERSITIES										
	ANDHRA PRADESH										
1	Acharya Nagarjuna University, Guntur	НО	8.98	69.20	0.00	6.12			7.26	24.80	
·	Activity a reagarjana conversity, cantai	RO									
2	Andhra University, Waltair	НО	21.57	16.20	0.00	2.33			69.06	55.80	
	,	RO									
3	Jawaharlal Nehru Tech. Hyderabad	НО							1.10		
		RO	2.22	10.05	2.22	7.00			10.01	44.05	
4	Kakatiya University, Warangal	HO	8.22	13.05	0.00	7.66			13.94	41.85	
		RO HO	30.42	16.20	0.00	8.95			129.10	55.80	
5	Osmania University, Hyderabad	RO	30.42	10.20	0.00	0.80			128.10	33.00	
		НО	16.30	41.80	0.00	3.67			53.87	125.13	
6	Shri Krishna Devaraya University, Anantapur	RO	10.00	11100	0.00	0.07			20.07	120110	
		НО	34.64	0.00	0.00				68.85	26.35	
7	Sri Venkateshwara University, Tirupati	RO									
0	D. NTD H.:	НО							2.18		
8	Dr. NTR University of Health Sc., Vijaywada	RO									
9	KRISHNA UNIV., MACHILIPATNAM	НО	1.35	15.53	0.00						
J	KIIIOIINA ONIV., MAOIILII ATMAM	RO									
10	J.N.T.U., KAKINADA	НО									
	,	RO									
	Total	НО	121.48	171.98	0.00	28.73	0.00	0.00	345.37	329.73	0.00
	017 - 1	RO	0.00	0.00	0.00	0.00	0.00	0.00	0.00	0.00	0.00
	Grand Total		121.48	171.98	0.00	28.73	0.00	0.00	345.37	329.73	0.00
	ASSAM	НО	165.86	20.45	0.00	11.10			63.18	67.15	
1	Dibrugarh University, Dibrugarh	RO	100.00	20.40	0.00	11.10			03.18	07.10	
		nu									

									(₹ III Lakiis)
	Sector 4			Sector 5			Total		Grand Total
31	35	36	31	35	36	31	35	36	(31+35+36)
40.47	28.40					40.47	28.40	0.00	68.87
						0.00	0.00	0.00	0.00
7.95						7.95	0.00	0.00	7.95
						0.00	0.00	0.00	0.00
48.42	28.40	0.00	0.00	0.00	0.00	48.42	28.40	0.00	76.82
0.00	0.00	0.00	0.00	0.00	0.00	0.00	0.00	0.00	0.00
43.44	19.01		17.28			83.09	113.01	0.00	196.09
						0.00	0.00	0.00	0.00
31.98	7.50		3.77			128.70	79.50	0.00	208.20
						0.00	0.00	0.00	0.00
						1.10	0.00	0.00	1.10
						0.00	0.00	0.00	0.00
44.21	15.80		6.70			80.74	70.70	0.00	151.44
						0.00	0.00	0.00	0.00
110.52	31.92		4.88			283.87	103.92	0.00	387.79
						0.00	0.00	0.00	0.00
4.47	0.40		4.88			83.20	167.34	0.00	250.54
						0.00	0.00	0.00	0.00
37.75	6.45		25.54			166.78	32.80	0.00	199.58
						0.00	0.00	0.00	0.00
						2.18	0.00	0.00	2.18
						0.00	0.00	0.00	0.00
						1.35	15.53	0.00	16.88
						0.00	0.00	0.00	0.00
4.27	3.50					4.27	3.50	0.00	7.77
						0.00	0.00	0.00	0.00
276.63	84.58	0.00	63.06	0.00	0.00	835.27	586.29	0.00	1421.56
0.00	0.00	0.00	0.00	0.00	0.00	0.00	0.00	0.00	0.00
276.63	84.58	0.00	63.06	0.00	0.00	835.27	586.29	0.00	1421.56
50.17	31.45		28.05			318.36	119.05	0.00	437.41
						0.00	0.00	0.00	0.00

SI.				Sector 1			Sector 2			Sector 3	
No.	University		31	35	36	31	35	36	31	35	36
2	Course de la la la la constante de la constant	НО	171.05	104.95	0.00	2.33			42.31	46.50	
2	Guwahati University, Guwahati	RO									
	Total	НО	336.91	125.40	0.00	13.43	0.00	0.00	105.48	113.65	0.00
	101.01	RO	0.00	0.00	0.00	0.00	0.00	0.00	0.00	0.00	0.00
	Grand Total		336.91	125.40	0.00	13.43	0.00	0.00	105.48	113.65	0.00
	BIHAR										
1	B.N.Mandal University, Madhepura	НО							1.17	0.00	
·	B.H.Hadiopara	RO									
2	Baba Saheb Bhim Rao Ambedkar,	НО	5.47						4.14	0.00	
	Bihar University, Muzaffurpur	RO									
3	Jai Prakash Vishwavidhyala, Chapra	НО									
	our randon riontrarianyala, onapra	RO									
4	K.S.Darbhanga Sanskrit University,	НО	0.14	0.00	0.00						
	Darbhanga	RO									
5	L.N.Mithila University, Darbhanga	НО	20.39	5.40	0.00				16.27	18.60	
ŭ	Z.H. Hitalia Chirolotty, Dalbhanga	RO									
6	Magadh University, Bodh Gaya	НО	8.82	0.00	0.00	4.38			21.93	1.80	
	magaan omvoitty, boan caya	RO									
7	Patna University, Patna	НО	1.80	2.70	0.00				8.01	9.30	
,	Tuthu omvoioty, Tuthu	RO									
8	T.M.Bhagalpur University, Bhagalpur	НО	6.89	0.00	0.00						
	T.W. Bhagaipar Olivoroity, Bhagaipar	RO									
9	Veer Kunwar Singh University, Arrah	НО	1.20	0.00	0.00	4.13					
Ü	voor Kunivur omgi omvoroity, mrun	RO									
	Total	НО	44.69	8.10	0.00	8.51	0.00	0.00	51.52	29.70	0.00
	Total	RO	0.00	0.00	0.00	0.00	0.00	0.00	0.00	0.00	0.00
	Grand Total		44.69	8.10	0.00	8.51	0.00	0.00	51.52	29.70	0.00
	CHHATTISGARH										
1	Pt. Ravi Shankar Shukla University, Raipur	НО	8.59	12.15	0.00	1.68			30.14	41.85	
	The state of the s	RO									
	Total	НО	8.59	12.15	0.00	1.68	0.00	0.00	30.14	41.85	0.00
		RO	0.00	0.00	0.00	0.00	0.00	0.00	0.00	0.00	0.00
	Grand Total		8.59	12.15	0.00	1.68	0.00	0.00	30.14	41.85	0.00
	GUJARAT										
1	Bhavnagar University Bhavnagar	НО									
	Diamagai Omitolotty Dilavilagai	RO									

	Sector 4			Sector 5			Total		(V III LUKIIS)
01		200	21		20	21		20	Grand Total (31+35+36)
31	35	36	31	35	36	31	35	36	
93.66	31.25		40.18			349.53	182.70	0.00	532.23
1//2 02	CO 70	0.00	CO 22	0.00	0.00	0.00	0.00	0.00	0.00
143.83	62.70 0.00	0.00	68.23	0.00	0.00	667.89	301.75	0.00	969.64
143.83		0.00	0.00 68.23	0.00	0.00	0.00 667.89	0.00 301.75	0.00	969.64
143.03	62.70	0.00	00.23	0.00	0.00	007.03	301./3	0.00	303.04
3.96	0.00		0.22			5.35	0.00	0.00	5.35
0.00	0.00		0.22			0.00	0.00	0.00	0.00
1.23	0.00		18.83			29.67	0.00	0.00	29.67
25	0.00		10.00			0.00	0.00	0.00	0.00
1.22	1.25					1.22	1.25	0.00	2.47
						0.00	0.00	0.00	0.00
			0.47			0.60	0.00	0.00	0.60
						0.00	0.00	0.00	0.00
23.27	8.20		49.91			109.83	32.20	0.00	142.03
						0.00	0.00	0.00	0.00
11.12	0.00		34.71			80.97	1.80	0.00	82.77
						0.00	0.00	0.00	0.00
5.87	0.91					15.69	12.91	0.00	28.60
						0.00	0.00	0.00	0.00
1.86			23.72			32.46	0.00	0.00	32.46
						0.00	0.00	0.00	0.00
2.57						7.90	0.00	0.00	7.90
						0.00	0.00	0.00	0.00
51.09	10.36	0.00	127.86	0.00	0.00	283.67	48.16	0.00	331.83
0.00	0.00	0.00	0.00	0.00	0.00	0.00	0.00	0.00	0.00
51.09	10.36	0.00	127.86	0.00	0.00	283.67	48.16	0.00	331.83
26.15	10.45					66.55	64.45	0.00	131.00
						0.00	0.00	0.00	0.00
26.15	10.45	0.00	0.00	0.00	0.00	66.55	64.45	0.00	131.00
0.00	0.00	0.00	0.00	0.00	0.00	0.00	0.00	0.00	0.00
26.15	10.45	0.00	0.00	0.00	0.00	66.55	64.45	0.00	131.00
1.02	0.00		0.13			1.15	0.00	0.00	1.15
						0.00	0.00	0.00	0.00

SI.				Sector 1			Sector 2			Sector 3	
No.	University		31	35	36	31	35	36	31	35	36
2	Cuianat University Abanadahad	НО	1.47	0.00	0.00				5.85	0.00	
2	Gujarat University Ahmedabad	RO									
3	North Gujarat University Patan	НО	24.95	134.61	0.00				83.16	18.60	
J	North dujarat oniversity i atan	RO									
4	Sardar Patel University Vallabh	НО	10.24	0.90	0.00				32.21	0.00	
7	outual Fater offiversity valiabil	RO									
5	Saurashtra University Rajkot	НО	11.33	18.23	0.00				25.92	62.78	
Ü	outraining officially hajkot	RO									
6	South Gujarat University Surat	НО							2.21	0.00	
Ü	outh dujurat offivoroity out at	RO									
7	Kachchh Univ.	НО									
,	Rudilomi omv.	RO									
	Total	НО	47.99	153.74	0.00	0.00	0.00	0.00	149.34	81.38	0.00
	Total	RO	0.00	0.00	0.00	0.00	0.00	0.00	0.00	0.00	0.00
	Grand Total		47.99	153.74	0.00	0.00	0.00	0.00	149.34	81.38	0.00
	GOA										
1	Goa University Goa	НО	1.80	2.70	0.00				9.07	37.98	
	dua omvorsity dua	RO									
	Total	НО	1.80	2.70	0.00	0.00	0.00	0.00	9.07	37.98	0.00
	Total	RO	0.00	0.00	0.00	0.00	0.00	0.00	0.00	0.00	0.00
	Grand Total		1.80	2.70	0.00	0.00	0.00	0.00	9.07	37.98	0.00
	HARYANA										
1	Ch. Charan Singh Haryana Agril. University,	НО									
	Hissar	RO									
2	Kurukshetra University, Kurukshetra	НО	16.85	1084.69	0.00		219.60		93.14	33.33	
	Raturollotta Ollivolotty, Raturollotta	RO									
3	Maharishi Dayanand University, Rohtak	НО	7.65	1077.33	0.00		63.60		126.06	44.85	
	manarion bayanana omvorony, nontak	RO									
4	Ch. Devi lal University Sirsa	НО	0.00	271.27	0.00		128.96		5.96	6.30	
	Sin Dan full dillitolotty dillion	RO									
	Total	НО	24.50	2433.29	0.00	0.00	412.16	0.00	225.16	84.48	0.00
		RO	0.00	0.00	0.00	0.00	0.00	0.00	0.00	0.00	0.00
	Grand Total		24.50	2433.29	0.00	0.00	412.16	0.00	225.16	84.48	0.00
	HIMACHAL PRADESH										
1	Himachal Pradesh University, Shimla	НО	8.30	224.92	0.00				11.86	0.00	
	Timiadiai Tradon Cinvoldity, Cinina	RO									

									(X III Lakiis)
	Sector 4			Sector 5			Total		Grand Total
31	35	36	31	35	36	31	35	36	(31+35+36)
10.88	6.70		5.08			23.27	6.70	0.00	29.97
						0.00	0.00	0.00	0.00
9.86	1.70					117.97	154.91	0.00	272.88
						0.00	0.00	0.00	0.00
18.06	6.35		0.20			60.71	7.25	0.00	67.96
						0.00	0.00	0.00	0.00
17.29	9.40		18.83			73.36	90.40	0.00	163.76
						0.00	0.00	0.00	0.00
7.93	6.20					10.14	6.20	0.00	16.34
						0.00	0.00	0.00	0.00
2.51	1.50					2.51	1.50	0.00	4.01
						0.00	0.00	0.00	0.00
67.54	31.85	0.00	24.24	0.00	0.00	289.11	266.96	0.00	556.08
0.00	0.00	0.00	0.00	0.00	0.00	0.00	0.00	0.00	0.00
67.54	31.85	0.00	24.24	0.00	0.00	289.11	266.96	0.00	556.08
15.96	2.95					26.83	43.63	0.00	70.46
						0.00	0.00	0.00	0.00
15.96	2.95	0.00	0.00	0.00	0.00	26.83	43.63	0.00	70.46
0.00	0.00	0.00	0.00	0.00	0.00	0.00	0.00	0.00	0.00
15.96	2.95	0.00	0.00	0.00	0.00	26.83	43.63	0.00	70.46
			1.71			1.71	0.00	0.00	1.71
						0.00	0.00	0.00	0.00
42.68	9.95		38.41			191.08	1347.57	0.00	1538.65
						0.00	0.00	0.00	0.00
9.28	2.80		0.62			143.60	1188.58	0.00	1332.18
						0.00	0.00	0.00	0.00
3.87	6.15					9.83	412.68	0.00	422.51
						0.00	0.00	0.00	0.00
55.82	18.90	0.00	40.73	0.00	0.00	346.21	2948.82	0.00	3295.03
0.00	0.00	0.00	0.00	0.00	0.00	0.00	0.00	0.00	0.00
55.82	18.90	0.00	40.73	0.00	0.00	346.21	2948.82	0.00	3295.03
1.25	0.90		28.60			50.02	225.82	0.00	275.84
						0.00	0.00	0.00	0.00

SI.				Sector 1			Sector 2			Sector 3	
No.	University		31	35	36	31	35	36	31	35	36
		НО	8.30	224.92	0.00	0.00	0.00	0.00	11.86	0.00	0.00
	Total	RO	0.00	0.00	0.00	0.00	0.00	0.00	0.00	0.00	0.00
	Grand Total		8.30	224.92	0.00	0.00	0.00	0.00	11.86	0.00	0.00
	JAMMU & KASHMIR										
1	Jammu University, Jammu	НО	2.60	420.13	0.00	5.79	1.94	0.00	6.88	0.00	
'	Janimu University, Janimu	RO									
2	Kashmir University Srinagar	НО	2.85	361.94	0.00	9.81	20.54	0.00	19.08	0.00	
۷	Rushilii Oliivoisity Oliilagai	RO									
	Total	НО	5.45	782.07	0.00	15.60	22.48	0.00	25.96	0.00	0.00
	Total	RO	0.00	0.00	0.00	0.00	0.00	0.00	0.00	0.00	0.00
	Grand Total		5.45	782.07	0.00	15.60	22.48	0.00	25.96	0.00	0.00
	JHARKHAND										
1	Ranchi University Ranchi	НО	13.58	10.45	0.00	4.38	0.00	0.00	30.31	32.55	
	,	RO									
2	Vinoba Bhave University, Hazaribagh	НО	1.04	0.00	0.00						
	,, ,	RO									
	Total	НО	14.62	10.45	0.00	4.38	0.00	0.00	30.31	32.55	0.00
		RO	0.00	0.00	0.00	0.00	0.00	0.00	0.00	0.00	0.00
	Grand Total		14.62	10.45	0.00	4.38	0.00	0.00	30.31	32.55	0.00
	KARNATKA										
1	Bangalore University Bangalore	НО	25.69	74.43	0.00	1.68	0.00	0.00	86.20	118.58	
		RO									
2	Gulbarga University Gulbarga	НО	3.32	2.70	0.00				7.92	9.30	
		RO									
3	Kannada University, Hampi	НО							68.20	32.55	
		RO	00.00	00.45	2.00				2.00	2.22	
4	Karnatak University Dharwad	НО	20.69	69.45	0.00				0.80	0.00	
		RO	0.00	F 40	0.00				10.40	10.00	
5	Karnataka state women's University,Bijapur	HO	3.60	5.40	0.00				12.40	18.60	
		RO HO	7.40	0.10	0.00				20.00	07.00	
6	Kuvempu University, Shimoga		7.43	8.10	0.00				20.89	27.90	
			10.00	4.00	0.00				24.20	0.00	
7	Mangalore University, Mangalore	HO PO	12.89	4.30	0.00				24.30	0.00	
		RO un	44.74	14 55	0.00				96.14	24.12	
8	Mysore University, Mysore	HO RO	44./4	14.55	0.00				90.14	24.12	
		RO									

	Sector 4			Sector 5			Total		(CIII Lakiis)
31	35	36	31	35	36	31	35	36	Grand Total (31+35+36)
1.25	0.90	0.00	28.60	0.00	0.00	50.02	225.82	0.00	275.84
0.00	0.00	0.00	0.00	0.00	0.00	0.00	0.00	0.00	0.00
1.25	0.90	0.00	28.60	0.00	0.00	50.02	225.82	0.00	275.84
13.11	5.90		3.18			31.56	427.97	0.00	459.53
						0.00	0.00	0.00	0.00
14.50	4.80					46.23	387.28	0.00	433.51
						0.00	0.00	0.00	0.00
27.61	10.70	0.00	3.18	0.00	0.00	77.79	815.25	0.00	893.04
0.00	0.00	0.00	0.00	0.00	0.00	0.00	0.00	0.00	0.00
27.61	10.70	0.00	3.18	0.00	0.00	77.79	815.25	0.00	893.04
25.24	10.55		16.74			90.26	53.55	0.00	143.81
						0.00	0.00	0.00	0.00
2.86	3.10		3.99			7.88	3.10	0.00	10.98
						0.00	0.00	0.00	0.00
28.10	13.65	0.00	20.73	0.00	0.00	98.14	56.65	0.00	154.79
0.00	0.00	0.00	0.00	0.00	0.00	0.00	0.00	0.00	0.00
28.10	13.65	0.00	20.73	0.00	0.00	98.14	56.65	0.00	154.79
66.98	18.16		4.95			185.49	211.16	0.00	396.65
						0.00	0.00	0.00	0.00
22.13	5.60		5.23			38.61	17.60	0.00	56.21
						0.00	0.00	0.00	0.00
						68.20	32.55	0.00	100.75
						0.00	0.00	0.00	0.00
72.96	15.85		2.04			96.49	85.30	0.00	181.79
						0.00	0.00	0.00	0.00
						16.00	24.00	0.00	40.00
						0.00	0.00	0.00	0.00
43.32	23.05		6.98			78.61	59.05	0.00	137.66
						0.00	0.00	0.00	0.00
26.58	8.60		11.86			75.63	12.90	0.00	88.53
						0.00	0.00	0.00	0.00
64.19	30.15		16.63			221.70	68.82	0.00	290.52
						0.00	0.00	0.00	0.00

SI.				Sector 1			Sector 2			Sector 3	
No.	University		31	35	36	31	35	36	31	35	36
0	Visvesvaraya Univ.	НО							6.82	0.00	
9	visvesvaraya univ.	RO									
10	Rajiv Gandhi Univ. of Health Sc., Bangalore	НО							1.88	0.00	
10	najiv daliulii diliv. di nealtii Sc., Daliyalde	RO									
	Total	НО	118.35	178.93	0.00	1.68	0.00	0.00	325.56	231.04	0.00
	Total	RO	0.00	0.00	0.00	0.00	0.00	0.00	0.00	0.00	0.00
	Grand Total		118.35	178.93	0.00	1.68	0.00	0.00	325.56	231.04	0.00
	KERALA										
1	Calicut University Kozhikode	НО	6.96	22.16	0.00	1.26	0.00	0.00	78.48	81.74	
	,	RO									
2	Kannur University	НО							2.28	0.00	
	,	RO									
3	Kerala University Thiruvanathapuram	НО	6.70	11.48	0.00				19.60	33.33	
	· ·	RO									
4	Mahatma Gandhi University Thrissur	НО	31.48	33.75	0.00	8.20	0.00	0.00	89.11	141.05	
		RO									
	Total	НО	45.13	67.39	0.00	9.46	0.00	0.00	189.47	256.11	0.00
		RO	0.00	0.00	0.00	0.00	0.00	0.00	0.00	0.00	0.00
	Grand Total		45.13	67.39	0.00	9.46	0.00	0.00	189.47	256.11	0.00
	MADHYA PRADESH										
1	Awadesh Pratap Singh Rewa	H0	5.39	8.10	0.00				18.55	27.89	
		RO									
2	Barkatullah Vishwa-Vidyalaya Bhopal	HO	10.94	16.20	0.00				54.38	55.80	
		RO							4.00	0.05	
3	Devi Ahilya UniversitySagar	HO							4.99	2.25	
		RO HO	1.20	0.00	0.00				11.49	0.00	
4	Jiwaji UniversityGwalior	RO	1.20	0.00	0.00				11.49	0.00	
		HO	5.40	8.10	0.00				57.22	27.90	
5	Rani Durgavati Vish. Jabalpur	RO	0.40	0.10	0.00				37.22	27.80	
		НО	1.20	0.00	0.00	4.13	0.00	0.00	8.20	0.00	
6	Vikram University, Ujjain	RO	1.20	0.00	0.00	T. 13	0.00	0.00	0.20	0.00	
									3.80	0.00	
7	Rajiv Gandhi Proudyogiki Vishvidyalaya	HO RO							0.00	0.00	
		но	24.12	32.40	0.00	4.13	0.00	0.00	158.63	113.84	0.00
	Total	RO	0.00	0.00	0.00	0.00	0.00	0.00	0.00	0.00	0.00
	Grand Total		24.12	32.40	0.00	4.13	0.00	0.00	158.63	113.84	0.00
					2.23		2.23	2.23			2.00

	Sector 4			Sector 5			Total		(V III Lukiis)
31	35	36	31	35	36	31	35	36	Grand Total (31+35+36)
29.81	22.10					36.63	22.10	0.00	58.73
						0.00	0.00	0.00	0.00
7.87	5.75					9.75	5.75	0.00	15.50
						0.00	0.00	0.00	0.00
333.84	129.26	0.00	47.69	0.00	0.00	827.12	539.23	0.00	1366.35
0.00	0.00	0.00	0.00	0.00	0.00	0.00	0.00	0.00	0.00
333.84	129.26	0.00	47.69	0.00	0.00	827.12	539.23	0.00	1366.35
98.57	33.50		1.11			186.38	137.40	0.00	323.78
						0.00	0.00	0.00	0.00
25.33	0.65					27.61	0.65	0.00	28.26
						0.00	0.00	0.00	0.00
164.06	35.65		15.54			205.89	80.45	0.00	286.34
						0.00	0.00	0.00	0.00
181.42	61.64		37.05			347.25	236.44	0.00	583.69
						0.00	0.00	0.00	0.00
469.37	131.44	0.00	53.70	0.00	0.00	767.13	454.94	0.00	1222.07
0.00	0.00	0.00	0.00	0.00	0.00	0.00	0.00	0.00	0.00
469.37	131.44	0.00	53.70	0.00	0.00	767.13	454.94	0.00	1222.07
3.57	1.30					27.51	37.29	0.00	64.80
						0.00	0.00	0.00	0.00
36.04	4.40		0.47			101.81	76.40	0.00	178.21
						0.00	0.00	0.00	0.00
8.76	2.55					13.75	4.80	0.00	18.55
						0.00	0.00	0.00	0.00
14.15	7.20					26.84	7.20	0.00	34.04
						0.00	0.00	0.00	0.00
8.47	3.05					71.09	39.05	0.00	110.14
						0.00	0.00	0.00	0.00
7.05	1.45					20.57	1.45	0.00	22.02
						0.00	0.00	0.00	0.00
						3.80	0.00	0.00	3.80
						0.00	0.00	0.00	0.00
78.03	19.95	0.00	0.47	0.00	0.00	265.38	166.19	0.00	431.56
0.00	0.00	0.00	0.00	0.00	0.00	0.00	0.00	0.00	0.00
78.03	19.95	0.00	0.47	0.00	0.00	265.38	166.19	0.00	431.56

SI.				Sector 1			Sector 2			Sector 3	
No.	University		31	35	36	31	35	36	31	35	36
	MAHARASHTRA										
	000 4 (111) 1/4 4 (1	НО	38.46	70.70	0.00	2.33	0.00	0.00	57.87	110.05	
1	SGB Amravati UniversityAmravati	RO									
2	Dr.BR Ambedkar Marath. University,	НО	39.28	160.10	0.00				102.89	65.10	
	Aurangabad	RO									
2	Mumbai University Mumbai	НО	54.96	44.25	0.00				119.35	103.85	
3	Mumbai University Mumbai	RO									
4	New Mahamahan Habamaha Lalaran	НО	16.50	97.40	0.00	2.00	0.00	0.00	29.60	27.90	
4	North Maharashtra University Jalgaon	RO									
_	D Hairmite D	НО	35.98	58.96	0.00	4.27	0.00	0.00	78.57	32.28	
5	Pune University, Pune	RO									
0	DTM N Heimerick N	НО	51.25	193.24	0.00	13.60			55.82	128.13	
6	RTM Nagpur University, Nagpur	RO									
7	ONDIW / H: ': M I:	НО	1.07	0.00	0.00				1.06	0.00	
7	S.N.D.T Women's University Mumbai	RO									
0	01: "11: ': 1/ 11	НО	26.97	29.04	0.00	4.13			68.55	102.69	
8	Shivaji University, Kolhapur	RO									
0	Course: DTM Hairmanite. Named at	НО	21.59	70.18	0.00	2.32			68.57	67.43	
9	Swami RTM University, Nanded	RO									
	Total	НО	286.05	723.85	0.00	28.63	0.00	0.00	582.29	637.41	0.00
	lotai	RO	0.00	0.00	0.00	0.00	0.00	0.00	0.00	0.00	0.00
	Grand Total		286.05	723.85	0.00	28.63	0.00	0.00	582.29	637.41	0.00
	ORISSA										
1	Berhampur University, Berhampur	НО									
'	Demanipur Oniversity, Demanipur	RO									
2	Fakir Mohan University, Balasore	НО									
2	Takii Wollali Olliveisity, Dalasute	RO									
3	North Orissa University Baripada	НО	0.27	0.00	0.00				0.71	0.00	
J	INDICITION OF CHILDREN OF CHILDREN	RO									
4	Combolnus University Combolnus	НО	14.40	8.10	0.00				50.87	27.90	
4	Sambalpur University, Sambalpur										
E	НО		15.08	76.20	0.00				52.65	55.80	
5	Utkal University, Bhubanswar	RO									
	Total	НО	29.75	84.30	0.00	0.00	0.00	0.00	104.23	83.70	0.00
	lutai	RO	0.00	0.00	0.00	0.00	0.00	0.00	0.00	0.00	0.00
	Grand Total		29.75	84.30	0.00	0.00	0.00	0.00	104.23	83.70	0.00

0 17.1											
Grand Total		Total			Sector 5			Sector 4			
(31+35+36)	36	35	31	36	35	31	36	35	31		
493.41	0.00	218.36	275.05			62.90		37.61	113.50		
0.00	0.00	0.00	0.00								
612.33	0.00	282.80	329.53			23.41		57.60	163.95		
0.00	0.00	0.00	0.00								
602.20	0.00	238.60	363.60			44.41		90.50	144.88		
0.00	0.00	0.00	0.00								
287.60	0.00	147.25	140.35			31.87		21.95	60.38		
0.00	0.00	0.00	0.00								
575.36	0.00	223.81	351.55			10.21		132.58	222.51		
0.00	0.00	0.00	0.00								
686.56	0.00	393.76	292.80			57.89		72.40	114.24		
0.00	0.00	0.00	0.00								
13.68	0.00	3.60	10.08			3.67		3.60	4.28		
0.00	0.00	0.00	0.00								
476.77	0.00	214.38	262.40			6.98		82.65	155.78		
0.00	0.00	0.00	0.00								
425.10	0.00	198.45	226.65			7.09		60.85	127.08		
0.00	0.00	0.00	0.00								
4173.00	0.00	1921.00	2252.00	0.00	0.00	248.42	0.00	559.74	1106.61		
0.00	0.00	0.00	0.00	0.00	0.00	0.00	0.00	0.00	0.00		
4173.00	0.00	1921.00	2252.00	0.00	0.00	248.42	0.00	559.74	1106.61		
5.94	0.00	2.60	3.34					2.60	3.34		
0.00	0.00	0.00	0.00								
12.15	0.00	2.10	10.05			0.20		2.10	9.85		
0.00	0.00	0.00	0.00								
2.31	0.00	0.00	2.31			0.93		0.00	0.40		
0.00	0.00	0.00	0.00								
136.70	0.00	46.30	90.40					10.30	25.13		
0.00	0.00	0.00	0.00								
251.91	0.00	135.08	116.83			22.35		3.08	26.76		
0.00	0.00	0.00	0.00								
409.00	0.00	186.08	222.92	0.00	0.00	23.48	0.00	18.08	65.47		
0.00	0.00	0.00	0.00	0.00	0.00	0.00	0.00	0.00	0.00		
409.00	0.00	186.08	222.92	0.00	0.00	23.48	0.00	18.08	65.47		

SI.				Sector 1			Sector 2			Sector 3	
No.	University		31	35	36	31	35	36	31	35	36
	PUNJAB										
1	Curu Manak Day Haiyayaity, Amyitaay	НО	45.79	1558.97	0.00	4.64	125.33	0.00	203.35	173.60	
1	Guru Nanak Dev University, Amritsar	RO									
2	Punjab University Chandigah	НО	43.11	1702.51	0.00	11.75	142.21	0.00	224.38	34.88	
2	runjab oniversity onanungan	RO									
3	Punjabi University Patiala	НО	6.90	583.92	0.00	0.00	101.68	0.00	151.28	18.60	
J	runjabi oniversity ratiala	RO									
4	Baba Farid Univ of Health Sc. Faridkot	НО							3.16	0.00	
4	DADA FAITU OTIIV OT FREATTII St. FAITUKUT	RO									
5	Punjab Technical University, Jalandhar	НО							0.99	0.00	
Ü	i unjan i common omversity, Jandiundi	RO									
	Total	НО	95.80	3845.40	0.00	16.39	369.22	0.00	583.16	227.08	0.00
	10101	RO	0.00	0.00	0.00	0.00	0.00	0.00	0.00	0.00	0.00
	Grand Total		95.80	3845.40	0.00	16.39	369.22	0.00	583.16	227.08	0.00
	RAJASTHAN										
1	Jai Narain Vyas University Jodhpur	НО	1.13	43.69	0.00				3.88	5.81	
		RO									
2	Maharshi Dayanand Saraswati Uni. Ajmer	НО	0.68	0.00	0.00				15.49	0.00	
	manarom Bayanana Garaswati Gili. Ajinoi	RO									
3	Mohan Lal Sukhadia University Udaipur	НО									
Ü	monan car outridate on voicity outliper	RO									
4	Rajasthan University Jaipur	НО	23.11	58.65	0.00	2.33			116.71	10.85	
	Trajustrian Sinvision y Surpui	RO									
5	Kota Univ., Kota	НО							55.19	0.00	
J	Nota Jiliv., Nota	RO									
6	Maharaja Ganga Singh University, Bikaner	НО							50.90	0.00	
J		RO									
	Total	НО	24.91	102.34	0.00	2.33	0.00	0.00	242.17	16.66	0.00
		RO	0.00	0.00	0.00	0.00	0.00	0.00	0.00	0.00	0.00
	Grand Total		24.91	102.34	0.00	2.33	0.00	0.00	242.17	16.66	0.00
	TAMIL NADU										
1	Alagappa University, Karaikudi	НО	10.91	4.75	0.00				2.64	0.00	
	V 11	RO									
2	Anna University, Chennai	НО							1.32	0.00	
	''	RO									

(\tan\tan										
Grand Total		Total			Sector 5			Sector 4		
(31+35+36)	36	35	31	36	35	31	36	35	31	
2237.11	0.00	1870.20	366.91			55.82		12.30	57.31	
0.00	0.00	0.00	0.00							
2287.52	0.00	1893.45	394.08			75.50		13.85	39.33	
0.00	0.00	0.00	0.00							
895.62	0.00	717.90	177.72					13.70	19.54	
0.00	0.00	0.00	0.00							
3.16	0.00	0.00	3.16							
0.00	0.00	0.00	0.00							
0.99	0.00	0.00	0.99							
0.00	0.00	0.00	0.00							
5424.40	0.00	4481.54	942.86	0.00	0.00	131.32	0.00	39.85	116.18	
0.00	0.00	0.00	0.00	0.00	0.00	0.00	0.00	0.00	0.00	
5424.40	0.00	4481.54	942.86	0.00	0.00	131.32	0.00	39.85	116.18	
55.87	0.00	49.50	6.37					0.00	1.37	
0.00	0.00	0.00	0.00							
36.83	0.00	0.60	36.23					0.60	20.07	
0.00	0.00	0.00	0.00							
23.73	0.00	0.90	22.83					0.90	22.83	
0.00	0.00	0.00	0.00							
301.98	0.00	79.85	222.13					10.35	79.98	
0.00	0.00	0.00	0.00							
82.74	0.00	1.85	80.89					1.85	25.71	
0.00	0.00	0.00	0.00							
50.90	0.00	0.00	50.90							
0.00	0.00	0.00	0.00							
552.06	0.00	132.70	419.36	0.00	0.00	0.00	0.00	13.70	149.95	
0.00	0.00	0.00	0.00	0.00	0.00	0.00	0.00	0.00	0.00	
552.06	0.00	132.70	419.36	0.00	0.00	0.00	0.00	13.70	149.95	
58.27	0.00	22.85	35.42			0.47		18.10	21.41	
0.00	0.00	0.00	0.00							
101.52	0.00	63.65	37.87					63.65	36.55	
0.00	0.00	0.00	0.00							

SI.				Sector 1			Sector 2		Sector 3		
No.	University		31	35	36	31	35	36	31	35	36
3	Pharthias University Coimheters	НО	26.59	116.58	0.00	6.44			23.94	70.43	
J	Bharthiar University Coimbatore	RO									
4	Bharthidesan University Tiruchirapalli	НО	71.31	84.68	0.00	8.75			44.18	70.53	
4	Dilartinuesan Oniversity Fridelinapani	RO									
5	Madras University Chennai	НО	21.63	12.25	0.00	4.43			78.54	15.95	
3	Madras Oniversity Onemia	RO									
6	Madurai Kamraj University Madurai	НО	41.85	48.90	0.00	17.39			103.40	77.50	
O	Madural Kallinaj Olivolsity Madural	RO									
7	Manonmaniam Sundaranar University,	НО	37.41	28.90	0.00	6.02			44.41	88.35	
	Tirunelveli	RO									
8	Mother Teresa Women's University,	НО									
	Kodaikanal	RO									
9	Periyar University Salem	НО	0.00	10.00	0.00				7.98	0.00	
Ü	Torry ar Ornivorsity Galorii	RO									
10	Thiruvalluvar Univ.	НО							2.16	0.00	
10	Timuvanuvai Oniv.	RO									
11	Thiruvalluvar University, Vellore	НО	1.86	2.00	0.00						
	Timuvanuvai Omvoisity, vonoic	RO									
12	Tamilnadu Dr. M.G.R. Medical University,	НО							19.33	0.00	
	Chennai	RO									
	Total	НО	211.56	308.05	0.00	43.02	0.00	0.00	327.90	322.75	0.00
	Total	RO	0.00	0.00	0.00	0.00	0.00	0.00	0.00	0.00	0.00
	Grand Total		211.56	308.05	0.00	43.02	0.00	0.00	327.90	322.75	0.00
	UTTAR PRADESH										
1	Bundelkhand University Jhansi	НО	0.36	212.99	0.00	0.00	51.54	0.00	4.79	0.00	
	,	RO									
2	Ch. Charan Singh, Meerut	НО	30.93	1002.20	0.00	4.61	1.94	0.00	194.05	0.00	
	<b>3</b>	RO									
3	Ch. Shahuji Maharaj University Kanpur	НО	7.70	355.25	0.00	0.00	17.05	0.00	48.40	9.30	
	,,,,	RO									
4	D.D.U Gorakhpur University, Gorakhpur	НО	38.12	647.80	0.00	0.00	91.91	0.00	89.34	1.80	
	D.D.O GORAKNPUR UNIVERSITY, GORAKNPUR										
5	Dr. Bhim Rao Ambedkar University, Agra	НО	35.18	973.49	0.00	2.33	55.80	0.00	61.39	6.33	
	,,	RO									
6	Dr. RML Avadh University, Faizabad	НО	9.07	336.84	0.00	0.00	49.99	0.00	36.26	0.00	
		RO									

	Sector 4	r 4 Sector 5 Total							(CIII Lakiis)
31	35	36	31	35	36	31	35	36	Grand Total (31+35+36)
280.04	139.85		32.74			369.75	326.85	0.00	696.60
						0.00	0.00	0.00	0.00
297.27	125.94		21.90			443.41	281.14	0.00	724.55
						0.00	0.00	0.00	0.00
208.56	92.95		7.08			320.23	121.15	0.00	441.38
						0.00	0.00	0.00	0.00
186.04	70.30		15.27			363.96	196.70	0.00	560.66
						0.00	0.00	0.00	0.00
124.43	53.86		49.76			262.02	171.11	0.00	433.13
						0.00	0.00	0.00	0.00
14.59	10.88					14.59	10.88	0.00	25.47
						0.00	0.00	0.00	0.00
24.00	8.10					31.98	18.10	0.00	50.08
						0.00	0.00	0.00	0.00
10.24	2.87					12.40	2.87	0.00	15.27
						0.00	0.00	0.00	0.00
						1.86	2.00	0.00	3.86
						0.00	0.00	0.00	0.00
						19.33	0.00	0.00	19.33
						0.00	0.00	0.00	0.00
1203.14	586.50	0.00	127.21	0.00	0.00	1912.83	1217.30	0.00	3130.12
0.00	0.00	0.00	0.00	0.00	0.00	0.00	0.00	0.00	0.00
1203.14	586.50	0.00	127.21	0.00	0.00	1912.83	1217.30	0.00	3130.12
5.09	1.00		1.24			11.48	265.52	0.00	277.00
						0.00	0.00	0.00	0.00
39.38	6.35					268.96	1010.49	0.00	1279.46
						0.00	0.00	0.00	0.00
91.87	21.10		20.33			168.30	402.70	0.00	571.00
						0.00	0.00	0.00	0.00
42.48	57.55		78.41			248.34	799.06	0.00	1047.40
						0.00	0.00	0.00	0.00
91.86	10.20		52.47			243.23	1045.81	0.00	1289.04
						0.00	0.00	0.00	0.00
32.32	5.00		18.87			96.53	391.82	0.00	488.35
						0.00	0.00	0.00	0.00

SI.				Sector 1			Sector 2		Sector 3		
No.	University		31	35	36	31	35	36	31	35	36
7	Lucknow University Lucknow	НО	4.44	173.64	0.00				52.07	3.90	
,	Lucknow oniversity Lucknow	RO									
8	MG Kashi Vidyapith, Varanasi	НО	7.20	109.25	0.00				4.10	1.80	
U	ino Rusin viuyapitii, varanasi	RO									
9	MJP Rohilkhand University, Bareilly	НО	6.71	485.93	0.00	0.00	11.78	0.00	34.76	26.35	
ŭ	mor nomination of the state of	RO									
10	S Sanskrit Vishvvidyalaya, Varanasi	НО	11.75	607.71	0.00	0.00	108.35	0.00	30.61	0.00	
10	o outlockit violivvia julia ju, vurunuoi	RO									
11	V.B.S. Purvanchal University, Jaunpur	НО	6.95	736.19	0.00	0.00	45.18	0.00	44.24	0.00	
	S	RO									
	Total	НО	158.42	5641.28	0.00	6.93	433.53	0.00	600.03	49.48	0.00
	10441	RO	0.00	0.00	0.00	0.00	0.00	0.00	0.00	0.00	0.00
	Grand Total		158.42	5641.28	0.00	6.93	433.53	0.00	600.03	49.48	0.00
	UTTARANCHAL (UTTRAKHAND)										
1	Kumaun University, Nainital	НО	0.00	161.10	0.00				4.52	0.00	
,		RO									
	Total	НО	0.00	161.10	0.00	0.00	0.00	0.00	4.52	0.00	0.00
	1000	RO	0.00	0.00	0.00	0.00	0.00	0.00	0.00	0.00	0.00
	Grand Total		0.00	161.10	0.00	0.00	0.00	0.00	4.52	0.00	0.00
	WEST BENGAL										
1	Burdwan University, Burdwan	НО	7.04	5.40	0.00				18.72	18.60	
	burdivan omvolotty, burdivan	RO									
2	Calcutta University, Kolkata	НО	28.55	34.85	0.00	13.81	0.00	0.00	67.72	51.15	
	Salsaria Silivololi, Rollata	RO									
3	Kalyani University, Kalyani	НО									
J	Karjani Omroioky, Karjani	RO									
4	North Bengal University, Darjeeling	НО	8.88	2.85	0.00	10.92	0.00	0.00	2.16	0.00	
7	Track Dongar Omvoroity, Darjooming	RO									
5	Vidya Sagar University, Midnapore	НО	19.01	17.58	0.00				46.93	48.83	
J	Tiana dagai dilivololty, ivilaliapole	RO									
	Total	НО	63.48	60.68	0.00	24.74	0.00	0.00	135.53	118.58	0.00
	Total	RO	0.00	0.00	0.00	0.00	0.00	0.00	0.00	0.00	0.00
	Grand Total		63.48	60.68	0.00	24.74	0.00	0.00	135.53	118.58	0.00

	Sector 4			Sector 5			Total		(\takiis)
01		00	01		00	01		00	Grand Total (31+35+36)
31	35	36	31	35	36	31	35	36	
29.64	2.50					86.15	180.04	0.00	266.19
						0.00	0.00	0.00	0.00
26.07	13.65		21.71			59.08	124.70	0.00	183.78
						0.00	0.00	0.00	0.00
77.51	17.60		0.95			119.93	541.66	0.00	661.59
						0.00	0.00	0.00	0.00
4.51	0.00		46.66			93.52	716.06	0.00	809.58
						0.00	0.00	0.00	0.00
48.41	14.25		15.50			115.10	795.62	0.00	910.72
						0.00	0.00	0.00	0.00
489.12	149.20	0.00	256.13	0.00	0.00	1510.63	6273.48	0.00	7784.11
0.00	0.00	0.00	0.00	0.00	0.00	0.00	0.00	0.00	0.00
489.12	149.20	0.00	256.13	0.00	0.00	1510.63	6273.48	0.00	7784.11
14.84	1.80					19.37	162.90	0.00	182.27
						0.00	0.00	0.00	0.00
14.84	1.80	0.00	0.00	0.00	0.00	19.37	162.90	0.00	182.27
0.00	0.00	0.00	0.00	0.00	0.00	0.00	0.00	0.00	0.00
14.84	1.80	0.00	0.00	0.00	0.00	19.37	162.90	0.00	182.27
33.27	15.55		11.86			70.89	39.55	0.00	110.44
						0.00	0.00	0.00	0.00
131.27	51.78		55.10			296.45	137.78	0.00	434.23
						0.00	0.00	0.00	0.00
3.84	0.60		0.15			3.99	0.60	0.00	4.59
						0.00	0.00	0.00	0.00
19.96	7.10					41.92	9.95	0.00	51.87
						0.00	0.00	0.00	0.00
39.83	25.45					105.77	91.85	0.00	197.61
						0.00	0.00	0.00	0.00
228.16	100.48	0.00	67.11	0.00	0.00	519.02	279.73	0.00	798.74
0.00	0.00	0.00	0.00	0.00	0.00	0.00	0.00	0.00	0.00
228.16	100.48	0.00	67.11	0.00	0.00	519.02	279.73	0.00	798.74

SI.	SI.			Sector 1			Sector 2		Sector 3		
No.	University	University				31	35	36	31	35	36
	Grand Total	НО	1671.91	15130.50	0.00	209.64	1237.38	0.00	4237.70	2807.96	0.00
	dianu iotai	RO	0.00	0.00	0.00	0.00	0.00	0.00	0.00	0.00	0.00
	Total		1671.91	15130.50	0.00	209.64	1237.38	0.00	4237.70	2807.96	0.00
	Total Central Univ		506.18	837.50	1330.00	13.01	1.16	0.00	382.11	92.41	0.00
	Total Deemed Univ		0.00	0.00	0.00	0.00	0.00	0.00	0.00	0.00	0.00
	Total Non-Univ./Instt.		2.74	0.00	0.00	0.00	0.00	0.00	11.45	0.00	0.00
	Total IUC		0.00	0.00	0.00	0.00	0.00	0.00	0.00	0.00	0.00
	Total State Universities		1671.91	15130.50	0.00	209.64	1237.38	0.00	4237.70	2807.96	0.00
	SUM		2180.83	15968.00	1330.00	222.65	1238.55	0.00	4631.26	2900.37	0.00

	Sector 4			Sector 5			Total		Grand Total
31	35	36	31	35	36	31	35	36	(31+35+36)
4948.71	1997.02	0.00	1332.13	0.00	0.00	12400.08	21172.87	0.00	33572.95
0.00	0.00	0.00	0.00	0.00	0.00	0.00	0.00	0.00	0.00
4948.71	1997.02	0.00	1332.13	0.00	0.00	12400.08	21172.87	0.00	33572.95
557.17	160.67	0.00	43.08	0.00	0.00	1501.55	1091.74	1330.00	3923.29
48.42	28.40	0.00	0.00	0.00	0.00	48.42	28.40	0.00	76.82
43.29	0.00	0.00	0.00	0.00	0.00	57.48	0.00	0.00	57.48
0.00	0.00	0.00	0.00	0.00	0.00	0.00	0.00	0.00	0.00
4948.71	1997.02	0.00	1332.13	0.00	0.00	12400.08	21172.87	0.00	33572.95
5597.59	2186.09	0.00	1375.21	0.00	0.00	14007.53	22293.01	1330.00	37630.54

## **APPENDIX-XXI**

## **Summary (Plan) 2012-2013**

										,	\ III Lakiis)
		Enhancing Aggregate Access	Equity	Quality and Excellence	Research Projects	Relevance & Value Based Education	ICT Integration	Governance & efficiency improvement	New Schemes	Committed Liability of Xth Plan	Total (Sec. 1 to 9)
		Sector-1	Sector-2	Sector-3	Sector-4	Sector-5	Sector-6	Sector-7	Sector-8	Sector-9	
UNIVERSITIES											
Central Univerisities	НО	205966.87	646.69	14333.73	2843.81	360.27	165.23	0.00	0.00	0.00	224316.59
Central Universities	RO										
Deemed to be Universities	НО	7817.14	749.82	1814.85	1112.47	183.17	61.32	211.29	0.00	0.00	11950.06
Deellied to be offiversities	RO										
State Universities	НО	73460.93	673.69	27501.26	10874.36	679.93	655.83	61.21	0.00	0.00	113907.20
State Universities	RO										
Inter Unversities		4736.48	0.00	5701.55	0.00	0.00	11372.21	10.00	0.00	0.00	21820.24
Non-Universities Institutions		1252.74	0.00	6614.80	373.38	5.13	33.02	0.00	0.00	0.00	8279.08
Online Payment for Scholarships		0.00	0.00	1080.98	0.00	0.00	0.00	0.00	0.00	0.00	1080.98
Total	НО	293234.16	2070.21	57047.17	15204.02	1228.50	12287.60	282.50	0.00	0.00	381354.16
lutai	RO	0.00	0.00	0.00	0.00	0.00	0.00	0.00	0.00	0.00	0.00
Total Universities		293234.16	2070.21	57047.17	15204.02	1228.50	12287.60	282.50	0.00	0.00	381354.16
COLLEGES											
Central Univerisities	НО	2673.68	14.17	474.52	717.84	43.08	0.00	0.00	0.00	0.00	3923.29
Central Universities	RO										
Deemed to be Universities	НО	0.00	0.00	0.00	76.82	0.00	0.00	0.00	0.00	0.00	76.82
Decined to be oniversities	RO										
State Universities	НО	16802.41	1447.02	7045.66	6945.73	1332.13	0.00	0.00	0.00	0.00	33572.95
otate universities	RO										
Non-Universities Institutions		2.74	0.00	11.45	43.29	0.00	0.00	0.00	0.00	0.00	57.48
Total Colleges		19478.84	1461.19	7531.63	7783.68	1375.21	0.00	0.00	0.00	0.00	37630.54
Total Univ. & Colleges		312712.99	3531.40	64578.80	22987.70	2603.70	12287.60	282.50	0.00	0.00	418984.70
Estt.				414.19				202.44			616.63
Regional Centers		80368.27	10591.09	15932.75	4246.51	0.00	0.00	0.00	0.00	0.00	111138.63
Grand Total		393081.27	14122.49	80925.74	27234.21	2603.70	12287.60	484.94	0.00	0.00	530739.96